\$60,000,000 Accelerated Return Notes Linked to the Nasdaq-100<sup>®</sup> Index due August 15, 2008 Term Sheet No. 2813

#### Filed Pursuant to Rule 424(b)(3) Registration No. 333-132911

Pricing Date Settlement Date Maturity Date CUSIP No. August 1, 2007 August 8, 2007 August 15, 2008 59022W323

## Merrill Lynch & Co., Inc.

# Accelerated Return Notes\*\*

- □ 3-to-1 upside exposure, subject to a cap of 16.86%
- A maturity of approximately 12 months
- I 1-to-1 downside exposure, with no downside limit
- No listing on any securities exchange

The Notes will have the terms specified in this preliminary term sheet as supplemented by the documents indicated herein under "Additional Note Terms" (together the "Note Prospectus"). Investing in the Notes involves a number of risks. See "Risk Factors" beginning on page TS-5 of this term sheet and on page PS-4 of product supplement ARN-1.

Neither the Securities and Exchange Commission nor any state securities commission has approved or disapproved of these securities or determined if this Note Prospectus is truthful or complete. Any representation to the contrary is a criminal offense.

	Per Unit	Total
Public offering price (1)	\$10.00	\$60,000,000
Underwriting discount (1)	\$.175	\$1,050,000
Proceeds, before expenses, to Merrill Lynch & Co., Inc.	\$9.825	\$58,950,000

(1) The public offering price and underwriting discount for any purchase of between 100,000 to 299,999 units will be \$9.95 per unit and \$.125 per unit, respectively, and for any purchase of 300,000 units or more will be \$9.90 per unit and \$.075 per unit, respectively. The foregoing pricing description will apply to any single transaction by an individual investor.

"Accelerated Return NotesSM" is a service mark of Merrill Lynch & Co., Inc.

Thee Nasdaq-100®, Nasdaq-100 Index® and Nasdaq® are trade or service marks of The Nasdaq Stock Market, Inc. and are licensed for use by Merrill Lynch & Co., Inc.

### Merrill Lynch & Co.

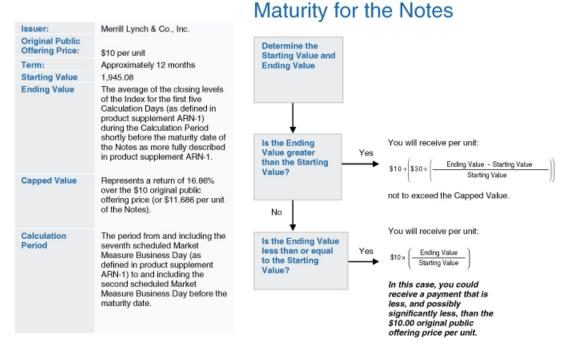
August 1, 2007

**Determining Payment at** 

## Summary

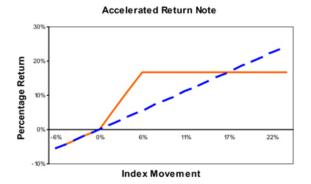
The Accelerated Return Notes<sup>™</sup> Linked to the Nasdaq-100<sup>®</sup> Index due August 15, 2008 (the "Notes") are senior, unsecured debt securities of Merrill Lynch & Co., Inc. that provide a leveraged return for investors, subject to a cap, if the level of the Nasdaq-100 Index (the "Index") increases moderately from the Starting Value of the Index on the Pricing Date to the Ending Value of the Index determined on valuation dates shortly prior to the maturity date of the Notes. Investors must be willing to forego interest payments on the Notes and willing to accept a repayment that is capped and that may be less, and potentially significantly less, than the original public offering price of the Notes.

# Terms of the Notes



Linked to the Nasdaq-100 Index Due August 15, 2008

## Hypothetical Payout Profile



This table reflects the hypothetical returns on the Notes, including the Capped Value of 16.86%. The red line reflects the hypothetical returns on the Notes, while the blue line reflects the return of an investment in the Index.

This table has been prepared for purposes of illustration only. Your actual return will depend on the actual Ending Value and the term of your investment.

## Hypothetical Payments at Maturity

#### Examples

Set forth below are three examples of payment at maturity calculations, including a Starting Value of 1,945.08, the level of the Index on August 1, 2007 (the "Pricing Date"), and a Capped Value of \$11.686.

**Example 1**—The hypothetical Ending Value is 80% of the Starting Value:

Starting Value: 1,945.08 Hypothetical Ending Value: 1,556.06

$$1.945.08 = 1.945.08 = 8.00$$

Payment at maturity (per unit) = \$8.00

Example 2—The hypothetical Ending Value is 103% of the Starting Value:

Starting Value: 1,945.08 Hypothetical Ending Value: 2,003.43

$$10 + \left( 30 \times \left( \frac{2,003.43 - 1,945.08}{1,945.08} \right) \right) = 10.90$$

Payment at maturity (per unit) = \$10.90

Example 3—The hypothetical Ending Value is 120% of the Starting Value:

Starting Value: 1,945.08 Hypothetical Ending Value: 2,334.10

$$10 + \left( 30 \times \left( \frac{2,334.10 - 1,945.08}{1,945.08} \right) \right) = 16.00$$

Payment at maturity (per unit) = \$11.686 (Payment at maturity cannot be greater than the Capped Value) Accelerated Return Notes

TS-3

The following table illustrates, for a Starting Value of 1,945.08 (the closing value of the Index on the Pricing Date) and a range of hypothetical Ending Values of the Index:

- П the percentage change from the Starting Value to the hypothetical Ending Value;
- П the total amount payable on the maturity date per unit;
- П the total rate of return to holders of the Notes;
- Π the pretax annualized rate of return to holders of the Notes; and

П the pretax annualized rate of return of an investment in the stocks included in the Index, which includes an assumed aggregate dividend yield of 0.469% per annum, as more fully described below.

The table below includes a Capped Value of \$11.686.

Hypothetical Ending Value	Percentage change from the Starting Value to the hypothetical Ending Value	Total amount payable on the maturity date per unit	Total rate of return on the Notes	Pretax annualized rate of return on the Notes (1)	Pretax annualized rate of return of the stocks included in the Index (1)(2)
972.54	-50.00%	5.000	-50.00%	-57.64%	-57.10%
1,167.05	-40.00%	6.000	-40.00%	-44.32%	-43.81%
1,361.56	-30.00%	7.000	-30.00%	-32.10%	-31.60%
1,556.06	-20.00%	8.000	-20.00%	-20.73%	-20.25%
1,750.57	-10.00%	9.000	-10.00%	-10.07%	-9.60%
1,789.47	-8.00%	9.200	-8.00%	-8.01%	-7.54%
1,828.38	-6.00%	9.400	-6.00%	-5.98%	-5.50%
1,867.28	-4.00%	9.600	-4.00%	-3.96%	-3.49%
1,906.18	-2.00%	9.800	-2.00%	-1.97%	-1.50%
1,945.08 (3)	0.00%	10.000	0.00%	0.00%	0.47%
1,983.98	2.00%	10.600	6.00%	5.80%	2.42%
2,022.88	4.00%	11.200	12.00%	11.43%	4.35%
2,061.78	6.00%	11.686(4)	16.86%	15.88%	6.27%
2,100.69	8.00%	11.686	16.86%	15.88%	8.16%
2,139.59	10.00%	11.686	16.86%	15.88%	10.04%
2,334.10	20.00%	11.686	16.86%	15.88%	19.17%
2,528.60	30.00%	11.686	16.86%	15.88%	27.92%

The annualized rates of return specified in this column are calculated on a semiannual bond equivalent basis and assume an investment term from August 8, 2007 to August 15, 2008, a term equal to that (1) of the Notes.

- (2) This rate of return assumes:
  - a percentage change in the aggregate price of the stocks included in the Index that equals the percentage change in the Index from the Starting Value to the relevant hypothetical Ending Value; (a)
  - a constant dividend yield of 0.469% per annum, paid quarterly from the date of initial delivery of the Notes, applied to the level of the Index at the end of each quarter assuming this value increases (b) or decreases linearly from the Starting Value to the applicable hypothetical Ending Value; and
  - (c) no transaction fees or expenses.
- (3) This is the Starting Value.
- The total amount payable on the maturity date per unit of the Notes cannot exceed \$11.686. (4)

The above figures are for purposes of illustration only. The actual amount received by you and the resulting total and pretax annualized rates of return will depend on the actual Ending Value and term of your investment. Accelerated Return Notes

#### Accelerated Return Notes<sup>™</sup>

## **Risk Factors**

An investment in the Notes involves significant risks. The following is a list of certain of the risks involved in investing in the Notes. You should carefully review the more detailed explanation of risks relating to the Notes in the "Risk Factors" sections included in the product supplement and MTN prospectus supplement identified below under "Additional Note Terms". We also urge you to consult your investment, legal, tax, accounting and other advisers before you invest in the Notes.

- Your investment may result in a loss.
- Your yield may be lower than the yield on other debt securities of comparable maturity.
- I You must rely on your own evaluations regarding the merits of an investment linked to the Index.
- Your return is limited and may not reflect the return on a direct investment in the stocks included in the Index.
- A trading market for the Notes is not expected to develop and, if trading does develop, the market price you may receive for your Notes on a date prior to the stated maturity date will be affected by this and other important factors including our costs of developing, hedging and distributing the Notes.
- I The publisher of the Index may adjust the Index in a way that affects its level, and such publisher has no obligation to consider your interests.
- I Many factors affect the trading value of the Notes; these factors interrelate in complex ways and the effect of any one factor may offset or magnify the effect of another factor.
- Purchases and sales by us and our affiliates may affect your return.
- Potential conflicts of interest could arise.
- Tax consequences are uncertain.

## **Investor Considerations**

You may wish to consider an investment in the Notes if:

- You anticipate that the Index will appreciate moderately from the Starting Value to the Ending Value.
- You accept that your investment may result in a loss, which could be significant, if the level of the Index decreases from the Starting Value to the Ending Value.
- You accept that the return on the Notes will not exceed the Capped Value.
- You are willing to forego interest payments on the Notes, such as fixed or floating rate interest paid on traditional interest bearing debt securities.
- You want exposure to the Index with no expectation of dividends or other benefits of owning the underlying securities.
- You are willing to accept that a trading market for the Notes is not expected to develop.

#### The Notes may not be appropriate investments for you if:

- You anticipate that the Index will depreciate from the Starting Value to the Ending Value or that the Index will not appreciate sufficiently over the term of the Notes to provide you with your desired return.
- I You are seeking principal protection or preservation of capital.
- You seek a return on your investment that will not be capped at 16.86%.
- You seek interest payments or other current income on your investment.
- You want to receive dividends paid on the stocks included in the Index.
- You want assurances that there will be a liquid market if and when you want to sell the Notes prior to maturity.

### **Other Provisions**

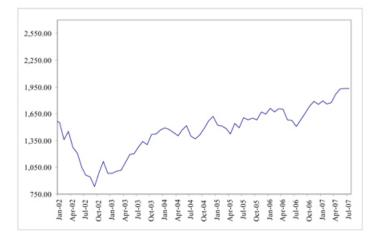
We may deliver the Notes against payment therefor in New York, New York on a date that is greater than three business days following the Pricing Date. Under Rule 15c6-1 of the Securities Exchange Act of 1934, trades in the secondary market generally are required to settle in three business days, unless the parties to any such trade expressly agree otherwise. Accordingly, if the initial settlement on the Notes occurs more than three business days prior to the original issue date will be required to specify alternative settlement arrangements to prevent a failed settlement. Accelerated Return Notes

## The Index

#### The Nasdaq-100<sup>®</sup> Index

The Index is a modified market capitalization-weighted index of 100 of the largest stocks of non-financial companies listed on The Nasdaq Global Market tier of The Nasdaq Stock Market (the "Underlying Stocks"). The Index is currently calculated and published by The Nasdaq Stock Market, Inc. ("Nasdaq"). As of August 1, 2007 the major industry groups covered in the Index (listed according to their respective capitalization in the Index) were as follows: technology (55.39%); consumer services (17.62%); health care (11.99%); industrials (6.68%); consumer goods (2.44%); telecommunications (2.30%); basic materials (0.35%) and oil & gas (0.22%). The identity and capitalization weightings of the five largest companies represented in the Index as of August 1, 2007, were as follows: Apple Computer, Inc. (9.94%); Microsoft Corporation (5.87%), QUALCOMM Incorporated (5.10%); Google Inc. (4.35%); and Cisco Systems, Inc. (3.95%). For more information on the Index, please see the section entitled "The Nasdaq-100 Index" in the index supplement I-1.

The following graph sets forth the historical performance of the Index in the period from January 2002 through July 2007. This historical data on the Index is not necessarily indicative of the future performance of the Index or what the value of the Notes may be. Any historical upward or downward trend in the level of the Index during any period set forth below is not an indication that the Index is more or less likely to increase or decrease at any time over the term of the Notes. On August 1, 2007, the closing level of the Index was 1,945.08.



The information on the Index provided in this document should be read together with the discussion under the heading "The Nasdaq-100 Index" beginning on page IS-12 of the index supplement I-1.

## Certain U.S. Federal Income Taxation Considerations

Set forth below is a summary of certain U.S. federal income tax considerations relating to an investment in the Notes. The following summary is not complete and is qualified in its entirety by the discussion under the section entitled "United States Federal Income Taxation" in the accompanying product supplement ARN-1 and MTN prospectus supplement, which you should carefully review prior to investing in the Notes.

General. There are no statutory provisions, regulations, published rulings or judicial decisions addressing or involving the characterization and treatment, for United States federal income tax purposes, of the Notes or securities with terms substantially the same as the Notes. Accordingly, the proper United States federal income tax characterization and treatment of the Notes is uncertain. Pursuant to the terms of the Notes, ML&Co. and every holder of a Note agree (in the absence of an administrative determination, judicial ruling or other authoritative guidance to the contrary) to characterize and treat a Note for all tax purposes as a pre-paid cash-settled forward contract linked to the level of the Index. Due to the absence of authorities that directly address instruments that are similar to the Notes, significant aspects of the United States federal income tax consequences of an investment in the Notes are not certain, and no assurance can be given that the Internal Revenue Service (the "IRS") or the courts will agree with the characterization and tax treatment described above. Accordingly, prospective purchasers are urged to consult their own tax advisors regarding the United States federal income tax consequences of an investment in the Notes (including alternative characterizations and tax treatments of the Notes) and with respect to any tax consequences arising under the laws of any state, local or foreign taxing jurisdiction.

Payment on the Maturity Date. Assuming that the Notes are properly characterized and treated as pre-paid cash-settled forward contracts linked to the level of the Index, upon the receipt of cash on the maturity date of the Notes, a U.S. Holder (as defined in the accompanying product supplement ARN-1) will recognize gain or loss. The amount of such gain or loss will be the extent to which the amount of the cash received differs from the U.S. Holder's tax basis in the Note. A U.S. Holder's tax basis in a Note generally will equal the amount paid by the U.S. Holder to purchase the Note. It is uncertain whether any such gain or loss would be treated as ordinary income or loss or capital gain or loss. Absent a future clarification in current law (by an administrative determination, judicial ruling or otherwise), where required, ML&Co. Intends to report any such gain or loss is the IRS in a manner consistent with the treatment of such gain or loss. If such gain or loss is treated as capital gain or loss, then any such gain or loss will be long-term capital gain or loss if the U.S. Holder has held the Note for more than one year as of the Maturity Date.

Sale or Exchange of the Notes. Assuming that the Notes are properly characterized and treated as pre-paid cash-settled forward contracts linked to the level of the Index, upon a sale or exchange of a Note prior to the maturity date of the Notes, a U.S. Holder will generally recognize capital gain or loss in an amount equal to the difference between the amount realized on such sale or exchange and such U.S. Holder's tax basis in the Note so sold or exchanged. Any such capital gain or loss will be long-term capital gain or loss if the U.S. Holder has held the Note for more than one year as of the date of such sale or exchange.

Prospective purchasers of the Notes should consult their own tax advisors concerning the tax consequences, in light of their particular circumstances, under the laws of the United States and any other taxing jurisdiction, of the purchase, ownership and disposition of the Notes. See the discussion under the section entitled "United States Federal Income Taxation" in the accompanying product supplement ARN-1.

## Experts

The consolidated financial statements, the related financial statement schedule, and management's report on the effectiveness of internal control over financial reporting incorporated in this term sheet by reference from Merrill Lynch & Co., Inc.'s Annual Report on Form 10-K for the year ended December 29, 2006 have been audited by Deloitte & Touche LLP, an independent registered public accounting firm, as stated in their reports, which are incorporated herein by reference (which reports (1) express an unqualified opinion on the consolidated financial statements and the related financial statement schedule and include an explanatory paragraph regarding the change in accounting method in 2006 for share-based payments to conform to Statement of Financial Accounting Standard No. 123 (revised 2004), *Share-Based Payment*, (2) express an unqualified opinion on the effectiveness of internal control over financial reporting), and have been so incorporated in reliance upon the reports of such firm given upon their authority as experts in accounting and auditing.

With respect to the unaudited condensed consolidated interim financial information for the three-month periods ended March 30, 2007 and March 31, 2006, and the three-month and six-month periods ended June 29, 2007 and June 30, 2006 which are incorporated herein by reference. Deloitte & Touche LLP, an independent registered public accounting firm, have applied limited procedures in accordance with the standards of the Public Company Accounting Oversight Board (United States) for a review of such information. However, as stated in their reports included in ML&Co.'s Quarterly Reports on Form 10-Q for the quarters ended March 30, 2007 and June 29, 2007 (which reports include an explanatory paragraph regarding the adoption of Statement of Financial Accounting Standards No. 157, "*Fair Value Measurement*", Statement of Financial Accounting Standards No. 159, "*The Fair Value Option for Financial Assets and Financial Liabilities—Including an amendment of FASB Statement No. 115*," and FASB Interpretation No. 48, "*Accounting for Uncertainty in Income Taxes, an Interpretation of FASB Statement No. 109.*") and incorporated by reference herein, they did not audit and they do not express an opinion on that interim financial information. Accordingly, the degree of reliance on their reports on such information should be restricted in light of the limited nature of the review procedures applied. Deloitte & Touche LLP are not subject to the liability provisions of Section 11 of the Securities Act of 1933 for their reports on the unaudited condensed consolidated interim financial information because those reports are not "reports" or a 11 of the review for certified by an accountant within the meaning of Sections 7 and 11 of the Act.

Linked to the Nasdaq-100 Index Due August 15, 2008

## **Additional Note Terms**

You should read this preliminary term sheet, together with the documents listed below (collectively, the "Note Prospectus"), which together contain the terms of the Notes and supersede all prior or contemporaneous oral statements as well as any other written materials. You should carefully consider, among other things, the matters set forth under "Risk Factors" in the sections indicated on the cover of this term sheet. The Notes involve risks not associated with conventional debt securities. We urge you to consult your investment, legal, tax, accounting and other advisers before you invest in the Notes.

You may access the following documents on the SEC Website at www.sec.gov as follows (or if such address has changed, by reviewing our filings for the relevant date on the SEC Website):

- Product supplement ARN-1 dated June 6, 2007:

   <u>http://www.sec.gov/Archives/edgar/data/65100/000119312507130792/d424b2.htm</u>
- Index supplement I-1 dated June 6, 2007: http://www.sec.gov/Archives/edgar/data/65100/000119312507130785/d424b2.htm
- MTN prospectus supplement, dated March 31, 2006:

   http://www.sec.gov/Archives/edgar/data/65100/000119312506070946/d424b5.htm
- General prospectus supplement dated March 31, 2006:

   http://www.sec.gov/Archives/edgar/data/65100/000119312506070973/d424b5.htm
- Prospectus dated March 31, 2006: <u>http://www.sec.gov/Archives/edgar/data/65100/000119312506070817/ds3asr.htm</u>

Our Central Index Key, or CIK, on the SEC Website is 65100. References in this term sheet to "ML&Co.", "we", "us" and "our" are to Merrill Lynch & Co., Inc., and references to "MLPF&S" are to Merrill Lynch, Pierce, Fenner & Smith Incorporated.

ML&Co. has filed a registration statement (including a prospectus) with the Securities and Exchange Commission (the "SEC") for the offering to which this term preliminary sheet relates. Before you invest, you should read the prospectus in that registration statement, and the other documents relating to this offering that ML&Co. has filed with the SEC for more complete information about ML&Co. and this offering. You may get these documents without cost by visiting EDGAR on the SEC Website at <u>www.sec.gov</u>. Alternatively, ML&Co., any agent or any dealer participating in this offering, will arrange to send you the Note Prospectus if you so request by calling toll-free 1-866-500-5408.