CALCULATION OF REGISTRATION FEE

Title of Each Class of Securities to be Registered	Amount to be Registered	Proposed Maximum Offering Price Per Unit	Proposed Maximum Aggregate Offering Price	Amount of Registration Fee(1)
Currency-Linked Step Up Notes Linked to an Emerging Market Currency Basket, due November 1, 2011	4,285,000	\$10.00	\$42,850,000	\$2,391.03

(1) Calculated in accordance with Rule 457(r) of the Securities Act of 1933.

4,285,000 Units Currency-Linked Step Up Notes Linked to an Emerging Market Currency Basket, due November 1, 2011 \$10 principal amount per unit

Pricing Date Settlement Date Maturity Date CUSIP No.

October 29, 2009 November 5, 2009 November 1, 2011 06052E376

STRUCTURED INVESTMENTS

Currency-Linked Step Up Notes

- Linked to an Emerging Market Currency Basket, which represents a long position in the Indian rupee, the Indonesian rupiah, and the Russian ruble, each relative to the U.S. dollar Step Up Payment of \$1.125 at maturity if the value of an Emerging Market Currency Basket is unchanged or increases, but does not increase above the Step Up Value 100% participation in any increase in the value of an Emerging Market Currency Basket if it increases above the Step Up Value A maturity of approximately 2 years

- payment of principal at maturity is subject to the credit risk of Bank of America Corporation
- on any se



The notes are being offered by Bank of America Corporation ("BAC"). The notes will have the terms specified in this term sheet as supplemented by the documents indicated below under "Additional Terms" (together, the "Note Prospectus"). Investing in the notes involves a number of risks. There are important differences between the notes and a conventional debt security, including different investment risks. See "Risk Factors" on page TS-5 of this term sheet and beginning on page S-9 of product supplement STEP UP-2. The notes:

Are Not FDIC Insured	Are Not Bank Guaranteed	May Lose Value

In connection with this offering, each of Merrill Lynch, Pierce, Fenner & Smith Incorporated ("MLPF&S") and its broker-dealer affiliate First Republic Securities Company, LLC ("First Republic") is acting in its capacity as principal for your account.

None of the Securities and Exchange Commission (the "SEC"), any state securities commission, or any other regulatory body has approved or disapproved of these securities or determined if this Note Prospectus is truthful or complete. Any representation to the contrary is a criminal offense.

	Per Unit	Total
Public offering price (1)	\$ 10.000	\$ 42,850,000
Selling discount (1)	\$ 0.175	\$ 749,875
Proceeds, before expenses, to Bank of America Corporation	\$ 9.825	\$ 42,100,125

(1) The public offering price and selling discount for any purchase of 500,000 units or more in a single transaction by an individual investor will be \$9.95 per unit and \$0.125 per unit, respectively.

October 29, 2009





Summary

The Currency-Linked Step Up Notes Linked to an Emerging Market Currency Basket, due November 1, 2011 (the "notes") are our senior unsecured debt securities and are not guaranteed or insured by the Federal Deposit Insurance Corporation or secured by collateral. The notes will rank equally with all of our other unsecured and unsubordinated debt, and any payments due on the notes, including any repayment of principal, will be subject to the credit risk of BAC.

The Exchange Rate Measure to which the notes are linked is an "Emerging Market Currency Basket" which tracks the value of an approximately equally weighted investment in the Indian rupee, the Indonesian rupiah, and the Russian ruble (each an "underlying currency"), based on the exchange rate for each underlying currency relative to the U.S. dollar. The notes provide investors with a Step Up Payment if the value of the Emerging Market Currency Basket is unchanged or increases from the Starting Value to the Ending Value, determined on a calculation day shortly before the maturity date, but does not increase above the Step Up Value. If the value of the Emerging Market Currency Basket currency Basket increases from the Starting Value to an 1-for-1 basis in the increase above the Starting Value. Investors should be of the view that the value of the Emerging Market Currency Basket will increase (that is, the underlying currencies will strengthen relative to the U.S. dollar) over the term of the notes. Investors must be willing to forgo interest payments on the notes and be willing to accept a repayment at maturity that is up to 5% less than the Original Offering Price.

Capitalized terms used but not defined in this term sheet have the meanings set forth in product supplement STEP UP-2. Unless otherwise indicated or unless the context requires otherwise, all references in this document to "we," "us," "our," or similar references are to BAC.

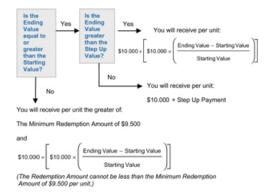
Terms of the Notes

Issuer: Original Offering Price:	Bank of America Corporation ("BAC") \$10.000 per unit
Term:	Approximately 2 years
Exchange Rate Measure:	An Emerging Market Currency Basket which tracks the value of an approximately equally weighted investment in the Indian rupee, the Indonesian rupiah, and the Russian ruble, based on the exchange rate for each underlying currency relative to the U.S. dollar.
Initial Exchange Rate:	47.5200 for the Indian rupee, 9,701.0000 for the Indonesian rupiah, and 29.2467 for the Russian ruble
Starting Value:	100.00
Ending Value:	The value of the Emerging Market Currency Basket on the calculation day, calculated based upon the exchange rate of each underlying currency on that day, as described below under "The Emerging Market Currency Basket." If it is determined that the scheduled calculation day is not a business day, the Ending Value will be determined as more fully described in product supplement STEP UP-2.
Calculation Day:	October 25, 2011
Step Up Payment:	\$1.125 per unit at maturity (representing a return of 11.25% over the Original Offering Price).
Step Up Value:	111.25 (representing 111.25% of the Starting Value)
Minimum Redemption Amount:	\$9.500 per unit
Calculation Agent:	Merrill Lynch Capital Services, Inc., a subsidiary of BAC

Currency-Linked Step Up Notes

Determining the Redemption Amount for the Notes

On the maturity date, you will receive a cash payment per unit of the notes (the "Redemption Amount") calculated as follows:





Hypothetical Payout Profile



This graph reflects the **hypothetical** returns on the notes at maturity, based on the Step Up Payment of \$1.125, the Step Up Value of 111.25, and the Minimum Redemption Amount of \$9.500.

This graph has been prepared for purposes of illustration only. Your actual return will depend on the actual Ending Value and the term of your investment.

Hypothetical Redemption Amounts

Examples

Set forth below are four examples of Redemption Amount calculations (rounded to three decimal places) payable at maturity, based upon the Minimum Redemption Amount of \$9.500 (per unit), the Starting Value of 100.00, the Step Up Payment of \$1.125, and the Step Up Value of 111.25:

Example 1—The hypothetical Ending Value is equal to 50.00:

Redemption Amount (per unit) = \$9.500 (The Redemption Amount cannot be less than the Minimum Redemption Amount.)

Example 2—The hypothetical Ending Value is equal to 98.00:

Redemption Amount (per unit) = $10.000 + \left[10.000 \times \left(\frac{98.00 - 100.00}{100.00} \right) \right] = 9.800$

Example 3—The hypothetical Ending Value is equal to 102.00:

Redemption Amount (per unit) = \$10.000 + \$1.125 = \$11.125

In this case, because the hypothetical Ending Value is greater than the Starting Value but less than or equal to the Step Up Value, the hypothetical Redemption Amount (per unit) will equal \$11.125, which is the sum of the Original Offering Price of \$10.000 and the Step Up Payment of \$1.125.

Example 4—The hypothetical Ending Value is equal to 130.00:

Redemption Amount (per unit) = $10.000 + \left[10.000 \times \left(\frac{130.00 - 100.00}{100.00} \right) \right] = 13.000$

In this case, because the hypothetical Ending Value is greater than the Step Up Value, the hypothetical Redemption Amount (per unit) will equal \$13.000.

STRUCTURED INVESTMENTS PRINCIPAL PROTECTION PRINCIPAL PROTECTION PRINCIPAL PROTECTION MARKET PARTICIPATION ENHANCED PARTICIPATION

The following table illustrates, for the Starting Value of 100 and a range of hypothetical Ending Values of the Emerging Market Currency Basket:

- the percentage change from the Starting Value to the hypothetical Ending Value;
- the hypothetical Redemption Amount per unit of the notes (rounded to three decimal places);
- the total rate of return to holders of the notes; and
- the pretax annualized rate of return to holders of the notes.

The table below is based on the Step Up Payment of \$1.125, the Step Up Value of 111.25, and the Minimum Redemption Amount of \$9.500 per unit.

Hypothetical Ending Value	Percentage Change from the Starting Value to the Ending Value	Hypothetical Redemption Amount per Unit	Total Rate of Return on the Notes	Pretax Annualized Rate of Return on the Notes (1)
50.00	-50.00%	\$9.500	-5.00%	-2.56%
60.00	-40.00%	\$9.500	-5.00%	-2.56%
70.00	-30.00%	\$9.500	-5.00%	-2.56%
80.00	-20.00%	\$9.500	-5.00%	-2.56%
90.00	-10.00%	\$9.500	-5.00%	-2.56%
95.00	-5.00%	\$9.500 (2)	-5.00%	-2.56%
97.00	-3.00%	\$9.700	-3.00%	-1.53%
99.00	-1.00%	\$9.900	-1.00%	-0.50%
100.00 (3)	0.00%	\$11.125 (4)	11.25%	5.43%
101.00	1.00%	\$11.125	11.25%	5.43%
102.00	2.00%	\$11.125	11.25%	5.43%
103.00	3.00%	\$11.125	11.25%	5.43%
105.00	5.00%	\$11.125	11.25%	5.43%
110.00	10.00%	\$11.125	11.25%	5.43%
111.25 (5)	11.25%	\$11.125	11.25%	5.43%
115.00	15.00%	\$11.500	15.00%	7.15%
120.00	20.00%	\$12.000	20.00%	9.38%
130.00	30.00%	\$13.000	30.00%	13.64%
140.00	40.00%	\$14.000	40.00%	17.65%
150.00	50.00%	\$15.000	50.00%	21.46%

(1) The annualized rates of return specified in this column are calculated on a semi-annual bond equivalent basis and assume an investment term from November 5, 2009 to November 1, 2011, the term of the notes.

(2) The Redemption Amount will not be less than the Minimum Redemption Amount of \$9.500 per unit of the notes.


(3) This is the Starting Value.

(4) This amount represents the sum of the Original Offering Price and the Step Up Payment.

(5) This is the Step Up Value.

The above figures are for purposes of illustration only. The actual Redemption Amount and the resulting total and pretax annualized rates of return will depend on the actual Ending Value and the term of your investment.

Currency-Linked Step Up Notes





Risk Factors

There are important differences between the notes and a conventional debt security. An investment in the notes involves significant risks, including those listed below. You should carefully review the more detailed explanation of risks relating to the notes in the "Risk Factors" sections included in product supplement STEP UP-2 and the MTN prospectus supplement identified below under "Additional Terms." We also urge you to consult your investment, legal, tax, accounting, and other advisors before you invest in the notes.

- Your investment may result in a loss; there is no guaranteed return of principal.
- Your yield may be less than the yield on a conventional debt security of comparable maturity.
- You must rely on your own evaluation of the merits of an investment linked to the Emerging Market Currency Basket.
- In seeking to provide you with what we believe to be commercially reasonable terms for the notes while providing the selling agents with compensation for their services, we have considered the costs of developing, hedging, and distributing the notes.
- A trading market is not expected to develop for the notes
- Payments on the notes are subject to our credit risk, and changes in our credit ratings are expected to affect the value of the notes.
- The Redemption Amount will not be affected by all developments relating to the Emerging Market Currency Basket.
- Changes in the exchange rates in the Emerging Market Currency Basket may offset each other.
- If you attempt to sell the notes prior to maturity, their market value, if any, will be affected by various factors that interrelate in complex ways, and their market value may be less than their Original Offering Price
- Purchases and sales by us and our affiliates of the underlying currencies may affect your return.
- Our trading and hedging activities may create conflicts of interest with you.
- Our hedging activities may affect your return at maturity and the market value of the notes.
- There may be potential conflicts of interest involving the calculation agent. We have the right to appoint and remove the calculation agent.
- The return on the notes depends on the exchange rates, which are affected by many complex factors outside of our control.
- The exchange rates could be affected by the actions of the governments of India, Indonesia, Russia, and the United States.
- Even though currencies trade around-the-clock, the notes will not trade around-the-clock, and the prevailing market prices for the notes may not reflect the current exchange rates.
- Suspensions or disruptions of market trading in the underlying currencies and the U.S. dollar may adversely affect the value of your notes.
- The notes are payable only in U.S. dollars and you will have no right to receive any payments in any underlying currency.
- The U.S. federal income tax consequences of the notes are uncertain and may be adverse to a holder of the notes. See "Summary Tax Consequences" and "Certain U.S. Federal Income Taxation Considerations" below and "U.S. Federal Income Tax Summary" in product supplement STEP UP-2.

Investor Considerations

You may wish to consider an investment in the notes if:

- You anticipate that the Ending Value will be greater than the Starting Value. In other words, you anticipate that the value of the Emerging Market Currency Basket will increase (that is, the underlying currencies will strengthen relative to the U.S. dollar) over the term of the notes.
- You accept that you may lose up to 5% of your original investment amount if the Ending Value is less than the Starting Value.
- You are willing to forgo interest payments on the notes, such as fixed or floating rate interest paid on traditional interest bearing debt securities
- You are willing to accept that a trading market is not expected to develop for the notes. You understand that secondary market prices for the notes, if any, will be affected by various factors, including our actual and perceived creditworthiness.
- You are willing to make an investment, the payments on which depend on our creditworthiness, as the issuer of the notes.

The notes may not be an appropriate investment for you if:

- You anticipate that the Ending Value will be less than the Starting Value. In other words, you anticipate that the value of the Emerging Market Currency Basket will decrease (that is, the underlying currencies will weaken relative to the U.S. dollar) over the term of the notes.
- You seek 100% principal protection or preservation of capital.
- You seek interest payments or other current income on your investment.
- You seek assurances that there will be a liquid market if and when you want to sell the notes prior to maturity
- You are unwilling or are unable to assume the credit risk associated with us, as the issuer of the notes.



Other Provisions

We will deliver the notes against payment therefor in New York, New York on a date that is greater than three business days following the pricing date. Under Rule 15c6-1 of the Securities Exchange Act of 1934, trades in the secondary market generally are required to settle in three business days, unless the parties to any such trade expressly agree otherwise. Accordingly, purchasers who wish to trade the notes more than three business days prior to the original issue date will be required to specify alternative settlement arrangements to prevent a failed settlement.

If you place an order to purchase the notes, you are consenting to each of MLPF&S and its broker-dealer affiliate First Republic acting as a principal in effecting the transaction for your account.

Supplement to the Plan of Distribution

MLPF&S and First Republic, each a broker-dealer subsidiary of BAC, are members of the Financial Industry Regulatory Authority, Inc. (formerly the National Association of Securities Dealers, Inc. (the "NASD")) and will participate as selling agents in the distribution of the notes. Accordingly, offerings of the notes will conform to the requirements of NASD Rule 2720. Under our distribution agreement with the selling agents, MLPF&S will purchase the notes from us on the issue date as principal at the purchase price indicated on the cover of this term sheet, less the indicated selling discount. In the original offering of the notes, the notes will be sold in minimum investment amounts of 100 units.

MLPF&S and First Republic may use this Note Prospectus for offers and sales in secondary market transactions and market-making transactions in the notes but are not obligated to engage in such secondary market transactions and/or market-making transactions. MLPF&S and First Republic may act as principal or agent in these transactions, and any such sales will be made at prices related to prevailing market prices at the time of the sale.



STRUCTURED INVESTMENTS PRINCIPAL PROTECTION ENHANCED INCOME MARKET PARTICIPATION ENHANCED PARTICIPATION

The Emerging Market Currency Basket

The notes are designed to allow investors to participate in the movements of the Emerging Market Currency Basket over the term of the notes. The Emerging Market Currency Basket is designed to track the value of an approximately equally weighted investment in the Indian rupee, the Indonesian rupiah, and the Russian ruble, based on the exchange rate of each underlying currency relative to the U.S. dollar. The notes provide upside participation at maturity if the value of the Emerging Market Currency Basket increases (that is, the underlying currencies strengthen relative to the U.S. dollar) over the term of the notes.

The exchange rate for each underlying currency is expressed as the number of units of the applicable underlying currency for which one U.S. dollar can be exchanged. Accordingly, an increase in the level of the applicable exchange rate means that the relevant underlying currency has weakened against the U.S. dollar and a decrease in the level of the applicable exchange rate means that the relevant underlying currency has strengthened against the U.S. dollar and a decrease in the level of the applicable exchange rate means that the relevant underlying currency has strengthened against the U.S. dollar increase over the term of the notes (i.e., the underlying currency has the value of the Emerging Market Currency Basket will increase over the term of the notes (i.e., the underlying date, to the Final Exchange Rate, determined on a calculation day shortly before the maturity date).

For each underlying currency, the exchange rate will be determined as follows:

- Indian rupee: the number of Indian rupees for which one U.S. dollar can be exchanged as reported by Reuters on page RBIB, or any substitute page thereto, under USD, at approximately 12:30 p.m. in Mumbai, India.
- Indonesian rupiah: the number of Indonesian rupiahs for which one U.S. dollar can be exchanged as reported by Reuters on page ABSIRFIX01, or any substitute page thereto, under USD, at approximately 11:00 a.m. in Singapore.
- Russian ruble: the number of Russian rubles for which one U.S. dollar can be exchanged as reported by Reuters on page RUBMCMEEMTA=, or any substitute page thereto, at approximately 10:00 a.m. in London, England.

If an exchange rate is not so quoted on the applicable page indicated above, then the exchange rate will be calculated on the basis of the arithmetic mean of the applicable spot quotations received by the calculation agent at approximately 10:00 a.m., New York City time, on the calculation day (the "relevant date") by three leading banks engaged in the interbank market (selected in the sole discretion of the calculation agent and which may be one of our affiliates) (the "Reference Banks"). If fewer than three Reference Banks provide spot quotations, then the exchange rate will be calculated on the basis of the arithmetic mean of the applicable spot quotations received by the calculation agent at approximately 10:00 a.m., New York City time, on the relevant date, from two leading commercial banks in New York (selected in the sole discretion will determine which quotation is available and reasonable to be used. If no spot quotation, is available, then the exchange rate will be the rate the calculation agent, in its sole discretion, determines to be fair and reasonable under the circumstances at approximately 10:00 a.m., New York City time, on the relevant date.

The Starting Value was set to 100 on the pricing date.

The Ending Value will equal the value of the Emerging Market Currency Basket on the calculation day.

The value of the Emerging Market Currency Basket on the calculation day will equal: 100 + 100 x (the sum of the Weighted Return for each exchange rate), rounded to two decimal places.

The Weighted Return for each exchange rate will be determined by the calculation agent as follows:

ł	Indian rupee:	Exchange Rate Weighting	×	(Initial Exchange Rate - Final Exchange Rate Final Exchange Rate)
÷	Indonesian rupiah:	Exchange Rate Weighting	×	(Initial Exchange Rate - Final Exchange Rate Final Exchange Rate)
÷	Russian ruble:	Exchange Rate Weighting	×	(Initial Exchange Rate - Final Exchange Rate Final Exchange Rate)

The formulas above will result in the Weighted Return for an exchange rate being positive when the underlying currency strengthens relative to the U.S. dollar and being negative when that underlying currency weakens relative to the U.S. dollar. Assuming the exchange rates for the other underlying currencies remain the same, any strengthening of an underlying currency relative to the U.S. dollar will result in an increase in the Ending Value while any weakening of an underlying currency relative to the U.S. dollar will result in a decrease in the Ending Value.

The strengthening of an underlying currency relative to the U.S. dollar will result in a decrease in the applicable exchange rate, while the weakening of an underlying currency relative to the U.S. dollar will result in an increase in the applicable exchange rate.

The "Exchange Rate Weighting" with respect to each exchange rate is 33.33% for the Indian rupee and the Indonesian rupiah, and 33.34% for the Russian ruble, reflecting an approximately equal weighting for each underlying currency in the Emerging Market Currency Basket.

The "Initial Exchange Rate" for each exchange rate was determined on the pricing date as follows: 47.5200 for the Indian rupee, 9,701.0000 for the Indonesian rupiah, and 29.2467 for the Russian ruble.

The "Final Exchange Rate" for each exchange rate will be determined on the calculation day.

IIR	uctured investments	
	PRINCIPAL PROTECTION ENHANCED INCOME MARKET PARTICIPATION	
	ENHANCED PARTICIPATION	


Hypothetical Calculations of the Weighted Returns and the Ending Value

Set forth below are two examples of hypothetical Weighted Return and hypothetical Ending Value calculations (rounded to two decimal places) based on the Initial Exchange Rates and assuming hypothetical Final Exchange Rates for each exchange rate as follows.

Example 1:

	Exchange	Initial	Hypothetical Final
Underlying Currency	Rate Weighting	Exchange Rate	Exchange Rate
Indian rupee	33.33%	47.5200	38.4912
Indonesian rupiah	33.33%	9,701.0000	19,402.0000
Russian ruble	33.34%	29.2467	43.8701

The hypothetical Weighted Return for each exchange rate is determined as follows:



The hypothetical Ending Value would be 80.04, determined as follows:

100 + 100 x (sum of the Weighted Return for each exchange rate), rounded to two decimal places


100 + 100 x (7.82 – 16.67 – 11.11)%

100 + 100 x (-19.96%) = 80.04

Example 2:

	Exchange	Initial	Hypothetical Final
Underlying Currency	Rate Weighting	Exchange Rate	Exchange Rate
Indian rupee	33.33%	47.5200	52.2720
Indonesian rupiah	33.33%	9,701.0000	5,336.0000
Russian ruble	33.34%	29.2467	24.9387

The hypothetical Weighted Return for each exchange rate is determined as follows:



The hypothetical Ending Value would be 129.99, determined as follows:

100 + 100 x (sum of the Weighted Return for each exchange rate), rounded to two decimal places

100 + 100 x (-3.03 + 27.26 + 5.76)%

100 + 100 x (29.99%) = 129.99

Currency-Linked Step Up Notes

al





Historical Data on the Exchange Rates:

The following tables set forth the high and low daily exchange rates for each underlying currency from the first quarter of January 2004 through the pricing date. These exchange rates were obtained from publicly available information on Bloomberg, L.P. These exchange rates should not be taken as an indication of the future performance of any of the underlying currencies or the Emerging Market Currency Basket, or as an indication of whether, or to what extent, the Ending Value will be greater than the Starting Value.

As described above, the exchange rate for each underlying currency is expressed as the number of units of the applicable underlying currency for which one U.S. dollar can be exchanged. As a result, the "High" values represent the weakest that currency was relative to the U.S. dollar for the given quarter, while the "Low" values represent the strongest that currency was relative to the U.S. dollar for the given quarter.

Indian rupee

The following table sets forth the highest and lowest daily exchange rates for the Indian rupee from the first quarter of January 2004 through the pricing date. The Initial Exchange Rate for the Indian rupee is 47.5200 Indian rupees per U.S. dollar.

	High	Low
2004 First Quarter Second Quarter Third Quarter Fourth Quarter	45.6400 46.2500 46.4713 45.9000	43.6000 43.5375 45.6650 43.4600
2005 First Quarter Second Quarter Third Quarter Fourth Quarter	43.9300 43.8300 44.1500 46.3100	43.4200 43.2900 43.1750 44.1275
2006 First Quarter Second Quarter Third Quarter Fourth Quarter	45.0925 46.3900 46.8750 45.8800	44.1175 44.6012 45.7700 44.2700
2007 First Quarter Second Quarter Third Quarter Fourth Quarter	44.6575 43.1450 41.3162 39.9000	43.0350 40.4900 39.7035 39.2775
2008 First Quarter Second Quarter Third Quarter Fourth Quarter	40.7300 43.0400 46.9550 50.2900	39.2650 39.7650 42.0637 46.6100
2009 First Quarter Second Quarter Third Quarter Fourth Quarter (through the pricing date)	51.9700 50.5200 49.0825 47.7550	48.2550 46.9475 47.5175 46.1100

Currency-Linked Step Up Notes

STR	UCTURED INVESTMENTS
	PRINCIPAL PROTECTION ENHANCED INCOME
1	MARKET PARTICIPATION
	ENHANCED PARTICIPATION

Indonesian rupiah

The following table sets forth the highest and lowest daily exchange rates for the Indonesian rupiah from the first quarter of January 2004 through the pricing date. The Initial Exchange Rate for the Indonesian rupiah is 9,701.0000 Indonesian rupiahs per U.S. dollar.

	High	Low
2004		
First Quarter	8,663.0000	8,317.0000
Second Quarter	9,440.0000	8,573.0000
Third Quarter	9,370.0000	8,800.0000
Fourth Quarter	9,320.0000	8,938.0000
2005		
First Quarter	9,515.0000	9,135.0000
Second Quarter	9,760.0000	9,430.0000
Third Quarter	10,775.0000	9,725.0000
Fourth Quarter	10,303.0000	9,685.0000
2006		
First Quarter	9,815.0000	9,045.0000
Second Quarter	9,495.0000	8,703.0000
Third Quarter	9,295.0000	9,045.0000
Fourth Quarter	9,228.0000	8,995.0000
2007		
First Quarter	9,255.0000	8,973.0000
Second Quarter	9,125.0000	8,675.0000
Third Quarter	9,480.0000	9,000.0000
Fourth Quarter	9,433.0000	9,053.0000
2008		
First Quarter	9,458.0000	9,060.0000
Second Quarter	9,355.0000	9,189.0000
Third Quarter	9,506.0000	9,073.0000
Fourth Quarter	12,650.0000	9,478.0000
2009		
First Quarter	12,100.0000	9,060.0000
Second Quarter	11,595.0000	9,930.0000
Third Quarter	10,293.0000	9,658.0000
Fourth Quarter (through the pricing date)	9,665.0000	9,340.0000



STF	RUCTURED INVESTMENTS	
	PRINCIPAL PROTECTION ENHANCED INCOME	
	MARKET PARTICIPATION ENHANCED PARTICIPATION	

Russian ruble

The following table sets forth the highest and lowest daily exchange rates for the Russian ruble from the first quarter of January 2004 through the pricing date. The Initial Exchange Rate for the Russian ruble is 29.2467 Russian rubles per U.S. dollar.

	High	Low
2004 First Quarter Second Quarter Third Quarter Fourth Quarter	29.2425 29.0825 29.2755 29.2210	28.4375 28.5075 28.9900 27.7200
2005 First Quarter Second Quarter Third Quarter Fourth Quarter	28.1950 28.6800 28.8312 28.9814	27.4487 27.7080 28.1600 28.4295
2006 First Quarter Second Quarter Third Quarter Fourth Quarter	28.7414 27.7165 27.0500 26.9797	27.6651 26.7316 26.6726 26.1704
2007 First Quarter Second Quarter Third Quarter Fourth Quarter	26.5990 26.0426 25.8902 25.0505	25.9736 25.6854 24.8588 24.2850
2008 First Quarter Second Quarter Third Quarter Fourth Quarter	24.7859 23.8930 25.7442 29.5807	23.4511 23.3179 23.1577 25.7333
2009 First Quarter Second Quarter Third Quarter Fourth Quarter (through the pricing date)	36.3701 34.1815 32.7668 30.1600	23.4511 30.5471 29.9966 28.9472





While historical information on the Emerging Market Currency Basket will not exist before the pricing date, the following graph sets forth hypothetical monthly historical values of the Emerging Market Currency Basket from December 31, 2003 through September 2009 based upon historical exchange rates as of the end of each month. For purposes of this graph, the value of the Emerging Market Currency Basket was set to 100 as of December 31, 2003 and the value of the Emerging Market Currency Basket as of the end of each month is based upon the hypothetical Ending Value as of the end of that month, calculated as described in the section "The Emerging Market Currency Basket." above. This historical data on the exchange rates as reported by Bloomberg is not necessarily indicative of the future performance of the exchange rates or the Emerging Market Currency Basket or what the value of the notes may be. Any historical upward or downward trend in the value of the Emerging Market Currency Basket or that month cate as the future performance of the exchange rates or the Emerging Market Currency Basket or that the value of the future performance of the exchange rates or the Emerging Market Currency Basket or what the value of the notes may be. Any historical upward or downward trend in the value of the Emerging Market Currency Basket or the Emerging Value.



Currency-Linked Step Up Notes

STRUCTURED INVESTMENTS	
PRINCIPAL PROTECTION ENHANCED INCOME	
MARKET PARTICIPATION	
ENHANCED PARTICIPATION	

Summary Tax Consequences

You should consider the U.S. federal income tax consequences of an investment in the notes, including the following:

- Although there are no statutory provisions, regulations, published rulings, or judicial decisions addressing the characterization, for U.S. federal income tax purposes, of the notes, we intend to treat the notes as debt instruments for U.S. federal income tax purposes and, where required, intend to file information returns with the IRS in accordance with such treatment.
- A U.S. Holder will be required to report original issue discount ("OID") or interest income based on a "comparable yield" with respect to a note without regard to cash, if any, received on the notes.
- Upon a sale, exchange, or retirement of a note prior to maturity, a U.S. Holder generally will recognize taxable gain or loss equal to the difference between the amount realized on the sale, exchange, or retirement and the holder's tax basis in the notes. A U.S. Holder generally will treat any gain as ordinary interest income, and any loss as ordinary up to the amount of previously accrued OID and then as capital loss. At maturity, (i) if the actual Redemption Amount exceeds the projected Redemption Amount, a U.S. Holder must include such excess as interest income, or (ii) if the projected Redemption Amount exceeds the actual Redemption Amount, a U.S. Holder will generally treat such excess first as an offset to previously accrued OID for the taxable year, then as an ordinary loss to the extent of all prior OID inclusions, and thereafter as a capital loss.

Certain U.S. Federal Income Taxation Considerations

Set forth below is a summary of certain U.S. federal income tax considerations relating to an investment in the notes. The following summary is not complete and is qualified in its entirety by the discussion under the section entitled "U.S. Federal Income Tax Summary" in product supplement STEP UP-2, which you should carefully review prior to investing in the notes. Capitalized terms used and not defined herein have the meanings ascribed to them in product supplement STEP UP-2.

General. There are no statutory provisions, regulations, published rulings, or judicial decisions addressing the characterization, for U.S. federal income tax purposes, of notes or other instruments with terms substantially the same as the notes. However, although the matter is not free from doubt, under current law, each note should be treated as a debt instrument for U.S. federal income tax purposes. We currently intend to treat the notes as debt instruments for U.S. federal income tax purposes and, where required, intend to file information returns with the IRS is not bound by our characterization of the notes. You should be aware, however, that the IRS is not bound by our characterization of the notes as indebtedness and the IRS could possibly take a different position as to the proper characterization of the notes for U.S. federal income tax purposes, then the U.S. federal income tax treatment of the purchase, ownership, and disposition of the notes could differ materially from the treatment discussed below, with the result that the timing and character of income, gain, or loss recognized in respect of a note could differ materially from the timing and character of income, gain, or loss recognized in respect of a note could differ materially from the time advisors regarding the tax consequences of investing in the notes. The following summary assumes that the notes will be treated as debt instruments for AC for U.S. federal income tax purposes.

Interest Accruals. The amount payable on the notes at maturity will depend on the performance of the Exchange Rate Measure. We intend to take the position that the "denomination currency" (as defined in the applicable Treasury regulations) of the notes is the U.S. dollar and, accordingly, we intend to take the position that the notes will be treated as "contingent payment debt instruments" for U.S. federal income tax purposes, subject to taxation under the "noncontingent bond method," and the balance of this discussion assumes that this characterization is proper and will be respected. Under this characterization, the notes generally will be subject to the Treasury regulations governing contingent payment debt instruments. Under those regulations, a U.S. Holder will be required to report OID or interest income based on a "comparable yield" and a "projected payment schedule," established by us for determining interest accruals and adjustments with respect to a note. A U.S. Holder who does not use the "comparable yield" and follow the "projected payment schedule" to calculate its OID and interest income on a note must timely disclose and justify the use of other estimates to the IRS.

Sale, Exchange, or Retirement of the Notes. Upon a sale, exchange, or retirement of a note prior to maturity, a U.S. Holder generally will recognize taxable gain or loss equal to the difference between the amount realized on the sale, exchange, or retirement and the holder's tax basis in the notes. A U.S. Holder's tax basis in a note generally will equal the cost of that note, increased by the amount of OID previously accrued by the holder for that note (without regard to any positive or negative adjustments under the contingent payment debt regulations). A U.S. Holder generally will treat any gain as interest income, and will treat any loss as ordinary loss to the extent of the excess of previous interest inclusions over the total negative adjustments previously taken into account as ordinary losses, and the balance as long-term or short-term capital loss depending upon the U.S. Holder's holding period for the notes. At maturity, (i) if the actual Redemption Amount, a U.S. Holder will generally treat such excess as interest income, or (ii) if the projected Redemption Amount exceeds the actual Redemption Amount, a U.S. Holder will generally treat such excess first as an offset to previously accrued OID for the taxable year, then as an ordinary loss to the extent of all prior OID inclusions, and thereafter as a capital loss. The deductibility of capital losses by a U.S. Holder is subject to limitations.

Tax Accrual Table. The following table is based upon a projected payment schedule (including a projection for tax purposes of the Redemption Amount) and a comparable yield equal to 2.41% per annum (compounded semi-annually), that we established for the notes. The table reflects the expected issuance of the notes on November 5, 2009 and the scheduled maturity date of November 1, 2011. This tax accrual table is based upon a projected payment schedule gamount of the notes, which would consist of a single payment of \$10.4880 at maturity. This information is provided solely for tax purposes, and we make no representations or predictions as to what the actual Redemption Amount will be.



TRUCTURED INVESTMENTS	5
PRINCIPAL PROTECTION ENHANCED INCOME	
MARKET PARTICIPATION ENHANCED PARTICIPATION	

Interest Deemed

to Accrue on

the Notes During

Accrual Period

(per Unit of

the Notes)

\$0.0375

\$0.2434

\$0.2071

Total Interest Deemed to Have Accrued on the Notes as of End of Accrual Period (per Unit of the Notes) \$0.0375 \$0.2809 \$0.4880

Accrual Period

November 5, 2009 to December 31, 2009 January 1, 2010 to December 31, 2010 January 1, 2011 to November 1, 2011

Projected Redemption Amount = \$10.4880 per unit of the notes.

You should consult your own tax advisor concerning the U.S. federal income tax consequences to you of acquiring, owning, and disposing of the Notes, as well as any tax consequences arising under the laws of any state, local, foreign, or other tax jurisdiction and the possible effects of changes in U.S. federal or other tax laws. See the discussion under the section entitled "U.S. Federal Income Tax Summary" in product supplement STEP UP-2.

TS-14



Additional Terms

You should read this term sheet, together with the documents listed below (collectively, the "Note Prospectus"), which together contain the terms of the notes and supersede all prior or contemporaneous oral statements as well as any other written materials. You should carefully consider, among other things, the matters set forth under "Risk Factors" in the sections indicated on the cover of this term sheet. The notes involve risks not associated with conventional debt securities. We urge you to consult your investment, legal, tax, accounting, and other advisors before you invest in the notes.

You may access the following documents on the SEC Website at www.sec.gov as follows (or if such address has changed, by reviewing our filings for the relevant date on the SEC Website):

- Product supplement STEP UP-2 dated September 22, 2009: <u>http://www.sec.gov/Archives/edgar/data/70858/000119312509195722/d424b5.htm</u>
- Series L MTN prospectus supplement dated April 21, 2009 and prospectus dated April 20, 2009: http://www.sec.gov/Archives/edgar/data/70858/000095014409003387/g18667b5e424b5.htm

Our Central Index Key, or CIK, on the SEC Website is 70858.

We have filed a registration statement (including a product supplement, a prospectus supplement, and a prospectus) with the SEC for the offering to which this term sheet relates. Before you invest, you should read the product supplement, the prospectus supplement, and the prospectus in that registration statement, and the other documents relating to this offering that we have filed with the SEC for more complete information about us and this offering. You may get these documents without cost by visiting EDGAR on the SEC Website at www.sec.gov. Alternatively, we, any agent, or any dealer participating in this offering will arrange to send you the Note Prospectus if you so request by calling MLPF&S toll-free at 1-866-500-5408.

Structured Investments Classification

MLPF&S classifies certain structured investments (the "Structured Investments"), including the notes, into four categories, each with different investment characteristics. The description below is intended to briefly describe the four categories of Structured Investments offered: Principal Protection, Enhanced Income, Market Participation, and Enhanced Participation. A Structured Investment may, however, combine characteristics that are relevant to one or more of the other categories. As such, a category should not be relied upon as a description of any particular Structured Investment.

Principal Protection: Principal Protected Structured Investments offer full or partial principal protection against decreases in the value of the underlying market measure (or increases in the value of an underlying market measure for bearish Structured Investments), while offering market exposure and the opportunity for a better return than may be available from comparable fixed income securities. Principal protection may not be achieved if the investment is sold prior to maturity.

Enhanced Income: Structured Investments offering enhanced income may offer an enhanced income stream through interim fixed or variable coupon payments. However, in exchange for receiving current income, investors may forfeit upside potential on the underlying asset. These investments generally do not include the principal protection feature.

Market Participation: Market Participation Structured Investments can offer investors exposure to specific market sectors, asset classes, and/or strategies that may not be readily available through traditional investment alternatives. Returns obtained from these investments are tied to the performance of the underlying asset. As such, subject to certain fees, the returns will generally reflect any increases or decreases in the value of such assets. These investments generally do not include the principal protection feature.

Enhanced Participation: Enhanced Participation Structured Investments may offer investors the potential to receive better than market returns on the performance of the underlying asset. Some structures may offer leverage in exchange for a capped or limited upside potential and also in exchange for downside risk. These investments generally do not include the principal protection feature.

The classification of Structured Investments is meant solely for informational purposes and is not intended to fully describe any particular Structured Investment nor guarantee any particular performance.