#### CALCULATION OF REGISTRATION FEE

| Title of Each Class of<br>Securities to be Registered   | Amount<br>to be<br>Registered | Proposed<br>Maximum<br>Offering<br>Price Per<br>Unit | Proposed<br>Maximum<br>Aggregate<br>Offering Price | Amount of<br>Registration<br>Fee(1) |
|---|-------------------------------|--|--|-------------------------------------|
| Market-Linked Step Up Notes Linked to the EURO STOXX 50 <sup>®</sup> Index,<br>due April 24, 2015 | 1,256,874                     | \$10.00  | \$12,568,740                                       | \$1,714.38                          |

(1) Calculated in accordance with Rule 457(r) of the Securities Act of 1933.

C908291

| 1,256,874 Units<br>\$10 principal amount per unit<br>CUSIP No. 06053E664  | Pricing Date<br>Settlement Date<br>Maturity Date  | April 25, 2013<br>May 2, 2013<br>April 24, 2015 |
|---|---|---|
| Bank of America   |   |   |
| Market-Linked Step U<br>EURO STOXX 50 <sup>®</sup> Ind  | Ip Notes Linked to t<br>ex  | he  |
| <ul> <li>Maturity of approximately two years</li> <li>If the Index is flat or increases up to the Ste</li> <li>If the Index increases above the Step Up Value</li> </ul>  | p Up Value, a return of 20.5%<br>alue, a return equal to the percentage increa                | se in the Index                                 |
| <ul> <li>1-to-1 downside exposure to decreases in the second second</li></ul> | he Index beyond a 5% decline, with up to 95<br>ect to the credit risk of Bank of America Corp | % of your principal at risk                     |
| Limited secondary market liquidity, with no   | exchange listing  |   |
|   |   | Enhanced Ret                                    |

The notes are being issued by Bank of America Corporation ("BAC"). There are important differences between the notes and a conventional debt security, including different investment risks and certain additional costs. See "Risk Factors" on page TS-6 of this term sheet and beginning on page S-8 of product supplement SUN-2.

The initial estimated value of the notes as of the pricing date is \$9.61 per unit, which is less than the public offering price listed below. See "Summary" on the following page, "Risk Factors" on page TS-6 of this term sheet and "Structuring the Notes" on page TS-11 of this term sheet for additional information. The actual value of your notes at any time will reflect many factors and cannot be predicted with accuracy.

None of the Securities and Exchange Commission (the "SEC"), any state securities commission, or any other regulatory body has approved or disapproved of these securities or determined if this Note Prospectus (as defined below) is truthful or complete. Any representation to the contrary is a criminal offense.

|                                   |                      | Per Unit<br>\$ 10.00    | Total            |  |
|-----------------------------------|----------------------|-------------------------|------------------|--|
| Public offering price             | e                    | \$ 10.00                | \$ 12,568,740.00 |  |
| Underwriting discou               | unt                  | \$ 0.20                 | \$ 251,374.80    |  |
| Proceeds, before expenses, to BAC |                      | \$ 9.80                 | \$ 12,317,365.20 |  |
|                                   |                      | The notes:              |                  |  |
|                                   | Are Not FDIC Insured | Are Not Bank Guaranteed | May Lose Value   |  |
|                                   |                      |                         |                  |  |

### Merrill Lynch & Co.

April 25, 2013

Linked to the EURO STOXX 50<sup>®</sup> Index, due April 24, 2015

### Summary

The Market-Linked Step Up Notes Linked to the EURO STOXX 50 <sup>®</sup> Index, due April 24, 2015 (the "notes") are our senior unsecured debt securities. The notes are not guaranteed or insured by the Federal Deposit Insurance Corporation or secured by collateral. The notes will rank equally with all of our other unsecured and unsubordinated debt. Any payments due on the notes, including any repayment of principal, will be subject to the credit risk of BAC. The notes provide you with a Step Up Payment if the Ending Value of the Market Measure, which is the EURO STOXX 50 <sup>®</sup> Index (the "Index"), is equal to or greater than its Starting Value, but is not greater than the Step Up Value, is greater than the Step Up Value, you will participate on a 1-for-1 basis in the increase in the level of the Index above the Starting Value. If the Ending Value is less than the Threshold Value, you will lose a portion, which could be significant, of the principal amount of your notes. Payments on the notes, including the amount you receive at maturity, will be calculated based on the \$10 Original Offering Price per unit and will depend on our credit risk and the performance of the Index. See "Terms of the Notes" below.

The economic terms of the notes (including the Step Up Payment) are based on the rate we would pay to borrow funds through the issuance of market-linked notes and the economic terms of certain related hedging arrangements. The implied borrowing rate for market-linked notes is typically lower than the rate we would pay when we issue conventional fixed or floating rate debt securities. This difference in borrowing rate, as well as the underwriting discount and the hedging related charge described below, reduced the economic terms of the notes to you and the initial estimated value of the notes on the pricing date. Due to these factors, the public offering price you pay to purchase the notes is greater than the initial estimated value of the notes.

On the cover page of this term sheet, we have provided the initial estimated value range for the notes. This range was determined based on our and our affiliates' pricing models, which take into consideration our implied borrowing costs and the market prices for the hedging arrangements related to the notes. For more information about the initial estimated value and the structuring of the notes, see "Structuring the Notes" on page TS-11.

### Terms of the Notes

### **Redemption Amount Determination**

On the maturity date, you will receive a cash payment per unit determined as follows:

| Issuer:                  | Bank of America Corporation ("BAC")   | Is the Is the You will receive per unit:<br>Ending Ending   |
|--------------------------|---|---|
| Original Offering Price: | \$10.00 per unit  | Value<br>equal to<br>or greater<br>than the<br>Yes<br>\$10 +<br>\$10 +<br>\$10 +<br>\$10 +<br>\$10 +<br>\$10 +<br>\$10 +              |
| Term:                    | Approximately two years   | than the Step Up<br>Starting Value?<br>Value?   |
| Market Measure:          | EURO STOXX 50 <sup>®</sup> Index (Bloomberg symbol: "SX5E"), a price return index.  | No You will receive per unit:   |
| Starting Value:          | 2,704.41  | No \$10 + Step Up Payment   |
| Ending Value:            | The closing level of the Market Measure on the scheduled calculation day. The calculation day is subject to postponement in the event of Market Disruption Events, as described beginning on page S-22 of product supplement SUN-2. | Is the Ending<br>Value equal to<br>or greater than<br>the Threshold<br>Value?<br>No   |
| Step Up Value:           | 3,258.81 (120.5% of the Starting Value, rounded to two decimal places).   | You will receive per unit:  |
| Step Up Payment:         | \$2.05 per unit, which represents a return of 20.5% over the Original<br>Offering Price.  | \$10 - $\left[$ \$10× $\left(\frac{\text{Threshold Value - Ending Value}}{\text{Starting Value}}\right)\right]$                       |
| Threshold Value:         | 2,569.19 (95% of the Starting Value, rounded to two decimal places).  | In this case, you will receive a payment that is less, and possibly<br>significantly less, than the Original Offering Price per unit. |
| Calculation Day:         | April 17, 2015  |   |
| Fees and Charges:        | The underwriting discount of \$0.20 per unit listed on the cover page<br>and the hedging related charge of \$0.075 per unit described in<br>"Structuring the Notes" on page TS-11.  |   |
| Calculation Agent:       | Merrill Lynch, Pierce, Fenner & Smith Incorporated ("MLPF&S"), a subsidiary of BAC.   |   |

The terms and risks of the notes are contained in this term sheet and in the following:

- Product supplement SUN-2 dated April 2, 2012: http://www.sec.gov/Archives/edgar/data/70858/000119312512146583/d324730d424b5.htm
- Series L MTN prospectus supplement dated March 30, 2012 and prospectus dated March 30, 2012: http://www.sec.gov/Archives/edgar/data/70858/000119312512143855/d323958d424b5.htm

These documents (together, the "Note Prospectus") have been filed as part of a registration statement with the SEC, which may, without cost, be accessed on the SEC website as indicated above or obtained from MLPF&S by calling 1-866-500-5408. Before you invest, you should read the Note Prospectus, including this term sheet, for information about us and this offering. Any prior or contemporaneous oral statements and any other written materials you may have received are superseded by the Note Prospectus. Capitalized terms used but not defined in this term sheet have the meanings set forth in product supplement SUN-2. Unless otherwise indicated or unless the context requires otherwise, all references in this document to "we," "us," "our," or similar references are to BAC.

### **Investor Considerations**

#### You may wish to consider an investment in the notes if:

- You anticipate that the Index will increase from the Starting Value to the Ending Value.
- You are willing to risk a loss of principal and return if the Index decreases from the Starting Value to an Ending Value that is below the Threshold Value.
- You are willing to forgo the interest payments that are paid on conventional interest bearing debt securities.
- You are willing to forgo dividends or other benefits of owning the stocks included in the Index.
- You are willing to accept a limited market for sales prior to maturity, and understand that the market prices for the notes, if any, will be affected by various factors, including our actual and perceived creditworthiness, the implied borrowing rate and fees and charges on the notes.
- You are willing to assume our credit risk, as issuer of the notes, for all payments under the notes, including the Redemption Amount.

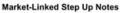
We urge you to consult your investment, legal, tax, accounting, and other advisors before you invest in the notes.

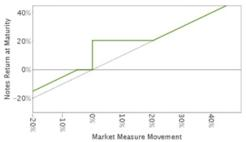
#### The notes may not be an appropriate investment for you if:

- You believe that the Index will decrease from the Starting Value to the Ending Value.
- You seek 100% principal protection or preservation of capital.
- You seek interest payments or other current income on your investment.
- You want to receive dividends or other distributions paid on the stocks included in the Index.
- You seek an investment for which there will be a liquid secondary market.
- You are unwilling or are unable to take market risk on the notes or to take our credit risk as issuer of the notes.

TS-3

### Hypothetical Payout Profile and Examples of Payments at Maturity





This graph reflects the returns on the notes, based on the Step Up Payment of \$2.05, the Step Up Value of 120.5% of the Starting Value and the Threshold Value of 95% of the Starting Value. The green line reflects the returns on the notes, while the dotted gray line reflects the returns of a direct investment in the stocks included in the Index, excluding dividends.

This graph has been prepared for purposes of illustration only.

The following table and examples are for purposes of illustration only. They are based on hypothetical values and show hypothetical returns on the notes. They illustrate the calculation of the Redemption Amount and total rate of return based on a hypothetical Starting Value of 100, a Threshold Value of 95, a Step Up Value of 120.5, the Step Up Payment of \$2.05 per unit and a range of hypothetical Ending Values. The actual amount you receive and the resulting total rate of return will depend on the actual Starting Value, Ending Value, Step Up Value, and whether you hold the notes to maturity. The following examples do not take into account any tax consequences from investing in the notes.

For recent actual levels of the Market Measure, see "The Index" section below. The Index is a price return index and as such the Ending Value will not include any income generated by dividends paid on the stocks included in the Index, which you would otherwise be entitled to receive if you invested in those stocks directly. In addition, all payments on the notes are subject to issuer credit risk.

|              | Percentage Change from<br>the Starting |                 | Total Rate   |
|--------------|--|-----------------|--------------|
|              | Value to the                           | Redemption      | of Return on |
| Ending Value | Ending Value                           | Amount per Unit | the Notes    |
| 60.00        | -40.00%                                | \$6.50          | -35.00%      |
| 70.00        | -30.00%                                | \$7.50          | -25.00%      |
| 85.00        | -15.00%                                | \$9.00          | -10.00%      |
| 90.00        | -10.00%                                | \$9.50          | -5.00%       |
| 94.00        | -6.00%                                 | \$9.90          | -1.00%       |
| 95.00 (1)    | -5.00%                                 | \$10.00         | 0.00%        |
| 96.00        | -4.00%                                 | \$10.00         | 0.00%        |
| 100.00 (2)   | 0.00%                                  | \$12.05 (3)     | 20.50%       |
| 103.00       | 3.00%                                  | \$12.05         | 20.50%       |
| 106.00       | 6.00%                                  | \$12.05         | 20.50%       |
| 110.00       | 10.00%                                 | \$12.05         | 20.50%       |
| 120.50 (4)   | 20.50%                                 | \$12.05         | 20.50%       |
| 130.00       | 30.00%                                 | \$13.00         | 30.00%       |
| 140.00       | 40.00%                                 | \$14.00         | 40.00%       |
| 150.00       | 50.00%                                 | \$15.00         | 50.00%       |
| 160.00       | 60.00%                                 | \$16.00         | 60.00%       |

(1) This is the hypothetical Threshold Value.

(2) The hypothetical Starting Value of 100 used in these examples has been chosen for illustrative purposes only. The actual Starting Value is 2,704.41, which was the closing level of the Market Measure on the pricing date.

(3) This amount represents the sum of the Original Offering Price and the Step Up Payment of \$2.05.

(4) This is the **hypothetical** Step Up Value.

# Market-Linked Step Up Notes Linked to the EURO STOXX 50® Index, due April 24, 2015

#### **Redemption Amount Calculation Examples**

#### Example 1:

The Ending Value is 85.00, or 85.00% of the Starting Value:

Starting Value:100.00Threshold Value:95.00Ending Value:85.00\$10 - 
$$$10 \times (\frac{95 - 85}{100})$$
= \$9.00Redemption American Sector Se

ount per unit

#### Example 2

The Ending Value is 96.00, or 96.00% of the Starting Value:

| Starting Value:  | 100.00 |
|------------------|--------|
| Threshold Value: | 95.00  |
| Ending Value:    | 96.00  |

Redemption Amount per unit = \$10.00, the Original Offering Price, since the Ending Value is less than the Starting Value, but is equal to or greater than the Threshold Value.

#### Example 3

The Ending Value is 110.00, or 110.00% of the Starting Value:

| Starting Value:<br>Step Up Value:<br>Ending Value: | 100.00<br>120.50<br>110.00 |   |
|--|----------------------------|---|
| \$10.00 + \$2.05                                   | = \$12.05                  | Redemption Amount per unit, the Original Offering Price plus the Step Up Payment, since the Ending Value is equal to or greater than the Starting Value, but less than the Step Up Value. |

#### Example 4

The Ending Value is 150.00, or 150.00% of the Starting Value:

| Starting Value:<br>Step Up Value:<br>Ending Value: | 100.00<br>120.50<br>150.00                   |                            |
|--|--|----------------------------|
| \$10 + \$10 ×                                      | $\left(\frac{150-100}{100}\right)$ = \$15.00 | Redemption Amount per unit |

Market-Linked Step Up Notes

Linked to the EURO STOXX 50<sup>®</sup> Index, due April 24, 2015

### **Risk Factors**

There are important differences between the notes and a conventional debt security. An investment in the notes involves significant risks, including those listed below. You should carefully review the more detailed explanation of risks relating to the notes in the "Risk Factors" sections beginning on page S-8 of product supplement SUN-2, page S-5 of the MTN prospectus supplement, and page 8 of the prospectus identified above under "Summary." We also urge you to consult your investment, legal, tax, accounting, and other advisors before you invest in the notes.

- Depending on the performance of the Index as measured shortly before the maturity date, your investment may result in a loss; there is no guaranteed return of principal.
- Your return on the notes may be less than the yield you could earn by owning a conventional fixed or floating rate debt security of comparable maturity.
- Payments on the notes are subject to our credit risk, and actual or perceived changes in our creditworthiness are expected to affect the value of the notes. If we become insolvent or are unable to pay our obligations, you may lose your entire investment.
- The initial estimated value of the notes is an estimate only, determined as of a particular point in time by reference to our and our affiliates' pricing models. These pricing models consider certain assumptions and variables, including our credit spreads, our implied borrowing rate on the pricing date, mid-market terms on hedging transactions, expectations on interest rates and volatility, price-sensitivity analysis, and the expected term of the notes. These pricing models rely in part on certain forecasts about future events, which may prove to be incorrect.
- The public offering price you pay for the notes exceeds the initial estimated value. If you attempt to sell the notes prior to maturity, their market value may be lower than the price you paid for them and lower than the initial estimated value. This is due to, among other things, changes in the level of the Index, the implied borrowing rate we pay to issue market-linked notes, and the inclusion in the public offering price of the underwriting discount and the hedging related charge, all as further described in "Structuring the Notes" on page TS-11. These factors, together with various credit, market and economic factors over the term of the notes, are expected to reduce the price at which you may be able to sell the notes in any secondary market and will affect the value of the notes in complex and unpredictable ways.
- The initial estimated value does not represent a minimum or maximum price at which we, MLPF&S or any of our affiliates would be willing to purchase your notes in any secondary market (if any exists) at any time. The value of your notes at any time after issuance will vary based on many factors that cannot be predicted with accuracy, including the performance of the Index, our creditworthiness and changes in market conditions.
- A trading market is not expected to develop for the notes. Neither we nor MLPF&S is obligated to make a market for, or to repurchase, the notes. There is no assurance that any party will be willing to purchase your notes at any price in any secondary market.
- Your return on the notes and the value of the notes may be affected by exchange rate movements and factors affecting the international securities markets, including economic, financial, social and political conditions. Specifically, the stocks included in the Index are issued by companies located within the Eurozone. The Eurozone is and has been undergoing severe financial stress, and the political, legal and regulatory ramifications are impossible to predict. Changes within the Eurozone could adversely affect the performance of the Index and, consequently, the value of the notes.
- Our business activities as a full service financial institution, including our commercial and investment banking activities, our hedging and trading activities (including trades in securities of companies included in the Index) and any hedging and trading activities we engage in for our clients' accounts, may affect the market value and return of the notes and may create conflicts of interest with you.
- The Index sponsor may adjust the Index in a way that affects its level, and has no obligation to consider your interests.
- You will have no rights of a holder of the securities represented by the Index, and you will not be entitled to receive securities or dividends or other distributions by the issuers of those securities.
- While we or our affiliates may from time to time own securities of companies included in the Index we do not control any company included in the Index, and are not responsible for any disclosure made by any other company.
- There may be potential conflicts of interest involving the calculation agent. We have the right to appoint and remove the calculation agent.
- The U.S. federal income tax consequences of the notes are uncertain, and may be adverse to a holder of the notes. See "Summary Tax Consequences" below and "U.S. Federal Income Tax Summary" beginning on page S-32 of product supplement SUN-2.

### Other Terms of the Notes

The provisions of this section supersede and replace the definition of "Market Measure Business Day" set forth in product supplement SUN-2.

#### Market Measure Business Day

A "Market Measure Business Day" means a day on which:

(A) the Eurex (or any successor) is open for trading; and

(B) the Index or any successor thereto is calculated and published.

Market-Linked Step Up Notes

TS-7

Linked to the EURO STOXX 50<sup>®</sup> Index, due April 24, 2015

### The Index

All disclosures contained in this term sheet regarding the Index, including, without limitation, its make up, method of calculation, and changes in its components, have been derived from publicly available sources. The information reflects the policies of, and is subject to change by, STOXX Limited ("STOXX" or "Index sponsor"). STOXX, which owns the copyright and all other rights to the Index, has no obligation to continue to publish, and may discontinue publication of, the Index. The consequences of STOXX discontinuing publication of the Index are discussed in the section entitled "Description of the Notes – Discontinuance of a Market Measure" beginning on page S-25 of product supplement SUN-2. None of us, the calculation agent, or MLPF&S accepts any responsibility for the calculation, maintenance, or publication of the Index or any successor index.

The Index was created by STOXX, a joint venture between Deutsche Börse AG and SIX Group AG. Publication of the Index began in February 1998, based on an initial Index level of 1,000 at December 31, 1991. On March 1, 2010, STOXX announced the removal of the "Dow Jones" prefix from all of its indices, including the Index.

#### Index Composition and Maintenance

The Index is composed of 50 component stocks of market sector leaders from within the 19 EURO STOXX <sup>®</sup> Supersector indices, which represent the Eurozone portion of the STOXX Europe 600 <sup>®</sup> Supersector indices. Set forth below are the country weightings and market sector weightings of the securities included in the Index as of March 29, 2013:

| Country Weightings |       | Sector Weightings           |       |
|--------------------|-------|-----------------------------|-------|
| France             | 36.8% | Banks                       | 13.6% |
| Germany            | 32.2% | Chemicals                   | 10.1% |
| Spain              | 11.7% | Oil & Gas                   | 9.0%  |
| Italy              | 7.2%  | Insurance                   | 8.6%  |
| Netherlands        | 7.1%  | Food and Beverage           | 8.9%  |
| Belgium            | 3.6%  | Industrial Goods & Services | 8.9%  |
| Ireland            | 0.8%  | Health Care                 | 7.2%  |
| Luxembourg         | 0.6%  | Utilities                   | 6.2%  |
|                    |       | Automobiles & Parts         | 5.4%  |
|                    |       | Technology                  | 5.2%  |
|                    |       | Telecommunications          | 4.8%  |
|                    |       | Personal & Household Goods  | 4.1%  |
|                    |       | Construction & Materials    | 2.7%  |
|                    |       | Retail                      | 2.2%  |
|                    |       | Media                       | 1.3%  |
|                    |       | Real Estate                 | 1.1%  |
|                    |       | Basic Resources             | 0.6%  |
|                    |       |                             |       |

The composition of the Index is reviewed annually, based on the closing stock data on the last trading day in August. The component stocks are announced on the first trading day in September. Changes to the component stocks are implemented on the third Friday in September and are effective the following trading day. Changes in the composition of the Index are made to ensure that the Index includes the 50 market sector leaders from within the EURO STOXX<sup>®</sup> Index.

The free float factors for each component stock used to calculate the Index, as described below, are reviewed, calculated, and implemented on a quarterly basis and are fixed until the next quarterly review.

The Index is also reviewed on an ongoing basis. Corporate actions (including initial public offerings, mergers and takeovers, spin-offs, delistings, and bankruptcy) that affect the Index composition are immediately reviewed. Any changes are announced, implemented, and effective in line with the type of corporate action and the magnitude of the effect.

#### Index Calculation

The Index is calculated with the "Laspeyres formula," which measures the aggregate price changes in the component stocks against a fixed base quantity weight. The formula for calculating the Index value can be expressed as follows:

 $\label{eq:index} \textit{Index} = \frac{\textit{Free float market capitalization of the Index}}{\textit{Adjusted base date market capitalization of the Index}} \times 1,000$ 

## Market-Linked Step Up Notes Linked to the EURO STOXX 50<sup>®</sup> Index, due April 24, 2015

The "free float market capitalization of the Index" is equal to the sum of the products of the closing price, market capitalization, and free float factor for each component stock as of the time the Index is being calculated.

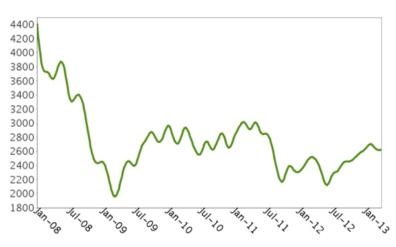
The Index is also subject to a divisor, which is adjusted to maintain the continuity of the Index values across changes due to corporate actions, such as the deletion and addition of stocks, the substitution of stocks, stock dividends, and stock splits.

Neither we nor any of our affiliates, including the selling agent, accepts any responsibility for the calculation, maintenance, or publication of, or for any error, omission, or disruption in, the Index or any successor to the Index. STOXX does not guarantee the accuracy or the completeness of the Index or any data included in the Index. STOXX assumes no liability for any errors, omissions, or disruption in the calculation and dissemination of the Index. STOXX disclaims all responsibility for any errors or omissions in the calculation and dissemination of the Index or the manner in which the Index is applied in determining the amount payable on the notes at maturity.

Since its inception, the Index has experienced significant fluctuations. Any historical upward or downward trend in the level of the Index during any period shown below is not an indication that the level of the Index is more or less likely to increase or decrease at any time during the term of the notes. The historical Index levels do not give an indication of future performance of the Index.

The following graph shows the monthly historical performance of the Index in the period from January 2008 through March 2013. We obtained this historical data from Bloomberg L.P. We have not independently verified the accuracy or completeness of the information obtained from Bloomberg L.P. On the pricing date, the closing level of the Index was 2,704.41.

#### **Historical Performance of the Index**



This historical data on the Index is not necessarily indicative of the future performance of the Index or what the value of the notes may be. Any historical upward or downward trend in the level of the Index during any period set forth above is not an indication that the level of the Index is more or less likely to increase or decrease at any time over the term of the notes.

Before investing in the notes, you should consult publicly available sources for the levels and trading pattern of the Index.

### Market-Linked Step Up Notes

Linked to the EURO STOXX 50<sup>®</sup> Index, due April 24, 2015

#### License Agreement

We have entered into a non-exclusive license agreement with STOXX providing for the license to us and certain of our affiliated or subsidiary companies, in exchange for a fee, of the right to use indices owned and published by STOXX (including the Index) in connection with certain securities, including the notes.

The license agreement between us and STOXX requires that the following language be stated in this term sheet:

STOXX has no relationship to us, other than the licensing of the Index and the related trademarks for use in connection with the notes. STOXX does not:

- sponsor, endorse, sell, or promote the notes;
- recommend that any person invest in the notes or any other securities;
- have any responsibility or liability for or make any decisions about the timing, amount, or pricing of the notes;
- · have any responsibility or liability for the administration, management, or marketing of the notes; or
- consider the needs of the notes or the holders of the notes in determining, composing, or calculating the Index, or have any obligation to do so.

STOXX will not have any liability in connection with the notes. Specifically:

- STOXX does not make any warranty, express or implied, and disclaims any and all warranty concerning:
  - + the results to be obtained by the notes, the holders of the notes or any other person in connection with the use of the Index and the data included in the Index;
  - the accuracy or completeness of the Index and its data;
  - the merchantability and the fitness for a particular purpose or use of the Index and its data;
  - · STOXX will have no liability for any errors, omissions, or interruptions in the Index or its data; and
- Under no circumstances will STOXX be liable for any lost profits or indirect, punitive, special, or consequential damages or losses, even if STOXX knows that they might occur.

The licensing agreement between us and STOXX is solely for their benefit and our benefit, and not for the benefit of the holders of the notes or any other third parties.

### Supplement to the Plan of Distribution; Conflicts of Interest

Under our distribution agreement with MLPF&S, MLPF&S will purchase the notes from us as principal at the public offering price indicated on the cover of this term sheet, less the indicated underwriting discount.

MLPF&S, a broker-dealer subsidiary of BAC, is a member of the Financial Industry Regulatory Authority, Inc. ("FINRA") and will participate as selling agent in the distribution of the notes. Accordingly, offerings of the notes will conform to the requirements of Rule 5121 applicable to FINRA members. MLPF&S may not make sales in this offering to any of its discretionary accounts without the prior written approval of the account holder.

We will deliver the notes against payment therefor in New York, New York on a date that is greater than three business days following the pricing date. Under Rule 15c6-1 of the Securities Exchange Act of 1934, trades in the secondary market generally are required to settle in three business days, unless the parties to any such trade expressly agree otherwise. Accordingly, purchasers who wish to trade the notes more than three business days prior to the original issue date will be required to specify alternative settlement arrangements to prevent a failed settlement.

The notes will not be listed on any securities exchange. In the original offering of the notes, the notes will be sold in minimum investment amounts of 100 units. If you place an order to purchase the notes, you are consenting to MLPF&S acting as a principal in effecting the transaction for your account.

MLPF&S may repurchase and resell the notes, with repurchases and resales being made at prices related to then-prevailing market prices or at negotiated prices, and these will include MLPF&S's trading commissions and mark-ups. MLPF&S may act as principal or agent in these market-making transactions; however it is not obligated to engage in any such transactions. At MLPF&S's discretion, for a short, undetermined initial period after the issuance of the notes, any purchase price paid by MLPF&S in the secondary market may be, in certain circumstances, closer to the amount that you paid for the notes than to the initial estimated value. However, neither we nor any of our affiliates is obligated to purchase your notes at any price, or at a price that exceeds the initial estimated value.

The value of the notes shown on your account statement will be based on MLPF&S's estimate of the value of the notes if MLPF&S or another of our affiliates were to make a market in the notes, which it is not obligated to do. That estimate will be based upon the price that MLPF&S may pay for the notes in light of then-prevailing market conditions, our creditworthiness and transaction costs. At certain times, this price may be higher than or lower than the initial estimated value of the notes.

### Structuring the Notes

The notes are our debt securities, the return on which is linked to the performance of the Index. As is the case for all of our debt securities, including our market-linked notes, the economic terms of the notes reflect our actual or perceived creditworthiness at the time of pricing. In addition, because market-linked notes result in increased operational, funding and liability management costs to us, we typically borrow the funds under these notes at a rate that is more favorable to us than the rate that we might pay for a conventional fixed or floating rate debt security. At the time we commence the offering of our market-linked notes, that rate is generally lower by an amount ranging from 0.25% to 0.50% per annum (equivalent to \$0.05 to \$0.10 per unit). This generally relatively lower implied borrowing rate, which is reflected in the economic terms of the notes, along with the fees and charges associated with market-linked notes, resulted in the initial estimated value of the notes on the pricing date being less than their public offering price.

At maturity, we are required to pay the Redemption Amount to holders of the notes, which will be calculated based on the performance of the Index and the \$10 per unit Original Offering Price. In order to meet these payment obligations, at the time we issue the notes, we may choose to enter into certain hedging arrangements (which may include call options, put options or other derivatives) with MLPF&S or one of its affiliates. The terms of these hedging arrangements are determined by seeking bids from market participants, including MLPF&S and its affiliates, and take into account a number of factors, including our creditworthiness, interest rate movements, the volatility of the Index, the tenor of the note and the tenor of the hedging arrangements. The economic terms of thenotes and their initial estimated value depend in part on the terms of these hedging arrangements.

MLPF&S has advised us that the hedging arrangements will include a hedging related charge of approximately \$0.075 per unit, reflecting an estimated profit to be credited to MLPF&S from these transactions. Since hedging entails risk and may be influenced by unpredictable market forces, additional profits and losses from these hedging arrangements may be realized by MLPF&S or any third party hedge providers.

For further information, see "Risk Factors — General Risks Relating to the Notes" beginning on page S-8 and "Use of Proceeds" on page S-18 of product supplement SUN-2.

### Summary Tax Consequences

You should consider the U.S. federal income tax consequences of an investment in the notes, including the following:

- There is no statutory, judicial, or administrative authority directly addressing the characterization of the notes.
- You agree with us (in the absence of an administrative determination, or judicial ruling to the contrary) to characterize and treat the notes for all tax purposes as a single financial contract with
  respect to the Index.
- Under this characterization and tax treatment of the notes, a U.S. Holder (as defined beginning on page 62 of the prospectus) generally will recognize capital gain or loss upon maturity or upon a
  sale or exchange of the notes prior to maturity. This capital gain or loss generally will be long-term capital gain or loss if you held the notes for more than one year.
- No assurance can be given that the IRS or any court will agree with this characterization and tax treatment.
- Withholding and reporting requirements under the legislation enacted on March 18, 2010 (as discussed beginning on page 85 of the prospectus), will generally apply to payments made after December 31, 2013. However, this withholding tax will not be imposed on payments pursuant to obligations outstanding on January 1, 2014. Holders are urged to consult with their own tax advisors regarding the possible implications of this recently enacted legislation on their investment in the notes.

You should consult your own tax advisor concerning the U.S. federal income tax consequences to you of acquiring, owning, and disposing of the notes, as well as any tax consequences arising under the laws of any state, local, foreign, or other tax jurisdiction and the possible effects of changes in U.S. federal or other tax laws. You should review carefully the discussion under the section entitled "U.S. Federal Income Tax Summary" beginning on page S-32 of product supplement SUN-2.

### Validity of the Notes

In the opinion of McGuireWoods LLP, as counsel to BAC, when the trustee has made an appropriate entry on Schedule 1 to the Master Registered Global Senior Note, dated March 30, 2012 (the "Master Note") identifying the notes offered hereby as supplemental obligations thereunder in accordance with the instructions of BAC, and the notes have been delivered against payment therefor as contemplated in this Note Prospectus, all in accordance with the provisions of the Senior Indenture, such notes will be legal, valid and binding obligations of BAC, subject to applicable bankruptcy, reorganization, insolvency, moratorium, fraudulent conveyance or other similar laws affecting the rights of creditors now or hereafter in effect, and to equitable principles that may limit the right to specific enforcement of remedies, and further subject to 12 U.S.C. §1818(b)(6)(D) (or any successor statute) and any bank regulatory powers now or hereafter in effect and to the application of principles of public policy. This opinion is given as of the date hereof and is limited to the federal laws of the United States, the laws of the State of New York and the Delaware General Corporation Law (including the statutory provisions, all applicable provisions of the Delaware Constitution and reported judicial decisions interpreting the foregoing). In addition, this opinion is subject to the assumption that the trustee's certificate of authentication of the Master Note has been manually signed by one of the trustee's and the used to use the trustee's authorization, execution and delivery of the Senior Indenture, the validity, binding nature and enforceability of the Senior Indenture, the legal capacity of natural persons, the genitorations, execution and delivery of the Senior Indenture, the validity, binding nature and enforceability of the confirmity to originals of such copies and certain factual matters, all as stated in the letter of McGuireWoods LLP as photocopies thereof. Registration Statement relating to the notes filed with the SEC on

### Where You Can Find More Information

We have filed a registration statement (including a product supplement, a prospectus supplement, and a prospectus) with the SEC for the offering to which this term sheet relates. Before you invest, you should read the Note Prospectus, including this term sheet, and the other documents that we have filed with the SEC, for more complete information about us and this offering. You may get these documents without cost by visiting EDGAR on the SEC website at www.sec.gov. Alternatively, we, any agent, or any dealer participating in this offering will arrange to send you these documents if you so request by calling MLPF&S toll-free at 1-866-500-5408.

### Market-Linked Investments Classification



## **Enhanced Return**

MLPF&S classifies certain market-linked investments (the "Market-Linked Investments") into categories, each with different investment characteristics. The following description is meant solely for informational purposes and is not intended to represent any particular Enhanced Return Market-Linked Investment or guarantee any performance.

Enhanced Return Market-Linked Investments are short- to medium-term investments that offer you a way to enhance exposure to a particular market view without taking on a similarly enhanced level of market downside risk. They can be especially effective in a flat to moderately positive market (or, in the case of bearish investments, a flat to moderately negative market). In exchange for the potential to receive better-than market returns on the linked asset, you must generally accept market downside risk and capped upside potential. As these investments are not market downside protected, and do not assure full repayment of principal at maturity, you need to be prepared for the possibility that you may lose all or part of your investment.

Market-Linked Step Up Notes