This pricing supplement, which is not complete and may be changed, relates to an effective Registration Statement under the Securities Act of 1933. This pricing supplement and the accompanying product supplement, prospectus supplement and prospectus are not an offer to sell these notes in any country or jurisdiction where such an offer would not be permitted.



Linked to the Least Performing of the iShares ® MSCI EAFE ETF and the iShares ® MSCI Emerging Markets ETF

Maturity of approximately 2 years.

- · Payment on the Notes will depend on the individual performance of the iShares® MSCI EAFE ETF and the iShares® MSCI Emerging Markets ETF (each an "Underlying").
- 1-to-1 upside exposure to increases in the value of the Least Performing Underlying, subject to the Max Return of at least 42.00%. The actual Max Return will be determined on the pricing date.
- · The investor will be exposed on a leveraged basis to any decrease in the Least Performing Underlying, beyond a 15% decline, with up to 100% of the principal at risk.
- All payments on the Notes are subject to the credit risk of BofA Finance LLC ("BofA Finance"), as issuer of the Notes, and Bank of America Corporation ("BAC" or the "Guarantor"), as guarantor of the Notes.
- No periodic interest payments.
- The Capped Buffered Return Notes linked to the Least Performing of the iShares
 MSCI EAFE ETF and the iShares MSCI Emerging Markets ETF, due November 22, 2022 (the "Notes") are expected to price on November 17, 2020 and expected to issue on November 20, 2020.
- The Notes will not be listed on any securities exchange.
- CUSIP No. 09709T2K6.

The initial estimated value of the Notes as of the pricing date is expected to be between \$950.00 and \$980.00 per Note, which is less than the public offering price listed below. The actual value of your Notes at any time will reflect many factors and cannot be predicted with accuracy. See "Risk Factors" beginning on page PS-8 of this pricing supplement and "Structuring the Notes" on page PS-19 of this pricing supplement for additional information.

There are important differences between the Notes and a conventional debt security. Potential purchasers of the Notes should consider the information in "Risk Factors" beginning on page PS-8 of this pricing supplement, page PS-5 of the accompanying product supplement, page S-5 of the accompanying prospectus supplement, and page 7 of the accompanying prospectus.

None of the Securities and Exchange Commission (the "SEC"), any state securities commission, or any other regulatory body has approved or disapproved of these securities or determined if this pricing supplement and the accompanying product supplement, prospectus supplement and prospectus is truthful or complete. Any representation to the contrary is a criminal offense.

	Public offering price(1)	Underwriting discount(1)	Proceeds, before expenses, to BofA Finance
Per Note	\$1,000.00	\$17.50	\$982.50
Total			

(1) Certain dealers who purchase the Notes for sale to certain fee-based advisory accounts may forgo some or all of their selling concessions, fees or commissions. The public offering price for investors purchasing the Notes in these fee-based advisory accounts may be as low as \$982.50 per \$1,000 in principal amount of the Notes.

The Notes and the related guarantee: Are Not Bank Guaranteed

Are Not FDIC Insured



May Lose Value

Terms of the Notes

The Notes provide you 1:1 upside exposure to increases in the value of the Underlying, subject to the Max Return, if the Ending Value of theLeast Performing Underlying is greater than its Starting Value. If the Ending Value of the Least Performing Underlying is equal to or less than its Starting Value but greater than or equal to its Threshold Value, you will receive the principal amount of your Notes at maturity. However, if the Ending Value of the Least Performing Underlying is less than its Threshold Value, there is leveraged exposure to declines in the Least Performing Underlying, beyond a 15% decline, and you will lose some or all of your investment in the Notes. Any payments on the Notes will be calculated based on \$1,000 in principal amount of Notes and will depend on the performance of the Underlyings, subject to our and BAC's credit risk.

Issuer:	BofA Finance		
Guarantor:	BAC		
Denominations:	The Notes will be issued in minimum denominations of \$1,000 and whole multiples of \$1,000 in excess thereof.		
Term:	Approximately 2 years.		
Underlyings:	The iShares [®] MSCI EAFE ETF (Bloomberg symbol: "EFA") and the iShares [®] MSCI Emerging Markets ETF (Bloomberg symbol: "EEM").		
Pricing Date*:	November 17, 2020		
Issue Date*:	November 20, 2020		
Valuation Date*:	November 17, 2022, subject to postponement as described under "Description of the Notes—Certain Terms of the Notes—Events Relating to Calculation Days" in the accompanying product supplement.		
Maturity Date*:	November 22, 2022		
Starting Value:	With respect to each Underlying, its Closing Market Price on the pricing date.		
Ending Value:	With respect to each Underlying, its Closing Market Price on the Valuation Date, as determined by the calculation agent.		
Price Multiplier:	With respect to each Underlying, 1, subject to adjustment for certain events as described in "Description of the Notes — Anti-Dilution and Discontinuance Adjustments Relating to ETFs" beginning on page PS-27 of the accompanying product supplement.		
Max Return:	At least \$1,420.00 per Note, which represents a return of at least 42.00% over the principal amount. The actual Max Return will be determined on the pricing date.		
Threshold Value:	With respect to each Underlying, 85% of its Starting Value.		
Threshold Rate:	The quotient of the Starting Value of the Least Performing Underlying divided by its Threshold Value (expressed as a percentage), which equals approximately 117.647%.		
Redemption Amount:	The Redemption Amount per \$1,000 in principal amount of Notes will be:		
	a) If the Ending Value of the Least Performing Underlying is greater than its Starting Value:		
	\$1,000 + (\$1,000 × Least Performing Underlying), subject to the Max Return; or		
	b) If the Ending Value of the Least Performing Underlying is equal to or less than its Starting Value but greater than or equal to its Threshold Value:		
	\$1,000; or		
	c) If the Ending Value of the Least Performing Underlying is less than its Threshold Value:		



	\$1,000 - \$1,000 × Threshold Rate × Threshold Value of the Ending Value of the Least Performing Underlying Underlying Underlying Starting Value of the Least Performing Underlying		
	In this case, the Redemption Amount will be less than the principal amount and you could lose up to 100% of your principal amount.		
Calculation Agent:	BofA Securities, Inc. ("BofAS"), an affiliate of BofA Finance.		
Selling Agent:	BofAS		
CUSIP:	09709T2K6		
Underlying Return:	With respect to each Underlying, (Ending Value – Starting Value) Starting Value		
Least Performing Underlying:	The Underlying with the lowest Underlying return.		
Events of Default and Acceleration:	If an Event of Default, as defined in the senior indenture relating to the Notes and in the section entitled "Description of Debt Securities—Events of Default and Rights of Acceleration" beginning on page 22 of the accompanying prospectus, with respect to the Notes occurs and is continuing, the amount payable to a holder of the Notes upon any acceleration permitted under the senior indenture will be equal to the amount described under the caption "Redemption Amount" above, calculated as though the date of acceleration were the Maturity Date of the Notes and as though the Valuation Date were the third trading day prior to the date of acceleration. In case of a default in the payment of the Notes, whether at their maturity or upon acceleration, the Notes will not bear a default interest rate.		
*Subject to change.			

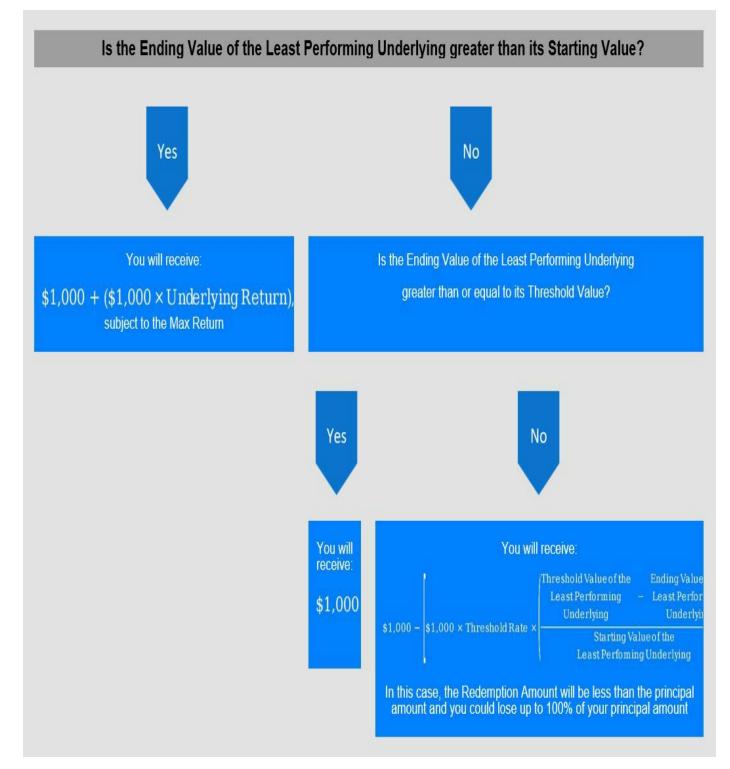
Any payments on the Notes depend on the credit risk of BofA Finance, as Issuer, and BAC, as Guarantor, and on the performance of the Underlyings. The economic terms of the Notes are based on BAC's internal funding rate, which is the rate it would pay to borrow funds through the issuance of market-linked notes, and the economic terms of certain related hedging arrangements BAC's affiliates enter into. BAC's internal funding rate is typically lower than the rate it would pay when it issues conventional fixed or floating rate debt securities. This difference in funding rate, as well as the underwriting discount and the hedging related charges described below (see "Risk Factors" beginning on page PS-1.Select All:Ctrl-a 2.Update:F9), will reduce the economic terms of the Notes as of the pricing date.

The initial estimated value range of the Notes is set forth on the cover page of this pricing supplement. The final pricing supplement will set forth the initial estimated value of the Notes as of the pricing date. For more information about the initial estimated value and the structuring of the Notes, see "Risk Factors" beginning on page PS-1.Select All:Ctrl-a 2.Update:F9 and "Structuring the Notes" on page PS-1.Select All:Ctrl-a 2.Update:F9.



Redemption Amount Determination

On the Maturity Date, you will receive a cash payment per \$1,000 in principal amount of Notes determined as follows:



All payments described above are subject to the credit risk of BofA Finance, as issuer, and BAC, as guarantor.



Hypothetical Payout Profile and Examples of Payments at Maturity

Capped Buffered Return Notes Table

The following table, graph and Redemption Amount Calculation Examples are for purposes of illustration only. They are based on **hypothetical** values and show **hypothetical** returns on the Notes. They illustrate the calculation of the Redemption Amount and the return on the Notes based on a hypothetical Starting Value of 100 for the Least Performing Underlying, a hypothetical Threshold Value of 85 for the Least Performing Underlying, the Threshold Rate of 117.647%, a Max Return of \$1,420.00 per Note and a range of hypothetical Ending Values of the Least Performing Underlying. The actual amount you receive and the resulting return will depend on the actual Starting Values, Threshold Values, and Ending Values of the Underlyings, the actual Max Return, and whether you hold the Notes to maturity. The following examples do not take into account any tax consequences from investing in the Notes.

For recent actual prices of the Underlyings, see "The Underlyings" section below. The Ending Value of each Underlying will not include any income generated by dividends paid on the stocks represented by that Underlying, which you would otherwise be entitled to receive if you invested in those stocks directly. In addition, all payments on the Notes are subject to Issuer and Guarantor credit risk.

160.00 60.00% \$1,42.00 42.00% 150.00 50.00% \$1,420.00 42.00% 142.00 42.00% \$1,420.00 ² 42.00% 140.00 40.00% \$1,400.00 ² 42.00% 140.00 40.00% \$1,400.00 ² 42.00% 140.00 40.00% \$1,400.00 ² 40.00% 130.00 30.00% \$1,300.00 30.00% 120.00 20.00% \$1,000.00 30.00% 100.01 10.00% \$1,000.00 30.00% 100.00 5.00% \$1,000.00 30.00% 100.00 ³ 0.00% \$1,000.00 30.00% 100.00 ³ 0.00% \$1,000.00 30.00% 100.00 ³ 0.00% \$1,000.00 30.00% 100.00 ³ 10.00% \$1,000.00 30.00% 100.00 ³ 10.00% \$1,000.00 30.00% 100.00 ⁴ 16.00% \$1,000.00 30.00% 100.00 ⁴ 16.00% \$882.4 1.17%	Ending Value of the Least Performing Underlying	Underlying Return of the Least Performing Underlying	Redemption Amount per Note ⁽¹⁾	Return on the Notes
142.0042.00%\$1,420.0(2)42.00%140.0040.00%\$1,400.0040.00%130.0030.00%\$1,300.0030.00%120.0020.00%\$1,200.0020.00%100.0010.00%\$1,100.0010.00%100.005.00%\$1,050.005.00%100.002.00%\$1,020.002.00%100.000.00%\$1,020.002.00%100.000.00%\$1,00.000.00%100.000.00%\$1,00.000.00%100.000.00%\$1,00.000.00%100.000.00%\$1,00.000.00%100.000.00%\$1,00.000.00%100.000.00%\$1,00.000.00%100.000.00%\$1,00.000.00%100.000.00%\$1,00.000.00%100.000.00%\$1,00.000.00%100.000.00%\$1,00.000.00%100.000.00%\$1,00.000.00%100.000.00%\$1,00.000.00%100.000.00%\$1,00.000.00%100.000.00%\$1,00.000.00%100.000.00%\$1,00.00\$1,00.00100.000.00%\$1,00.00\$1,00.00100.000.00%\$1,00.00\$1,00.00100.000.00%\$1,00.00\$1,00.00100.000.00%\$1,00.00\$1,00.00100.000.00%\$1,00.00\$1,00.00100.000.00%\$1,00.00\$1,00.00<	160.00	60.00%	\$1,420.00	42.000%
Automatical Automatical Automatical 140.00 40.00% \$1,40.00 40.00% 130.00 30.00% \$1,30.00 30.00% 110.00 20.00% \$1,20.00 20.00% 110.00 10.00% \$1,00.00 20.00% 110.00 10.00% \$1,00.00 0.00% 110.00 0.00% \$1,00.00 0.00% 100.00 ⁽³⁾ 5.00% \$1,00.00 0.00% 100.00 ⁽³⁾ 0.00% \$1,00.00 0.00% 100.00 ⁽³⁾ 0.00% \$1,00.00 0.00% 100.00 ⁽³⁾ -1.00% \$1,00.00 0.00% \$1,00.00 0.00% \$1,00.00 0.00% \$1,00.01 -1.00% \$1,00.00 0.00% \$1,00.02 51,00.00 0.00% \$1,00.00 0.00% \$1,00.01 -1.00% \$1,00.00 0.00% \$1,00.00 \$1,00.00 \$1,00.00 \$1,00.00 \$1,00.00 \$1,00.00 \$1,00.00 \$1,00.00 \$1,00.00 \$1,00.00	150.00	50.00%	\$1,420.00	42.000%
130.0030.00%\$1,00.0030.00%120.0020.00%\$1,200.0020.00%110.0010.00%\$1,100.0010.00%105.005.00%\$1,050.005.00%102.002.00%\$1,020.002.00%100.00 ³ 0.00%\$1,000.000.00%100.00 ³ -10.00%\$1,000.000.00%100.00 ³ -10.00%\$1,000.000.00%100.00-10.00%\$1,000.000.00%100.00-10.00%\$1,000.000.00%100.00-10.00%\$1,000.000.00%100.00-10.00%\$1,000.000.00%100.00-10.00%\$1,000.000.00%100.00-10.00%\$1,000.000.00%100.00-10.00%\$1,000.000.00%100.00-10.00%\$1,000.000.00%100.00-10.00%\$1,000.000.00%100.00-10.00%\$1,000.000.00%100.00-10.00%\$1,000.000.00%100.00-10.00%\$1,000.000.00%100.00-10.00%\$1,000.000.00%100.00-10.00%\$1,000.00\$1,000.00100.00-10.00%\$1,000.00\$1,000.00100.00-10.00%\$1,000.00\$1,000.00100.00-10.00%\$1,000.00\$1,000.00100.00-10.00%\$1,000.00\$1,000.00100.00-10.00%\$1,000.00\$1,000.00100.00-10.00%\$1,000.00\$1,000.00 </td <td>142.00</td> <td>42.00%</td> <td>\$1,420.00⁽²⁾</td> <td>42.000%</td>	142.00	42.00%	\$1,420.00 ⁽²⁾	42.000%
120.0020.00%\$1,00.0020.00%110.0010.00%\$1,100.0010.00%105.005.00%\$1,05.005.00%102.002.00%\$1,02.002.00%100.00 ³)0.00%\$1,000.000.00%9.000-10.00%\$1,000.000.00%6.000-10.00%\$1,000.000.00%85.00 ⁴)-15.00%\$1,000.000.00%6.000-10.00%\$1,000.000.00%9.000-10.00%\$1,000.000.00%9.001-15.00%\$1,000.000.00%9.002-11.00%\$98.24-1.176%9.003-20.00%\$941.18-5.82%9.004-30.00%\$23.53-17.64%9.005-50.00%\$588.2441.176%	140.00	40.00%	\$1,400.00	40.000%
110.00 10.00% \$1,00.00 10.00% 105.00 5.00% \$1,05.00 5.00% 102.00 2.00% \$1,02.00 2.00% 100.00 ³) 0.00% \$1,00.00 0.00% 90.00 -10.00% \$1,00.00 0.00% 85.00 ⁴) -15.00% \$1,00.00 0.00% 10.00% \$1,00.00 0.00% \$1,00.00 85.00 ⁴) -16.00% \$1,00.00 0.00% 10.00% \$1,00.00 0.00% \$1,00.00 10.00% \$1,00.00 0.00% \$1,00.00 10.00% \$1,00.00 \$1,00.00 \$1,00.00 10.00% \$1,00.00 \$1,00.00 \$1,00.00 10.00% \$1,00.00 \$1,00.00 \$1,00.00 10.00% \$1,00.00 \$1,00.00 \$1,00.00 10.00% \$1,00.00 \$1,00.00 \$1,00.00 10.00% \$1,00.00 \$1,00.00 \$1,00.00 10.00% \$2,00% \$1,00.00 \$1,00.00 10	130.00	30.00%	\$1,300.00	30.000%
105.00 5.00% \$1,05.00 5.00% 102.00 2.00% \$1,02.00 2.00% 100.00 ⁽³⁾ 0.00% \$1,000.00 0.000% 90.00 -10.00% \$1,000.00 0.000% 61.00% \$1,000.00 0.000% 0.000% 61.00% \$1,000.00 0.000% 0.000% 61.00% \$1,000.00 0.000% 0.000% 61.00% \$1,000.00 0.000% 0.000% 61.00% \$1,000.00 0.000% 0.000% 61.00% \$1,000.00 0.000% 0.000% 61.00% \$1,000.00 \$1,000.00 0.000% 61.00% \$1,000.00 \$1,000.00 \$1,000.00 61.00% \$1,000.00 \$1,000.00 \$1,000.00 61.00% \$28,824 \$1,176% \$1,000.00 61.00% \$588,24 \$1,176% \$1,176%	120.00	20.00%	\$1,200.00	20.000%
102.00 2.00% \$1,02.00 2.00% 100.00 ⁽³⁾ 0.00% \$1,000.00 0.000% 90.00 -10.00% \$1,000.00 0.000% 61.00% \$1,000.00 0.000% 0.000% 85.00 ⁽⁴⁾ -15.00% \$1,000.00 0.000% 61.00% \$988.24 -1.176% -1.176% 61.00% \$941.18 -5.82% -5.82% 61.00% \$30.00% \$823.53 -17.64% 61.00% \$588.24 41.176% -11.16%	110.00	10.00%	\$1,100.00	10.000%
100.00 ³ 0.00% \$1,00.00 0.00% 90.00 -10.00% \$1,00.00 0.00% 85.00 ⁴ -15.00% \$1,000.00 0.000% 64.00 -16.00% \$1,000.00 0.000% 65.00 ⁴ -16.00% \$988.24 -1.176% 66.00 -20.00% \$941.18 -5.82% 67.000 -30.00% \$823.53 -17.64% 67.000 -50.00% \$588.24 -41.176%	105.00	5.00%	\$1,050.00	5.000%
No.001 No.002 No.002<	102.00	2.00%	\$1,020.00	2.000%
h h	100.00 ⁽³⁾	0.00%	\$1,000.00	0.000%
1.176% 1.176% 84.00 -16.00% \$988.24 -1.176% 80.00 -20.00% \$941.18 -5.882% 70.00 -30.00% \$823.53 -17.647% 50.00 -50.00% \$588.24 -41.176%	90.00	-10.00%	\$1,000.00	0.000%
80.00 -20.00% \$941.18 -5.882% 70.00 -30.00% \$823.53 -17.647% 50.00 -50.00% \$588.24 -41.176%	85.00 ⁽⁴⁾	-15.00%	\$1,000.00	0.000%
70.00 -30.00% \$823.53 -17.647% 50.00 -50.00% \$588.24 -41.176%	84.00	-16.00%	\$988.24	-1.176%
50.00 -50.00% \$588.24 -41.176%	80.00	-20.00%	\$941.18	-5.882%
	70.00	-30.00%	\$823.53	-17.647%
0.00 -100.00% \$0.00 -100.00%	50.00	-50.00%	\$588.24	-41.176%
	0.00	-100.00%	\$0.00	-100.000%

(1) The Redemption Amount per Note has been rounded to 2 decimal places.

(2) The Redemption Amount per Note cannot exceed the Max Return

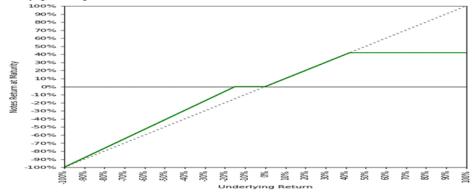
(3) The hypothetical Starting Value of 100 used in these examples has been chosen for illustrative purposes only and does not represent a likely Starting Value of any Underlying.

(4) This is the hypothetical Threshold Value of the Least Performing Underlying.



Hypothetical Payout Profile and Examples of Payments at Maturity

This graph reflects the return on the Notes based on the Threshold Value of 85% of the Starting Value of the Least Performing Underlying, the Threshold Rate of approximately 117.647% and the Max Return of at least \$1,420.00 per Note. The green line reflects the return on the Notes, while the dotted gray line reflects the returns of a direct investment in the Least Performing Underlying, excluding dividends.



This graph has been prepared for purposes of illustration only.

Redemption Amount Calculation Examples

Example 1

The Ending Value of the Least Performing Underlying is 145.00, or 145.00% of its Starting Value: Starting Value of the Least Performing Underlying: 100.00 Ending Value of the Least Performing Underlying: 145.00

\$1,000 + \$1,000 × [145 - 100] \$1,450.00, however, because the Redemption Amount cannot exceed the Max Return,

the Redemption Amount per \$1,000 in principal amount of the Notes will be \$1,420.00

Example 2

100

The Ending Value of the Least Performing Underlying is 102.00, or 102.00% of its Starting Value: Starting Value of the Least Performing Underlying: 100.00 Ending Value of the Least Performing Underlying: 102.00

 $(102 - 100) \times (102 - 100)$ = \$1,020.00 Redemption Amount per \$1,000 in principal amount of the Notes 100

Example 3

The Ending Value of the Least Performing Underlying is 92.00, or 92.00% of its Starting Value:

Starting Value of the Least Performing Underlying: 100.00 Threshold Value of the Least Performing Underlying: 85.00 Ending Value of the Least Performing Underlying: 92.00

\$1,000.00 Redemption Amount per \$1,000 in principal amount of the Notes, since the Ending Value of the Least Performing Underlying is less than the Starting Value but greater than or equal to its Threshold Value



Capped Buffered Return Notes Linked to the Least Performing of the iShares[®] MSCI EAFE ETF and the iShares[®] MSCI Emerging Markets ETF

Example 4 The Ending Value of the Least Performing Underlying is 50.00, o	or 50.00% of its Starting Value:
Starting Value of the Least Performing Underlying:	100.00
Threshold Value of the Least Performing Underlying:	85.00
Ending Value of the Least Performing Underlying:	50.00
$1,000 - \left[1,000 \times \text{Threshold Rate} \times \left(\frac{85 - 50}{100}\right)\right] = \text{approx}$	cimately \$588.24 Redemption Amount per \$1,000 in principal amount of the Notes



Risk Factors

Your investment in the Notes entails significant risks, many of which differ from those of a conventional debt security. Your decision to purchase the Notes should be made only after carefully considering the risks of an investment in the Notes, including those discussed below, with your advisors in light of your particular circumstances. The Notes are not an appropriate investment for you if you are not knowledgeable about significant elements of the Notes or financial matters in general. You should carefully review the more detailed explanation of risks relating to the Notes in the "Risk Factors" sections beginning on page PS-5 of the accompanying product supplement, page S-5 of the accompanying prospectus, each as identified on page PS-1. Select All:Ctrl-a 2.Update:F9 below.

Structure-related Risks

- Your investment may result in a loss; there is no guaranteed return of principal. There is no fixed principal repayment amount on the Notes at maturity. If the Ending Value of any Underlying is less than its Threshold Value, at maturity, you will lose approximately 1.17647% of the principal amount for each 1% that the Ending Value of the Least Performing Underlying is less than its Threshold Value. In that case, you will lose some or all of your investment in the Notes.
- . The return on the Notes will be limited to the Max Return. The return on the Notes will not exceed the Max Return, regardless of the performance of the Underlying.
- The Notes do not bear interest. Unlike a conventional debt security, no interest payments will be paid over the term of the Notes, regardless of the extent to which the Ending Value of the Least
 Performing Underlying exceeds its Starting Value or Threshold Value.
- Your return on the Notes may be less than the yield on a conventional debt security of comparable maturity. Any return that you receive on the Notes may be less than the return you would earn if you purchased a conventional debt security with the same Maturity Date. As a result, your investment in the Notes may not reflect the full opportunity cost to you when you consider factors, such as inflation, that affect the time value of money.
- The Redemption Amount will not reflect changes in the prices of the Underlyings other than on the Valuation Date. Changes in the prices of the Underlyings during the term of the Notes other than on the Valuation Date will not be reflected in the calculation of the Redemption Amount. No other prices of the Underlyings will be taken into account. Notwithstanding the foregoing, investors should generally be aware of the performance of the Underlyings while holding the Notes. As a result, you will receive less than the principal amount at maturity even if the price of each Underlying has increased at certain times during the term of the Notes before the Least Performing Underlying decreases to a price on the Valuation Date that is less than its Threshold Value.
- Because the Notes are linked to the least performing (and not the average performance) of the Underlyings, you may not receive any return on the Notes and may lose some or all of your principal amount even if the Ending Value of one Underlying is greater than or equal to its Threshold Value. Your Notes are linked to the least performing of the Underlyings, and a change in the price of one Underlying may not correlate with changes in the price of the other Underlying(s). The Notes are not linked to a basket composed of the Underlyings, where the depreciation in the price of one Underlying could be offset to some extent by the appreciation in the price of the other Underlying(s). In the case of the Notes, the individual performance of each Underlying would not be combined, and the depreciation in the price of one Underlying value of an Underlying is at or above its Threshold Value, you will lose some or all portion of your principal if the Ending Value of the Least Performing Underlying is below its Threshold Value.
- Any payments on the Notes are subject to our credit risk and the credit risk of the Guarantor, and any actual or perceived changes in our or the Guarantor's creditworthiness are expected to
 affect the value of the Notes. The Notes are our senior unsecured debt securities. Any payment on the Notes will be fully and unconditionally guaranteed by the Guarantor. The Notes are not guaranteed by
 any entity other than the Guarantor. As a result, your receipt of the Redemption Amount at maturity will be dependent upon our ability and the ability of the Guarantor to repay our respective obligations
 under the Notes on the Maturity Date, regardless of the Ending Value of the Least Performing Underlying as compared to its Starting Value.

In addition, our credit ratings and the credit ratings of the Guarantor are assessments by ratings agencies of our respective abilities to pay our obligations. Consequently, our or the Guarantor's perceived creditworthiness and actual or anticipated decreases in our or the Guarantor's credit ratings or increases in the spread between the yield on our respective securities and the yield on U.S. Treasury securities (the "credit spread") prior to the Maturity Date may adversely affect the market value of the Notes. However, because your return on the Notes depends upon factors in addition to our ability and the ability of the Guarantor to pay our respective obligations, such as the prices of the Underlyings, an improvement in our or the Guarantor's credit ratings will not reduce the other investment risks related to the Notes.

• We are a finance subsidiary and, as such, have no independent assets, operations, or revenues. We are a finance subsidiary of the Guarantor, have no operations other than those related to the issuance, administration and repayment of our debt securities that are guaranteed by the Guarantor, and are dependent upon the Guarantor and/or its other subsidiaries to meet our obligations under the Notes in the ordinary course. Therefore, our ability to make payments on the Notes may be limited.

Valuation- and Market-related Risks



- The public offering price you pay for the Notes will exceed their initial estimated value. The range of initial estimated values of the Notes that is provided on the cover page of this preliminary pricing supplement, and the initial estimated value as of the pricing date that will be provided in the final pricing supplement, are each estimates only, determined as of a particular point in time by reference to our and our affiliates' pricing models. These pricing models consider certain assumptions and variables, including our credit spreads and those of the Guarantor, the Guarantor's internal funding rate, mid-market terms on hedging transactions, expectations on interest rates, dividends and volatility, price-sensitivity analysis, and the expected term of the Notes. These pricing models rely in part on certain forecasts about future events, which may prove to be incorrect. If you attempt to sell the Notes prior to maturity, their market value may be lower than the price you paid for them and lower than their initial estimated value. This is due to, among other things, changes in the prices of the Underlyings, changes in the Guarantor's internal funding rate, and the inclusion in the public offering price of the underwriting discount and the hedging related charges, all as further described in "Structuring the Notes" below. These factors, together with various credit, market and economic factors over the term of the Notes, are expected to reduce the price at which you may be able to sell the Notes in any secondary market and will affect the value of the Notes in complex and unpredictable ways.
- The initial estimated value does not represent a minimum or maximum price at which we, BAC, BofAS or any of our other affiliates would be willing to purchase your Notes in any secondary market (if any exists) at any time. The value of your Notes at any time after issuance will vary based on many factors that cannot be predicted with accuracy, including the performance of the Underlyings, our and BAC's creditworthiness and changes in market conditions.
- We cannot assure you that a trading market for your Notes will ever develop or be maintained. We will not list the Notes on any securities exchange. We cannot predict how the Notes will trade in any secondary market or whether that market will be liquid or illiquid.

Conflict-related Risks

Trading and hedging activities by us, the Guarantor and any of our other affiliates, including BofAS, may create conflicts of interest with you and may affect your return on the Notes and their market value. We, the Guarantor or one or more of our other affiliates, including BofAS, may buy or sell shares of the Underlyings or the securities held by or included in the Underlyings, or futures or options contracts or exchange traded instruments on the Underlyings or those securities, or other instruments whose value is derived from the Underlyings, except to the extent that BAC's common stock may be included in the Underlyings, we, the Guarantor and our other affiliates, including BofAS, may the securities represented by the Underlyings, and have not verified any disclosure made by any other company. We, the Guarantor or one or more of our other affiliates, including BofAS, may present a conflict of interest between your interest in the Notes and the interests we, the Guarantor and our other affiliates, including BofAS, may execute such purchases or sales for our own or their own accounts, for business reasons, or in connection with hedging our obligations under the Notes. These transactions may present a conflict of interest between your interest in the Notes and the interests we, the Guarantor and our other affiliates, including BofAS, may have in our or their proprietary accounts, in facilitating transactions, including block trades, for our or their other customers, and in accounts under our or their management. These transactions may adversely affect the price of the Underlyings in a manner that could be adverse to your investment in the Notes. On or before the pricing date, any purchases or sales by us, the Guarantor or our other affiliates, including BofAS or others on our or their behalf (including those for the purpose of hedging some or all of our anticipated exposure in connection with the Notes), may affect the price of the Underlyings in a manner that could be adverse to your investment in the Note

We, the Guarantor or one or more of our other affiliates, including BofAS, also expect to engage in hedging activities that could affect the price of the Underlyings on the pricing date. In addition, these hedging activities, including the unwinding of a hedge, may decrease the market value of your Notes prior to maturity, and may affect the amounts to be paid on the Notes. We, the Guarantor or one or more of our other affiliates, including BofAS, may purchase or otherwise acquire a long or short position in the Notes and may hold or resell the Notes. For example, BofAS may enter into these transactions in connection with any market making activities in which it engages. We cannot assure you that these activities will not adversely affect the price of the Underlyings, the market value of your Notes prior to maturity or the amounts payable on the Notes.

• There may be potential conflicts of interest involving the calculation agent, which is an affiliate of ours. We have the right to appoint and remove the calculation agent. One of our affiliates will be the calculation agent for the Notes and, as such, will make a variety of determinations relating to the Notes, including the amounts that will be paid on the Notes. Under some circumstances, these duties could result in a conflict of interest between its status as our affiliate and its responsibilities as calculation agent.

Market Measure-related Risks

The Notes are subject to risks associated with foreign securities markets. The EEM's and EFA's underlying indices (the "Underlying Indices") tracks the value of certain foreign equity securities. You should be aware that investments in securities linked to the value of foreign equity securities involve particular risks. The foreign securities markets comprising the Underlying Indicese may have less liquidity and may be more volatile than U.S. or other securities markets and market developments may affect foreign markets differently from U.S. or other securities markets, as well as cross-shareholdings in foreign companies, may affect trading prices and volumes in these markets. Also, there is generally less publicly available information about foreign companies than about those U.S. companies that are subject to the reporting requirements of the U.S. Securities and Exchange Commission, and foreign companies are subject to accounting, auditing and financial reporting standards and requirements that differ from those applicable to U.S. reporting companies.

Prices of securities in foreign countries are subject to political, economic, financial and social factors that apply in those geographical regions. These factors, which could negatively affect those securities markets, include the possibility of recent or future changes in a foreign government's



economic and fiscal policies, the possible imposition of, or changes in, currency exchange laws or other laws or restrictions applicable to foreign companies or investments in foreign equity securities and the possibility of fluctuations in the rate of exchange between currencies, the possibility of outbreaks of hostility and political instability and the possibility of natural disaster or adverse public health developments in the region. Moreover, foreign economies may differ favorably or unfavorably from the U.S. economy in important respects such as growth of gross national product, rate of inflation, capital reinvestment, resources and self-sufficiency.

- An investment in the Notes is subject to foreign currency exchange risk. The value of each Underlying will fluctuate based upon its net asset value, which will in turn depend in part upon changes in the value of the currencies in which the stocks held by that Underlying are traded. Accordingly, investors in the Notes will be exposed to currency exchange rate risk with respect to each of the currencies in which the stocks held by that Underlying are traded. Accordingly, investors in the Notes will be exposed to currency exchange rate risk with respect to each of the currencies in which the stocks held by the respective Underlyings are traded. Accordingly, investor's net exposure will depend on the extent to which these currencies strengthen or weaken against the U.S. dollar. If the dollar strengthens against these currencies, the net asset value of the applicable Underlying will be adversely affected and the price of that Underlying may decrease.
- The anti-dilution adjustments will be limited. The calculation agent may adjust the Price Multiplier of each of the Underlyings and other terms of the Notes to reflect certain corporate actions by the Underlyings, as described in the section "Description of the Notes—Anti-Dilution and Discontinuance Adjustments Relating to ETFs" in the accompanying product supplement. The calculation agent will not be required to make an adjustment for every event that may affect the Underlyings and will have broad discretion to determine whether and to what extent an adjustment is required.
- The sponsor or investment advisor of an Underlying may adjust that Underlying in a way that affects its prices, and the sponsor or investment advisor has no obligation to consider your interests. The sponsor or investment advisor of an Underlying can add, delete, or substitute the components included in that Underlying or make other methodological changes that could change its price. Any of these actions could adversely affect the value of your Notes.
- The performance of an Underlying may not correlate with the performance of its underlying index as well as the net asset value per share of the Underlying, especially during periods of market volatility. The performance of an Underlying and that of its underlying index generally will vary due to, for example, transaction costs, management fees, certain corporate actions, and timing variances. Moreover, it is also possible that the performance of an Underlying may not fully replicate or may, in certain circumstances, diverge significantly from the performance of its underlying index. This could be due to, for example, the Underlying not holding all or substantially all of the underlying assets included in its underlying index and/or holding assets that are not included in its underlying index, the temporary unavailability of certain securities in the secondary market, the performance of any derivative instruments held by the Underlying, differences in trading hours between the Underlying (or the underlying assets held by the Underlying are traded on a securities exchange and are subject to market supply and investor demand, the market price of one share of the Underlying may trade at, above, or below its net asset value per share. Ouring periods of market volatility, securities held by an Underlying may be unavailable in the secondary market, market participants to trade shares of the Underlying. Further, market volatility may adversely affect, sometimes materially, the prices at which market participants are willing to buy and sell shares of the Underlying. As a result, under these circumstances, the market value of shares of the Underlying may vary substantially from the net asset value per share of the Underlying may vary substantially from the net asset value per share of the Underlying may vary substantially. The performance is allor the underlying may vary substantially in the net asset value per share of the Underlying may vary substantially in the net asset value per share of the Underlying may be adv

Tax-related Risks

• The U.S. federal income tax consequences of an investment in the Notes are uncertain, and may be adverse to a holder of the Notes. No statutory, judicial, or administrative authority directly addresses the characterization of the Notes or securities similar to the Notes for U.S. federal income tax purposes. As a result, significant aspects of the U.S. federal income tax consequences of an investment in the Notes are not certain. Under the terms of the Notes, you will have agreed with us to treat the Notes as single financial contracts, as described below under "U.S. Federal Income Tax Summary—General." If the Internal Revenue Service (the "IRS") were successful in asserting an alternative characterization for the Notes, the timing and character of gain or loss with respect to the Notes may differ. No ruling will be requested from the IRS with respect to the Notes and no assurance can be given that the IRS will agree with the section entitled "U.S. Federal Income Tax Summary." You are urged to consult with your own tax advisor regarding all aspects of the U.S. federal income tax consequences of investing in the Notes.



The Underlyings

All disclosures contained in this pricing supplement regarding the Underlyings, including, without limitation, their make-up, method of calculation, and changes in their components, have been derived from publicly available sources. The information reflects the policies of, and is subject to change by, BlackRock Fund Advisors, the investment advisor of the EFA and the EEM. We refer to BFA as the "Investment Advisor". The Investment Advisor, which licenses the copyright and all other rights to the Underlyings, has no obligation to continue to publish, and may discontinue publication of, the Underlyings. The consequences of the Investment Advisor discontinuing publication of the applicable Underlying are discussed in "Description of the Notes — Anti-Dilution and Discontinuance Adjustments Relating to ETFs — Discontinuance of an ETF" in the accompanying product supplement. None of us, the Guarantor, the calculation agent, or BofAS accepts any responsibility for the calculation, maintenance or publication of any Underlying or any successor underlying. None of us, the Guarantor, BofAS or any of our other affiliates makes any representation to you as to the future performance of the Underlyings. You should make your own investigation into the Underlyings.

The iShares[®] MSCI EAFE ETF

The EFA seeks investment results that correspond generally to the price and yield performance, before fees and expenses, of its Underlying Index. The EFA typically earns income dividends from securities included in the Underlying. These amounts, net of expenses and taxes (if applicable), are passed along to the EFA's shareholders as "ordinary income." In addition, the EFA realizes capital gains or losses whenever it sells securities. Net long-term capital gains are distributed to shareholders as "capital gain distributions." However, because the Notes are linked only to the share price of the EFA, you will not be entitled to receive income, dividend, or capital gain distributions from the EFA or any equivalent payments. The shares of the iShares[®] MSCI EAFE ETF trade on the NYSE Arca under the symbol "EFA".

The shares of the EFA are registered under the Securities Exchange Act of 1934, as amended (the "Exchange Act"). Accordingly, information filed with the SEC relating to the EFA, including its periodic financial reports, may be found on the SEC website.

The Underlying Index

The Underlying Index is intended to measure equity market performance in developed market countries, excluding the U.S. and Canada. The Underlying Index is a free float-adjusted market capitalization equity index with a base date of December 31, 1969 and an initial value of 100. The Underlying Index is calculated daily in U.S. dollars and published in real time every 60 seconds during market trading hours.

The Underlying Index is part of the MSCI Regional Equity Indices series and is an MSCI Global Investable Market Index, which is a family within the MSCI International Equity Indices.

As of the close of business on September 21, 2018, MSCI and S&P Dow Jones Indices LLC updated the Global Industry Classification Sector ("GICS") structure. Among other things, the update broadened the Telecommunications Services sector and renamed it the Communication Services sector. The renamed sector includes the previously existing Telecommunication Services Industry group, as well as the Media Industry group, which was moved from the Consumer Discretionary sector and renamed the Media & Entertainment Industry group. The Media & Entertainment Industry group ontains three industries: Media, Entertainment and Interactive Media & Services. The Media industry contains the Advertising, Broadcasting, Cable & Satellite and Publishing sub-industries. The Entertainment industry contains the Movies & Entertainment sub-industry (which includes online entertainment streaming companies in addition to companies previously classified in such industry prior to September 21, 2018) and the Interactive Home Entertainment Sub-industry (which includes companies previously classified in the Home Entertainment Software sub-industry prior to September 21, 2018 (when the Home Entertainment Software sub-industry and sub-industry in the Information Technology sector), as well as producers of interactive gaming products, including mobile gaming applications). The Interactive Media & Services industry and sub-industry includes companies engaged in content and information creation or distribution through proprietary platforms, where revenues are derived primarily through pay-per-click advertisements, and includes search engines, social media and networking Platforms, online classified semi-annual index review.

The Country Indices

Each country's index included in an MSCI Index is referred to as a "Country Index." Under the MSCI methodology, each Country Index is an "MSCI Global Standard Index." The components of each Country Index used to be selected by the index sponsor from among the universe of securities eligible for inclusion in the relevant Country Index so as to target an 85% free float-adjusted market representation level within each of a number of industry groups, subject to adjustments to (i) provide for sufficient liquidity, (ii) reflect foreign investment restrictions (only those securities that can be held by non-residents of the country corresponding to the relevant Country Index are included) and (iii) meet certain other investibility criteria. Following a change in the index sponsor's methodology implemented in May 2008, the 85% target is now measured at the level of the country universe of eligible securities rather than the industry group level— so each Country Index will seek to include the securities that represent 85% of the free float-adjusted market capitalization of all securities eligible for inclusion—but will still be subject to liquidity, foreign investment restrictions and other investibility adjustments. The index sponsor defines "free float" as total shares excluding shares held by strategic investors such as governments, corporations, controlling shareholders and management, and shares subject to foreign ownership restrictions.



Calculation of the Country Indices

Each Country Index is a free float-adjusted market capitalization index that is designed to measure the market performance, including price performance, of the equity securities in that country. Each Country Index is calculated in the relevant local currency as well as in U.S. dollars, with price, gross and net returns.

Each component is included in the relevant Country Index at a weight that reflects the ratio of its free float-adjusted market capitalization (i.e., free public float multiplied by price) to the free float-adjusted market capitalization of all the components in that Country Index. The index sponsor defines the free float of a security as the proportion of shares outstanding that is deemed to be available for purchase in the public equity markets by international investors.

Calculation of the MSCI Indices

The performance of an MSCI Index on any given day represents the weighted performance of all of the components included in all of the Country Indices. Each component in an MSCI Index is included at a weight that reflects the ratio of its free float-adjusted market capitalization (i.e., free public float multiplied by price) to the free float-adjusted market capitalization of all the components included in all of the Country Indices.

Maintenance of and Changes to the MSCI Indices

The index sponsor maintains the MSCI Indices with the objective of reflecting, on a timely basis, the evolution of the underlying equity markets and segments. In maintaining the indices, emphasis is also placed on continuity, continuous investibility of the constituents, replicability, index stability and low turnover in the indices.

As part of the changes to the index sponsor's methodology which became effective in May 2008, maintenance of the indices falls into three broad categories:

- semi-annual reviews, which will occur each May and November and will involve a comprehensive reevaluation of the market, the universe of eligible securities and other factors involved in composing the indices;
- quarterly reviews, which will occur each February, May, August and November and will focus on significant changes in the market since the last semi-annual review and on including significant new
 eligible securities (such as IPOs, which were not eligible for earlier inclusion in the indices); and
- ongoing event-related changes, which will generally be reflected in the indices at the time of the event and will include changes resulting from mergers, acquisitions, spin-offs, bankruptcies, reorganizations
 and other similar corporate events.

Based on these reviews, additional components may be added, and current components may be removed, at any time. The index sponsor generally announces all changes resulting from semi-annual reviews, quarterly reviews and ongoing events in advance of their implementation, although in exceptional cases they may be announced during market hours for same or next day implementation.

Neither we nor any of our affiliates, or MLPF&S, accepts any responsibility for the calculation, maintenance, or publication of, or for any error, omission, or disruption in, the MSCI Indices. The index sponsor does not guarantee the accuracy or the completeness of the MSCI Indices or any data included in the MSCI Indices. The index sponsor assumes no liability for any errors, omissions, or disruption in the calculation and dissemination of the MSCI Indices. The index sponsor disclaims all responsibility for any errors or omissions in the calculation and dissemination of the MSCI Indices is applied in determining the amount payable on the Notes at maturity.

Prices and Exchange Rates

Prices

The prices used to calculate the MSCI Indices are the official exchange closing prices or those figures accepted as such. The index sponsor reserves the right to use an alternative pricing source on any given day.

Exchange Rates

The index sponsor uses the closing spot rates published by WM / Reuters at 4:00 p.m., London time. The index sponsor uses WM / Reuters rates for all countries for which it provides indices.

In case WM/Reuters does not provide rates for specific markets on given days (for example Christmas Day and New Year's Day), the previous business day's rates are normally used. The index sponsor independently monitors the exchange rates on all its indices and may, under exceptional

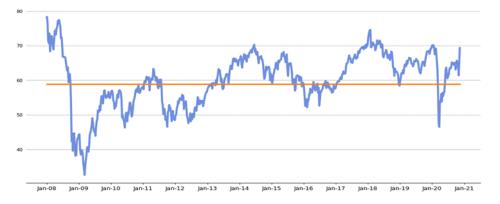


Capped Buffered Return Notes Linked to the Least Performing of the iShares® MSCI EAFE ETF and the iShares® MSCI Emerging Markets ETF

circumstances, elect to use an alternative exchange rate if the WM / Reuters rates are not available, or if the index sponsor determines that the WM / Reuters rates are not reflective of market circumstances for a given currency on a particular day. In such circumstances, an announcement would be sent to clients with the related information. If appropriate, the index sponsor may conduct a consultation with the investment community to gather feedback on the most relevant exchange rate.

Historical Performance of the EFA

The following graph sets forth the daily historical performance of the EFA in the period from January 2, 2008 through November 11, 2020. We obtained this historical data from Bloomberg L.P. We have not independently verified the accuracy or completeness of the information obtained from Bloomberg L.P. The horizontal line in the graph represents the EFA's hypothetical Threshold Value of \$58.93 (rounded to two decimal places), which is 85% of the EFA's hypothetical Starting Value of \$69.33, which was its Closing Market Price on November 11, 2020. The actual Starting Value and Threshold Value will be determined on the pricing date.



This historical data on the EFA is not necessarily indicative of the future performance of the EFA or what the value of the Notes may be. Any historical upward or downward trend in the Closing Market Price of the EFA during any period set forth above is not an indication that the Closing Market Price of the EFA is more or less likely to increase or decrease at any time over the term of the Notes.

Before investing in the Notes, you should consult publicly available sources for the Closing Market Prices and trading pattern of the EFA.



The iShares[®] MSCI Emerging Markets ETF

The shares of the EEM are issued by iShares, Inc., a registered investment company. The EEM seeks investment results that correspond generally to the price and yield performance, before fees and expenses, of the MSCI Emerging Markets Index. The EEM typically earns income dividends from securities included in the EEM. These amounts, net of expenses and taxes (if applicable), are passed along to the EEM's shareholders as "ordinary income." In addition, the EEM realizes capital gains or losses whenever it sells securities. Net long-term capital gains are distributed to shareholders as "capital gain distributions." However, because the Notes are linked only to the share price of the EEM, you will not be entitled to receive income, dividend, or capital gain distributions from the EEM or any equivalent payments. The EEM trades on the NYSE Arca under the ticker symbol "EEM."

The shares of the EEM are registered under the Exchange Act. Accordingly, information filed with the SEC relating to the EEM, including its periodic financial reports, may be found on the SEC website.

As investment adviser, BFA, has overall responsibility for the general management and administration of the EEM. For its investment advisory services to the EEM, BFA is paid a management fee based on the EEM's average daily net assets as follows: 0.75% per annum of net assets of the EEM less than or equal to \$14.0 billion, plus 0.68% per annum of the net assets of the EEM on amounts over \$14.0 billion, up to and including \$28.0 billion, plus 0.61% per annum of the net assets of the EEM on amounts over \$28.0 billion up to and including \$42.0 billion, plus 0.54% per annum of the net assets of the EEM on amounts over \$28.0 billion, plus 0.41% per annum of the net assets of the EEM on amounts over \$28.0 billion, plus 0.41% per annum of the net assets of the EEM on amounts over \$26.0 billion, plus 0.41% per annum of the net assets of the EEM on amounts over \$26.0 billion, plus 0.41% per annum of the net assets of the EEM on amounts over \$26.0 billion, plus 0.41% per annum of the net assets of the EEM on amounts over \$26.0 billion, plus 0.41% per annum of the net assets of the EEM on amounts over \$26.0 billion, plus 0.41% per annum of the net assets of the EEM on amounts over \$26.0 billion, plus 0.41% per annum of the net assets of the EEM on amounts over \$26.0 billion, plus 0.41% per annum of the net assets of the EEM on amounts over \$40.0 billion, plus 0.41% per annum of the net assets of the EEM on amounts over \$40.0 billion, plus 0.41% per annum of the net assets of the EEM on amounts over \$40.0 billion, plus 0.41% per annum of the net assets of the EEM on amounts in excess of \$40.0 billion. As of December 31, 2018, the expense ratio of the EEM was 0.67% per annum.

Investment Objective and Strategy

The EEM seeks to provide investment results that correspond generally to the price and yield performance, before fees and expenses, of publicly traded securities in emerging markets, as represented by the Underlying Index. The EEM's investment objective and the Underlying Index may be changed at any time without shareholder approval. Notwithstanding the EEM's investment objective, the return on your Notes will not reflect any dividends paid on the EEM shares, on the securities purchased by the EEM or on the securities that comprise the Underlying Index.

The return on your Notes is linked to the performance of the iShares[®] MSCI Emerging Markets ETF, and not to the performance of the MSCI Emerging Markets Index on which the EEM is based. Although the EEM seeks results that correspond generally to the performance of the Underlying Index, the EEM follows a strategy of "representative sampling," which means the EEM's holdings do not identically correspond to the holdings and weightings of the Underlying Index, and may significantly diverge from the Underlying Index. Currently, the EEM holds substantially fewer securities than the Underlying Index. Additionally, when the EEM purchases securities not held by the Underlying Index, the EEM may be exposed to additional risks, such as counterparty credit risk or liquidity risk, to which the Underlying Index components are not exposed. Therefore, the EEM will not directly track the performance of the Underlying Index and there may be significant variation between the performance of the EEM and the Underlying Index on which it is based.

Representative Sampling

BFA uses a representative sampling strategy to track the Underlying Index. Representative sampling is an indexing strategy that involves investing in a representative sample of securities that collectively has an investment profile similar to that of the Underlying Index. The securities selected are expected to have, in the aggregate, investment characteristics (based on factors such as market capitalization and industry weightings), fundamental characteristics (such as return variability and yield) and liquidity measures similar to those of the Underlying Index. The EEM may or may not hold all of the securities that are included in the Underlying Index.

The EEM generally invests at least 90% of its assets in the securities of the Underlying Index and in American Depositary Receipts or Global Depositary Receipts representing securities of the Underlying Index. The EEM may invest the remainder of its assets in securities, including securities that are not in the Underlying Index, but which BFA believes will help the EEM track the Underlying Index, and futures contracts, options on futures contracts, obter types of options and swaps related to the Underlying Index, as well as cash and cash equivalents, including shares of money market funds affiliated with BFA or its affiliates. BFA will waive portfolio management fees in an amount equal to the portfolio management fees of such other funds.

The MSCI Emerging Markets Index

The MXEF is intended to measure equity market performance in the global emerging markets. The MXEF is a free float--adjusted market capitalization index with a base date of December 31, 1987 and an initial value of 100. The MXEF is calculated daily in U.S. dollars and published in real time every 60 seconds during market trading hours. The MXEF has a base value of 100.00 and a base date of December 31, 1987. As of March 31, 2019, the MXEF consists of the following 24 emerging market country indices: Brazil, Chile, China, Colombia, Czech Republic, Egypt, Greece, Hungary, India, Indonesia, Malaysia, Mexico, Pakistan, Peru, Philippines, Poland, Russia, Qatar, South Africa, South Korea, Taiwan, Thailand, Turkey and United Arab Emirates.



The MXEF is an "MSCI Index."

The Country Indices

Each country's index included in an MSCI Index is referred to as a "Country Index." Under the MSCI methodology, each Country Index is an "MSCI Global Standard Index." The components of each Country Index used to be selected by the index sponsor from among the universe of securities eligible for inclusion in the relevant Country Index so as to target an 85% free float-adjusted market representation level within each of a number of industry groups, subject to adjustments to (i) provide for sufficient liquidity, (ii) reflect foreign investment restrictions (only those securities that can be held by non-residents of the country corresponding to the relevant Country Index are included) and (iii) meet certain other investibility criteria. Following a change in the index sponsor's methodology implemented in May 2008, the 85% target is now measured at the level of the country universe of eligible securities rather than the industry group level-so each Country Index will seek to include the securities that represent 85% of the free float-adjusted market capitalization of all securities eligible for inclusion-but will still be subject to liquidity, foreign investment restrictions and other investibility adjustments. The index sponsor defines "free float" as total shares excluding shares held by strategic investors such as governments, corporations, controlling shareholders and management, and shares subject to foreign ownership restrictions.

Calculation of the Country Indices

Each Country Index is a free float-adjusted market capitalization index that is designed to measure the market performance, including price performance, of the equity securities in that country. Each Country Index is calculated in the relevant local currency as well as in U.S. dollars, with price, gross and net returns.

Each component is included in the relevant Country Index at a weight that reflects the ratio of its free float-adjusted market capitalization (i.e., free public float multiplied by price) to the free float-adjusted market capitalization of all the components in that Country Index. The index sponsor defines the free float of a security as the proportion of shares outstanding that is deemed to be available for purchase in the public equity markets by international investors.

Calculation of the MSCI Indices

The performance of a MSCI Index on any given day represents the weighted performance of all of the components included in all of the Country Indices. Each component in a MSCI Index is included at a weight that reflects the ratio of its free float-adjusted market capitalization (i.e., free public float multiplied by price) to the free float-adjusted market capitalization of all the components included in all of the Country Indices.

Maintenance of and Changes to the MSCI Indices

The index sponsor maintains the MSCI Indices with the objective of reflecting, on a timely basis, the evolution of the underlying equity markets and segments. In maintaining the indices, emphasis is also placed on continuity, continuous investibility of the constituents, replicability, index stability and low turnover in the indices.

As part of the changes to the index sponsor's methodology which became effective in May 2008, maintenance of the indices falls into three broad categories:

- semi-annual reviews, which will occur each May and November and will involve a comprehensive reevaluation of the market, the universe of eligible securities and other factors involved in composing the indices;
- quarterly reviews, which will occur each February, May, August and November and will focus on significant changes in the market since the last semi-annual review and on including significant new eligible securities (such as IPOs, which were not eligible for earlier inclusion in the indices); and
- ongoing event-related changes, which will generally be reflected in the indices at the time of the event and will include changes resulting from mergers, acquisitions, spin-offs, bankruptcies, reorganizations
 and other similar corporate events.

Prices and Exchange Rates

Prices

The prices used to calculate the MSCI Indices are the official exchange closing prices or those figures accepted as such. The index sponsor reserves the right to use an alternative pricing source on any given day.

Exchange Rates

The index sponsor uses the closing spot rates published by WM / Reuters at 4:00 p.m., London time. The index sponsor uses WM / Reuters rates for all countries for which it provides indices.

In case WM/Reuters does not provide rates for specific markets on given days (for example Christmas Day and New Year's Day), the previous business day's rates are normally used. The index sponsor independently monitors the exchange rates on all its indices and may, under exceptional circumstances, elect to use an alternative exchange rate if the WM / Reuters rates are not available, or if the index sponsor determines that the WM /



Reuters rates are not reflective of market circumstances for a given currency on a particular day. In such circumstances, an announcement would be sent to clients with the related information. If appropriate, the index sponsor may conduct a consultation with the investment community to gather feedback on the most relevant exchange rate.

Historical Performance of the EEM

The following graph sets forth the daily historical performance of the EEM in the period from January 2, 2008 through November 11, 2020. We obtained this historical data from Bloomberg L.P. We have not independently verified the accuracy or completeness of the information obtained from Bloomberg L.P. The horizontal line in the graph represents the EEM's hypothetical Threshold Value of \$40.82 (rounded to two decimal places), which is 85% of the EEM's hypothetical Starting Value of \$48.02, which was its Closing Market Price on November 11, 2020. The actual Starting Value and Threshold Value will be determined on the pricing date.



This historical data on the EEM is not necessarily indicative of the future performance of the EEM or what the value of the Notes may be. Any historical upward or downward trend in the Closing Market Price of the EEM during any period set forth above is not an indication that the Closing Market Price of the EEM is more or less likely to increase or decrease at any time over the term of the Notes.

Before investing in the Notes, you should consult publicly available sources for the Closing Market Prices and trading pattern of the EEM.



Supplement to the Plan of Distribution; Role of BofAS and Conflicts of Interest

BofAS, a broker-dealer affiliate of ours, is a member of the Financial Industry Regulatory Authority, Inc. ("FINRA") and will participate as selling agent in the distribution of the Notes. Accordingly, the offering of the Notes will conform to the requirements of FINRA Rule 5121. BofAS may not make sales in this offering to any of its discretionary accounts without the prior written approval of the account holder.

We expect to deliver the Notes against payment therefor in New York, New York on a date that is greater than two business days following the pricing date. Under Rule 15c6-1 of the Securities Exchange Act of 1934, trades in the secondary market generally are required to settle in two business days, unless the parties to any such trade expressly agree otherwise. Accordingly, if the initial settlement of the Notes occurs more than two business days from the pricing date, purchasers who wish to trade the Notes more than two business days prior to the original issue date will be required to specify alternative settlement arrangements to prevent a failed settlement.

Under our distribution agreement with BofAS, BofAS will purchase the Notes from us as principal at the public offering price indicated on the cover of this pricing supplement, less the indicated underwriting discount. BofAS will sell the Notes to other broker-dealers that will participate in the offering and that are not affiliated with us, at an agreed discount to the principal amount. Each of those broker-dealers may sell the Notes to one or more additional broker-dealers. BofAS has informed us that these discounts may vary from dealer to dealer and that not all dealers will purchase or repurchase the Notes at the same discount. Certain dealers who purchase the Notes for sale to certain fee-based advisory accounts may forgo some or all of their selling concessions, fees or commissions. The public offering price for investors purchasing the Notes in these fee-based advisory accounts may be as low as \$982.50 per Note.

BofAS and any of our other broker-dealer affiliates may use this pricing supplement and the accompanying product supplement, prospectus supplement and prospectus for offers and sales in secondary market transactions and market-making transactions in the Notes. However, they are not obligated to engage in such secondary market transactions and/or market-making transactions. These broker-dealer affiliates may act as principal or agent in these transactions, and any such sales will be made at prices related to prevailing market conditions at the time of the sale.

At BofAS's discretion, for a short, undetermined initial period after the issuance of the Notes, BofAS may offer to buy the Notes in the secondary market at a price that may exceed the initial estimated value of the Notes. Any price offered by BofAS for the Notes will be based on then-prevailing market conditions and other considerations, including the performance of the Underlyings and the remaining term of the Notes. However, none of us, the Guarantor, BofAS or any of our other affiliates is obligated to purchase your Notes at any price or at any time, and we cannot assure you that any party will purchase your Notes at a price that equals or exceeds the initial estimated value of the Notes.

Any price that BofAS may pay to repurchase the Notes will depend upon then prevailing market conditions, the creditworthiness of us and the Guarantor, and transaction costs. At certain times, this price may be higher than or lower than the initial estimated value of the Notes.

European Economic Area and United Kingdom

None of this pricing supplement, the accompanying product supplement, the accompanying prospectus or the accompanying prospectus supplement is a prospectus for the purposes of the Prospectus Regulation (as defined below). This pricing supplement, the accompanying product supplement, the accompanying prospectus and the accompanying prospectus supplement have been prepared on the basis that any offer of Notes in any Member State of the European Economic Area (the "EEA") or in the United Kingdom (each, a "Relevant State") will only be made to a legal entity which is a qualified investor under the Prospectus Regulation ("Qualified Investors"). Accordingly any person making or intending to make an offer in that Relevant State of Notes which are the subject of the offering contemplated in this pricing supplement, the accompanying product supplement, the accompanying prospectus and the accompanying prospectus and the accompanying prospectus supplement may only do so with respect to Qualified Investors. Neither BofA Finance nor BAC has authorized, nor does it authorize, the making of any offer of Notes other than to Qualified Investors. The expression "Prospectus Regulation" means Regulation (EU) 2017/1129.

PROHIBITION OF SALES TO EEA AND UNITED KINGDOM RETAIL INVESTORS – The Notes are not intended to be offered, sold or otherwise made available to and should not be offered, sold or otherwise made available to any retail investor in the EEA or in the United Kingdom. For these purposes: (a) a retail investor means a person who is one (or more) of: (i) a retail client as defined in point (11) of Article 4(1) of Directive 2014/65/EU, as amended ("MiFID II"); or (ii) a customer within the meaning of Directive (EU) 2016/97 (the Insurance Distribution Directive) where that customer would not qualify as a professional client as defined in point (10) of Article 4(1) of MiFID II; or (iii) not a qualified investor as defined in the Prospectus Regulation; and (b) the expression "offer" includes the communication in any form and by any means of sufficient information on the terms of the offer and the Notes to be offered so to enable an investor to decide to purchase or subscribe for the Notes. Consequently no key information document required by Regulation (EU) No 1286/2014, as amended (the "PRIIPs Regulation") for offering or selling the Notes or otherwise making them available to retail investors in the EEA or in the United Kingdom may be unlawful under the PRIIPs Regulation.



United Kingdom

The communication of this pricing supplement, the accompanying product supplement, the accompanying prospectus supplement, the accompanying prospectus and any other document or materials relating to the issue of the Notes offered hereby is not being made, and such documents and/or materials have not been approved, by an authorized person for the purposes of section 21 of the United Kingdom's Financial Services and Markets Act 2000, as amended (the "FSMA"). Accordingly, such documents and/or materials are not being distributed to, and must not be passed on to, the general public in the United Kingdom. The communication of such documents and/or materials as a financial promotion is only being made to those persons in the United Kingdom who have professional experience in matters relating to investments and who fall within the definition of investment professionals (as defined in Article 19(5) of the Financial Services and Markets Act 2000 (Financial Promotion) Order 2005, as amended (the "Financial Promotion Order")), or who fall within Article 49(2)(a) to (d) of the Financial Promotion Order, or who are any other persons to whom it may otherwise lawfully be made under the Financial Promotion Order (all such persons together being referred to as "relevant persons"). In the United Kingdom, the Notes offered hereby are only available to, and any investment or investment activity to which this pricing supplement, the accompanying prospectus supplement and the accompanying prospectus relates will be engaged in only with, relevant persons. Any person in the United Kingdom that is not a relevant person should not act or rely on this pricing supplement, the accompanying prospectus supplement, the accompanying prospectus supplement, the accompanying prospectus supplement or the accompanying prospectus or any of their contents.

Any invitation or inducement to engage in investment activity (within the meaning of Section 21 of the FSMA) in connection with the issue or sale of the Notes may only be communicated or caused to be communicated in circumstances in which Section 21(1) of the FSMA does not apply to BofA Finance, as issuer, or BAC, as guarantor.

All applicable provisions of the FSMA must be complied with in respect to anything done by any person in relation to the Notes in, from or otherwise involving the United Kingdom.



Structuring the Notes

The Notes are our debt securities, the return on which is linked to the performance of the Underlyings. The related guarantee is BAC's obligation. As is the case for all of our and BAC's respective debt securities, including our market-linked notes, the economic terms of the Notes reflect our and BAC's actual or perceived creditworthiness at the time of pricing. In addition, because market-linked notes result in increased operational, funding and liability management costs to us and BAC, BAC typically borrows the funds under these types of notes at a rate, which we refer to in this pricing supplement as BAC's internal funding rate, that is more favorable to BAC than the rate that it might pay for a conventional fixed or floating rate debt security. This generally relatively lower internal funding rate, which is reflected in the economic terms of the Notes, along with the fees and charges associated with market-linked notes, typically results in the initial estimated value of the Notes on the pricing date being less than their public offering price.

In order to meet our payment obligations on the Notes, at the time we issue the Notes, we may choose to enter into certain hedging arrangements (which may include call options, put options or other derivatives) with BofAS or one of our other affiliates. The terms of these hedging arrangements are determined based upon terms provided by BofAS and its affiliates, and take into account a number of factors, including our and BAC's creditworthiness, interest rate movements, the volatility of the Underlyings, the tenor of the Notes and the hedging arrangements. The economic terms of the Notes and their initial estimated value depend in part on the terms of these hedging arrangements.

BofAS has advised us that the hedging arrangements will include hedging related charges, reflecting the costs associated with, and our affiliates' profit earned from, these hedging arrangements. Since hedging entails risk and may be influenced by unpredictable market forces, actual profits or losses from these hedging transactions may be more or less than any expected amounts.

For further information, see "Risk Factors" beginning on page PS-1.Select All:Ctrl-a 2.Update:F9 above and "Supplemental Use of Proceeds" on page PS-19 of the accompanying product supplement.



U.S. Federal Income Tax Summary

The following summary of the material U.S. federal income tax considerations of the acquisition, ownership, and disposition of the Notes supplements, and to the extent inconsistent supersedes, the discussions under "U.S. Federal Income Tax Considerations" in the accompanying prospectus and under "U.S. Federal Income Tax Considerations" in the accompanying prospectus supplement and is not exhaustive of all possible tax considerations. This summary is based upon the Internal Revenue Code of 1986, as amended (the "Code"), regulations promulgated under the Code by the U.S. Treasury Department ("Treasury") (including proposed and temporary regulations), rulings, current administrative interpretations and official pronouncements of the IRS, and judicial decisions, all as currently in effect and all of which are subject to differing interpretations or to change, possibly with retroactive effect. No assurance can be given that the IRS would not assert, or that a court would not sustain, a position contrary to any of the tax consequences described below. This summary does not include any description of the tax laws of any state or local governments, or of any foreign government, that may be applicable to a particular holder.

Although the Notes are issued by us, they will be treated as if they were issued by BAC for U.S. federal income tax purposes. Accordingly throughout this tax discussion, references to "we," "our" or "us" are generally to BAC unless the context requires otherwise.

This summary is directed solely to U.S. Holders and Non-U.S. Holders that, except as otherwise specifically noted, will purchase the Notes upon original issuance and will hold the Notes as capital assets within the meaning of Section 1221 of the Code, which generally means property held for investment, and that are not excluded from the discussion under "U.S. Federal Income Tax Considerations" in the accompanying prospectus.

You should consult your own tax advisor concerning the U.S. federal income tax consequences to you of acquiring, owning, and disposing of the Notes, as well as any tax consequences arising under the laws of any state, local, foreign, or other tax jurisdiction and the possible effects of changes in U.S. federal or other tax laws.

General

Although there is no statutory, judicial, or administrative authority directly addressing the characterization of the Notes, in the opinion of our counsel, Sidley Austin LLP, and based on certain factual representations received from us, the Notes should be treated as single financial contracts with respect to the Underlyings and under the terms of the Notes, we and every investor in the Notes agree, in the absence of an administrative determination or judicial ruling to the contrary, to treat the Notes in accordance with such characterization. This discussion assumes that the Notes constitute single financial contracts with respect to the Underlyings for U.S. federal income tax purposes. If the Notes did not constitute single financial contracts, the tax consequences described below would be materially different.

This characterization of the Notes is not binding on the IRS or the courts. No statutory, judicial, or administrative authority directly addresses the characterization of the Notes or any similar instruments for U.S. federal income tax purposes, and no ruling is being requested from the IRS with respect to their proper characterization and treatment. Due to the absence of authorities on point, significant aspects of the U.S. federal income tax consequences of an investment in the Notes are not certain, and no assurance can be given that the IRS or any court will agree with the characterization and tax treatment described in this pricing supplement. Accordingly, you are urged to consult your tax advisor regarding all aspects of the U.S. federal income tax consequences of an investment in the Notes, including possible alternative characterizations.

Unless otherwise stated, the following discussion is based on the characterization described above. The discussion in this section assumes that there is a significant possibility of a significant loss of principal on an investment in the Notes.

We will not attempt to ascertain whether any issuer of either Underlying would be treated as a "passive foreign investment company" ("PFIC"), within the meaning of Section 1297 of the Code, or a United States real property holding corporation, within the meaning of Section 897(c) of the Code. If the issuer of either Underlying were so treated, certain adverse U.S. federal income tax consequences could possibly apply to a holder of the Notes. You should refer to information filed with the SEC by the issuers of the component stocks included in the Underlyings and consult your tax advisor regarding the possible consequences to you, if any, if the issuer of either Underlying is or becomes a PFIC or is or becomes a United States real property holding corporation.



U.S. Holders

Upon receipt of a cash payment at maturity or upon a sale or exchange of the Notes prior to maturity, a U.S. Holder generally will recognize capital gain or loss equal to the difference between the amount realized and the U.S. Holder's tax basis in the Notes. A U.S. Holder's tax basis in the Notes will equal the amount paid by that holder to acquire them. Subject to the discussion below concerning the possible application of the "constructive ownership" rules of Section 1260 of the Code, this capital gain or loss generally will be long-term capital gain or loss if the U.S. Holder held the Notes for more than one year. The deductibility of capital losses is subject to limitations.

Possible Application of Section 1260 of the Code. Since each Underlying is the type of financial asset described under Section 1260 of the Code (including, among others, any equity interest in pass-through entities such as exchange traded funds, regulated investment companies, real estate investment trusts, partnerships, and passive foreign investment companies, each a "Section 1260 Financial Asset"), while the matter is not entirely clear, there may exist a risk that an investment in the Notes will be treated, in whole or in part, as a "constructive ownership transaction" to which Section 1260 of the Code applies. If Section 1260 of the Code applies, all or a portion of any long-term capital gain recognized by a U.S. Holder in respect of the Notes will be recharacterized as ordinary income (the "Excess Gain"). In addition, an interest charge will also apply to any deemed underpayment of tax in respect of any Excess Gain to the extent such a would have resulted in gross income inclusion for the U.S. Holder in taxable years prior to the taxable year of the sale, exchange, or settlement (assuming such income accrued at a constant rate equal to the applicable federal rate as of the date of sale, exchange, or settlement).

If an investment in the Notes is treated as a constructive ownership transaction, it is not clear to what extent any long-term capital gain of a U.S. Holder in respect of the Notes will be recharacterized as ordinary income. It is possible, for example, that the amount of the Excess Gain (if any) that would be recharacterized as ordinary income in respect of the Notes will equal the excess of (i) any long-term capital gain recognized by the U.S. Holder in respect of the Notes and attributable to Section 1260 Financial Assets, over (ii) the "net underlying long-term capital gain" (as defined in Section 1260 of the Code) such U.S. Holder would have had if such U.S. Holder had acquired an amount of the corresponding Section 1260 Financial Assets at fair market value on the original issue date for an amount equal to the portion of the issue price of the Notes attributable to the corresponding Section 1260 Financial Assets and sold such amount of Section 1260 Financial Assets at maturity or upon sale or exchange of the Notes at fair market value. Unless otherwise established by clear and convincing evidence, the net underlying long-term capital gain is treated as zero and therefore it is possible that all long-term capital gain recognized by a U.S. Holder in respect of the Notes will be recharacterized as ordinary income if Section 1260 of the Code applies to an investment in the Notes. U.S. Holders should consult their tax advisors regarding the potential application of Section 1260 of the Code applies to an investment in the Notes.

As described below, the IRS, as indicated in Notice 2008-2 (the "Notice"), is considering whether Section 1260 of the Code generally applies or should apply to the Notes, including in situations where the Underlyings are not the type of financial asset described under Section 1260 of the Code.

Alternative Tax Treatments. Due to the absence of authorities that directly address the proper tax treatment of the Notes, prospective investors are urged to consult their tax advisors regarding all possible alternative tax treatments of an investment in the Notes. In particular, the IRS could seek to subject the Notes to the Treasury regulations governing contingent payment debt instruments. If the IRS were successful in that regard, the timing and character of income on the Notes would be affected significantly. Among other things, a U.S. Holder would be required to accrue original issue discount every year at a "comparable yield" determined at the time of issuance. In addition, any gain realized by a U.S. Holder at maturity or upon a sale or exchange of the Notes generally would be treated as ordinary income, and any loss realized at maturity or upon a sale or exchange of the Notes generally would be treated as ordinary loss to the extent of the U.S. Holder's prior accruals of original issue discount, and as capital loss thereafter.

The IRS released Notice 2008-2 (the "Notice"), which sought comments from the public on the taxation of financial instruments currently taxed as "prepaid forward contracts." This Notice addresses instruments such as the Notes. According to the Notice, the IRS and Treasury are considering whether a holder of an instrument such as the Notes should be required to accrue ordinary income on a current basis, regardless of whether any payments are made prior to maturity. It is not possible to determine what guidance the IRS and Treasury will ultimately issue, if any. Any such future guidance may affect the amount, timing and character of income, gain, or loss in respect of the Notes, possibly with retroactive effect.

The IRS and Treasury are also considering additional issues, including whether additional gain or loss from such instruments should be treated as ordinary or capital, whether foreign holders of such instruments should be subject to withholding tax on any deemed income accruals, whether Section 1260 of the Code, concerning certain "constructive ownership transactions," generally applies or should generally apply to such instruments, and whether any of these determinations depend on the nature of the underlying asset.

In addition, proposed Treasury regulations require the accrual of income on a current basis for contingent payments made under certain notional principal contracts. The preamble to the regulations states that the "wait and see" method of accounting does not properly reflect the economic accrual of income on those contracts, and requires current accrual of income for some contracts already in existence. While the proposed regulations do not apply to prepaid forward contracts, the preamble to the proposed regulations expresses the view that similar timing issues exist in the case of prepaid forward contracts. If the IRS or Treasury publishes future guidance requiring current economic accrual for contingent payments on prepaid forward contracts, it is possible that you could be required to accrue income over the term of the Notes.



Capped Buffered Return Notes Linked to the Least Performing of the iShares® MSCI EAFE ETF and the iShares® MSCI Emerging Markets ETF

Because of the absence of authority regarding the appropriate tax characterization of the Notes, it is also possible that the IRS could seek to characterize the Notes in a manner that results in tax consequences that are different from those described above. For example, the IRS could possibly assert that any gain or loss that a holder may recognize at maturity or upon the sale or exchange of the Notes should be treated as ordinary gain or loss.

Non-U.S. Holders

Except as discussed below, a Non-U.S. Holder generally will not be subject to U.S. federal income or withholding tax for amounts paid in respect of the Notes provided that the Non-U.S. Holder complies with applicable certification requirements and that the payment is not effectively connected with the conduct by the Non-U.S. Holder of a U.S. trade or business. Notwithstanding the foregoing, gain from the sale or exchange of the Notes or their settlement at maturity may be subject to U.S. federal income tax if that Non-U.S. Holder is a non-resident alien individual and is present in the U.S. for 183 days or more during the taxable year of the sale, exchange, or settlement and certain other conditions are satisfied.

If a Non-U.S. Holder of the Notes is engaged in the conduct of a trade or business within the U.S. and if gain realized on the settlement at maturity, or upon sale or exchange of the Notes, is effectively connected with the conduct of such trade or business (and, if certain tax treaties apply, is attributable to a permanent establishment maintained by the Non-U.S. Holder in the U.S.), the Non-U.S. Holder, although exempt from U.S. federal withholding tax, generally will be subject to U.S. federal income tax on such gain on a net income basis in the same manner as if it were a U.S. Holder. Such Non-U.S. Holders should read the material under the heading "—U.S. Holders," for a description of the U.S. federal income tax consequences of acquiring, owning, and disposing of the Notes. In addition, if such Non-U.S. Holder is a foreign corporation, it may also be subject to a branch profits tax equal to 30% (or such lower rate provided by any applicable tax treaty) of a portion of its earnings and profits for the taxable year that are effectively connected with its conduct of a trade or business in the U.S., subject to certain adjustments.

A "dividend equivalent" payment is treated as a dividend from sources within the United States and such payments generally would be subject to a 30% U.S. withholding tax if paid to a Non-U.S. Holder. Under Treasury regulations, payments (including deemed payments) with respect to equity-linked instruments ("ELIs") that are "specified ELIs" may be treated as dividend equivalents if such specified ELIs reference an interest in an "underlying security," which is generally any interest in an entity taxable as a corporation for U.S. federal income tax purposes if a payment with respect to such interest could give rise to a U.S. source dividend. However, IRS guidance provides that withholding on dividend equivalent payments, will not apply to specified ELIs that are not delta-one instruments, Non-U.S. Holders should not be subject to withholding on dividend equivalent payments, if any, under the Notes. However, it is possible that the Notes could be treated as deemed reissued for U.S. federal income tax purposes upon the occurrence of certain events affecting the Underlyings or the Notes, and following such occurrence the Notes could be treated as subject to withholding on dividend equivalent payments. Non-U.S. Holders that enter, or have entered, into other transactions in respect of the Underlyings or the Notes should consult their tax advisors as to the application of the dividend equivalent withholding tax in the context of the Notes and their other transactions. If any payments are treated as dividend equivalent subject to withholding, we (or the applicable paying agent) would be entitled to withhold taxes without being required to pay any additional amounts with respect to amounts so withheld.

As discussed above, alternative characterizations of the Notes for U.S. federal income tax purposes are possible. Should an alternative characterization, by reason of change or clarification of the law, by regulation or otherwise, cause payments as to the Notes to become subject to withholding tax, tax will be withheld at the applicable statutory rate. As discussed above, the IRS has indicated in the Notice that it is considering whether income in respect of instruments such as the Notes should be subject to withholding tax. Prospective Non-U.S. Holders should consult their own tax advisors regarding the tax consequences of such alternative characterizations.

U.S. Federal Estate Tax. Under current law, while the matter is not entirely clear, individual Non-U.S. Holders, and entities whose property is potentially includible in those individuals' gross estates for U.S. federal estate tax purposes (for example, a trust funded by such an individual and with respect to which the individual has retained certain interests or powers), should note that, absent an applicable treaty benefit, a Note is likely to be treated as U.S. situs property, subject to U.S. federal estate tax. These individuals and entities should consult their own tax advisors regarding the U.S. federal estate tax consequences of investing in a Note.

Backup Withholding and Information Reporting

Please see the discussion under "U.S. Federal Income Tax Considerations — Taxation of Debt Securities — Backup Withholding and Information Reporting" in the accompanying prospectus for a description of the applicability of the backup withholding and information reporting rules to payments made on the Notes.



Where You Can Find More Information

The terms and risks of the Notes are contained in this pricing supplement and in the following related product supplement, prospectus supplement and prospectus, which can be accessed at the following links:

- Product Supplement EQUITY-1 dated January 3, 2020: https://www.sec.gov/Archives/edgar/data/70858/000119312520001483/d836196d424b5.htm
- Series A MTN prospectus supplement dated December 31, 2019 and prospectus dated December 31, 2019: https://www.sec.gov/Archives/edgar/data/70858/000119312519326462/d859470d424b3.htm

This pricing supplement and the accompanying product supplement, prospectus supplement and prospectus have been filed as part of a registration statement with the SEC, which may, without cost, be accessed on the SEC website at www.sec.gov or obtained from BofAS by calling 1-800-294-1322. Before you invest, you should read this pricing supplement and the accompanying product supplement, prospectus supplement and prospectus for information about us, BAC and this offering. Any prior or contemporaneous oral statements and any other written materials you may have received are superseded by this pricing supplement and the accompanying product supplement, prospectus supplement and prospectus. Certain terms used but not defined in this pricing supplement have the meanings set forth in the accompanying product supplement. Unless otherwise indicated or unless the context requires otherwise, all references in this document to "we," "us," "our," or similar references are to BofA Finance, and not to BAC.

The Notes are our senior debt securities. Any payments on the Notes are fully and unconditionally guaranteed by BAC. The Notes and the related guarantee are not insured by the Federal Deposit Insurance Corporation or secured by collateral. The Notes will rank equally in right of payment with all of our other unsecured and unsubordinated obligations, and the related guarantee will rank equally in right of payment with all of BAC's other unsecured and unsubordinated obligations, in each case except obligations that are subject to any priorities or preferences by law. Any payments due on the Notes, including any repayment of the principal amount, will be subject to the credit risk of BofA Finance, as issuer, and BAC, as guarantor.

