Bank of America 🤎

Pricing Date\* Settlement Date\* Maturity Date\* January , 2016 February , 2016 February , 2017

\*Subject to change based on the actual date the notes are priced for initial sale to the public (the "pricing date")

# Autocallable Coupon Bearing Notes Linked to the Common Stock of JPMorgan Chase & Co.

- Maturity of approximately one year and one week, if not called prior to maturity
- Automatic call of the notes at \$10 per unit plus the final interest payment if the Underlying Stock is flat or increases from the Starting Value on the relevant Observation Date
- Interest payable quarterly at the rate of [9.00% to 11.00%] per year
- No participation in any increase in the price of the Underlying Stock, and the Redemption Amount at maturity will not exceed the principal amount per unit plus the final interest payment
- 1-to-1 downside exposure to decreases in the Underlying Stock, with up to 100% of your principal at risk
- All payments on the notes subject to the credit risk of Bank of America Corporation
- Limited secondary market liquidity, with no exchange listing

Enhanced Income

The notes are being issued by Bank of America Corporation ("BAC"). There are important differences between the notes and a conventional debt security, including different investment risks and certain additional costs. See "Risk Factors" beginning on page TS-7 of this term sheet and beginning on page PS-6 of product supplement CBN-1.

The initial estimated value of the notes as of the pricing date is expected to be between **9.47** and **\$9.75** per unit, which is less than the public offering price listed below. See "Summary" on the following page, "Risk Factors" beginning on page TS7 of this term sheet and "Structuring the Notes" on page TS41 of this term sheet for additional information. The actual value of your notes at any time will reflect many factors and cannot be predicted with accuracy.

None of the Securities and Exchange Commission (the "SEC"), any state securities commission, or any other regulatory body has approved or disapproved of these securities or determined if this Note Prospectus (as defined below) is truthful or complete. Any representation to the contrary is a criminal offense.

	Per Unit	<u>Total</u>
Public offering price <sup>(1)(2)(3)</sup>	\$10.000	\$
Underwriting discount <sup>(2)(3)</sup>	\$0.125	\$
Proceeds, before expenses, to BAC	\$9.875	\$

 Plus accrued interest from the scheduled settlement date, if settlement occurs after that date.

(2) For any purchase of 500,000 units or more in a single transaction by an individual investor or in combined transactions with the investor's household in this offering, the public offering price and the underwriting discount will be \$9.975 per unit and \$0.100 per unit, respectively.See "Supplement to the Plan of Distribution; Conflicts of Interest" below.

(3) For any purchase by certain fee-based trusts and discretionary accounts managed by U.S. Trust operating through Bank of America, N.A., the public offering price and underwriting discount will be \$9.875 per unit and \$0.000 per unit, respectively.

The notes:			
Are Not FDIC Insured	Are Not Bank Guaranteed	May Lose Value	

Merrill Lynch & Co.

January , 2016



# Linked to the Common Stock of JPMorgan Chase & Co., due February, 2017

# Summary

The Autocallable Coupon Bearing Notes Linked to the Common Stock of JPMorgan Chase & Co., due February , 2017 (the "notes") are our senior unsecured debt securities. The notes are not guaranteed or insured by the Federal Deposit Insurance Corporation or secured by collateral. **The notes will rank equally with all of our other unsecured and unsubordinated debt.** Any payments due on the notes, including any repayment of principal, will be subject to the credit risk oBAC. The notes will pay quarterly interest payments. The notes will be automatically called if the Observation Level of the Underlying Stock, which is the common stock of JPMorgan Chase & Co., is equal to or greater than the Call Level (which will be equal to the Starting Value) on any Observation Date. If the notes are called, you will receive a payment equal to the principal amount plus the final interest payment. If not called, at maturity, the payment on the notes will equal the principal amount if the Ending Value of the Underlying Stock is at or above the Threshold Value (which is equal to the Starting Value). If the Ending Value is less than the Threshold Value, you will lose all or a portion of the principal amount of your notes. Payments on the notes, including the amount you receive at maturity or upon an automatic call, will be calculated based on the \$10 principal amount per unit and will depend on the performance of the Underlying Stock, subject to our credit risk. See "Terms of the Notes" below.

The economic terms of the notes (including the interest rate) are based on our internal funding rate, which is the rate we would pay to borrow funds through the issuance of market-linked notes and the economic terms of certain related hedging arrangements. Our internal funding rate is typically lower than the rate we would pay when we issue conventional fixed or floating rate debt securities. This difference in funding rate, as well as the underwriting discount and the hedging related charge described below, will reduce the economic terms of the notes to you and the initial estimated value of the notes on the pricing date. Due to these factors, the public offering price you pay to purchase the notes will be greater than the initial estimated value of the notes.

On the cover page of this term sheet, we have provided the initial estimated value range for the notes. This initial estimated value range was determined based on our and our affiliates' pricing models, which take into consideration our internal funding rate and the market prices for the hedging arrangements related to the notes. The notes are subject to an automatic call, and the initial estimated value is based on an assumed tenor of the notes. The initial estimated value of the notes calculated on the pricing date will be set forth in the final term sheet made available to investors in the notes. For more information about the initial estimated value and the structuring of the notes, see "Structuring the Notes" on page TS-11.

# Terms of the Notes

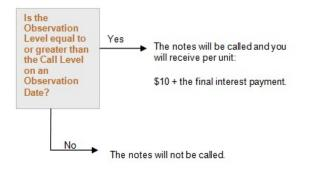
Issuer:	Bank of America Corporation ("BAC")	Payment Upon an	If the notes are automatically called, you will receive the principal
133061.	Bank of America colporation ( BAC )	Automatic Call:	amount of the notes plus the final interest payment.
Principal Amount:	\$10 per unit	Observation Level:	The closing price of the Underlying Stock on the applicable Observation Date multiplied by the Price Multiplier.
Term:	Approximately one year and one week, if not called	Observation Dates:	August , 2016, November , 2016, subject to postponement if a Market Disruption Event occurs, as described on page PS-18 of product supplement CBN-1.
Underlying Stock:	Common stock of JPMorgan Chase & Co. (the "Underlying Company") (NYSE symbol: JPM)	Call Settlement Date:	The interest payment date immediately following the applicable Observation Date, subject to postponement if the related Observation Date is postponed, as described on page PS-18 of product supplement CBN-1.
Interest Rate:	[9.00% to 11.00%] per year	Ending Value:	The Closing Market Price of the Underlying Stock on the Valuation Date, multiplied by the Price Multiplier.
Interest Payment Dates:	May , 2016, August , 2016, November , 2016, and the maturity date	Threshold Value:	100% of the Starting Value
Starting Value:	The Volume Weighted Average Price on the pricing date.	Valuation Date:	February , 2017. The Valuation Date is subject to postponement if a Market Disruption Event occurs, as described beginning on page PS-18 of product supplement CBN-1.
The Volume Weighted Average Price:	The volume weighted average price (rounded to two decimal places) shown on page "AQR" on Bloomberg L.P. for trading in shares of the Underlying Stock taking place from approximately 9:30 a.m. to 4:02 p.m. on all U.S. exchanges.	Price Multiplier:	1, subject to adjustment for certain corporate events relating to the Underlying Stock described beginning on page PS-21 of product supplement CBN-1.
Automatic Call:	The notes will be automatically called in whole, but not in part, on any Observation Date if the Observation Level is greater than or equal to the Call Level.	Fees and Charges:	The underwriting discount of \$0.125 per unit listed on the cover page and the hedging related charge of \$0.05 per unit described in "Structuring the Notes" on page TS-11.
Call Level:	100% of the Starting Value		



# **Determining Payment on the Notes**

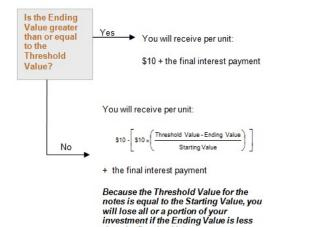
#### Automatic Call Provision

The notes will be called automatically on an Observation Date if the Observation Level on that Observation Date is equal to or greater than the Call Level. If the notes are called, you will receive \$10 per unit plus the final interest payment.



#### **Redemption Amount Determination**

If the notes are not automatically called, on the maturity date, you will receive a cash payment per unit determined as follows:



than the Starting Value.

**Autocallable Coupon Bearing Notes** 

## Linked to the Common Stock of JPMorgan Chase & Co., due February, 2017

The terms and risks of the notes are contained in this term sheet and in the following

- Product supplement CBN-1 dated January 22, 2016: http://www.sec.gov/Archives/edgar/data/70858/000119312516435376/d124017d424b5.htm
- Series L MTN prospectus supplement dated January 20, 2016 and prospectus dated May 1, 2015:

http://www.sec.gov/Archives/edgar/data/70858/000119312516433708/d122981d424b3.htm

These documents (together, the "Note Prospectus") have been filed as part of a registration statement with the SEC, which may, without cost, be accessed on the SEC website as indicated above or obtained from MLPF&S by calling 1-800-294-1322.

Before you invest, you should read the Note Prospectus, including this term sheet, for information about us and this offering. Any prior or contemporaneous oral statements and any other written materials you may have received are superseded by the Note Prospectus. Capitalized terms used but not defined in this term sheet have the meanings set forth in product supplement CBN-1. Unless otherwise indicated or unless the context requires otherwise, all references in this document to "we," "us," "our," or similar references are to BAC.

# **Investor Considerations**

#### You may wish to consider an investment in thenotes if:

- You anticipate that the Observation Level on one or more Observation Dates, or the Ending Value on the Valuation Date, will be greater than or equal to the Starting Value.
- You seek interest payments on your investment.
- You accept that the maximum return on the notes is limited to the sum of the quarterly interest payments, and that you will not participate in any increases in the price of the Underlying Stock.
- You are willing to risk a loss of principal and return if the notes are not automatically called and the Ending Value is below the Threshold Value.
- You are willing to forgo dividends or other benefits of owning shares of the Underlying Stock.
- You are willing to accept a limited or no market for sales prior to maturity, and understand that the market prices for the notes, if any, will be affected by various factors, including our actual and perceived creditworthiness, our internal funding rate and fees and charges on the notes.
- You are willing to assume our credit risk, as issuer of the notes, for all payments under the notes, including the Redemption Amount or the payment upon an automatic call.

#### The notes may not be an appropriate investment for you if:

- You want to hold your notes for the full term.
- You believe that the notes will not be automatically called and the Ending Value will be less than the Threshold Value.
- You anticipate that the price of the Underlying Stock will increase and seek to participate in that increase.
- You seek principal repayment or preservation of capital.
- In addition to interest payments, you seek an additional return above the principal amount.
- You seek to receive dividends or other distributions paid on the Underlying Stock.
- You seek an investment for which there will be a liquid secondary market.
- You are unwilling or are unable to take market risk on the notes or to take our credit risk as issuer of the notes.

We urge you to consult your investment, legal, tax, accounting, and other advisors before you invest in the notes.

Autocallable Coupon Bearing Notes



# Examples of Hypothetical Payments

The following examples are for purposes of illustration only. They are based onhypothetical values and show hypothetical returns on the notes. They illustrate the calculation of the Call Amount or Redemption Amount, as applicable, based on the hypothetical terms set forth below. The actual amount you receive and the resulting total rate of return will depend on the actual Starting Value, Call Level, Threshold Value, Ending Value, each Observation Level and the term of your investment. The following examples do not take into account any tax consequences from investing in the notes. These examples are based on:

- 1) a Starting Value of 100.00:
- 2) a Threshold Value
- of 100.00;
- a Call Level of 100.00;
- an expected term of the notes of approximately one yearand one week if the notes are not called on any of the Observation Dates;
- 5) an interest rate of 10.00% per year (the midpoint of the interest rate range of [9.00% to 11.00%]); and
- Observation Dates occurring approximately six and nine months after the pricing date.

The hypothetical Starting Value of 100.00 used in these examples has been chosen for illustrative purposes only, and does not represent a likely actual Starting Value of the Underlying Stock. For recent actual prices of the Underlying Stock, see "The Underlying Stock" section below. In addition, all payments on the notes are subject to issuer credit risk.

#### Notes Are Called on an Observation Date

The notes will be called at \$10.00 plus the applicable final interest payment on one of the Observation Dates if the Observation Level is equal to or greater than the Call Level.

Example 1 - The Observation Level on the first Observation Date is 11500. You will receive the quarterly interest payments up to the respective Call Settlement Date. The notes will be called at \$10.00. After the notes are called, they will no longer remain outstanding and there will not be any further payments on the notes. In this case, you will receive interest payments on the notes for only approximately six months.

Example 2 - The Observation Level on the first Observation Date is below the Call Level, but the Observation Level on the second Observation Date is 10500. You will receive the quarterly interest payments up to the respective Call Settlement Date. The notes will be called at \$10.00. After the notes are called, they will no longer remain outstanding and there will not be any further payments on the notes. In this case, you will receive interest payments on the notes for only approximately nine months.

#### Notes Are Not Called on Any Observation Date

Example 3 - The Observation Levels on the first and second Observation Dates are below the Call Level, and the Ending Value on the Valuation Date is 10500. You will receive the quarterly interest payments up to the maturity date. At maturity, the notes will also pay the principal amount.

Example 4 - The notes are not called on any Observation Date and the Ending Value on the Valuation Date is 85.00, which is less than the Threshold Value. Consequently, you will receive all quarterly interest payments; however, you will also participate on a 1-for-1 basis in the decrease in the price of the Underlying Stock below the Threshold Value. The Redemption Amount per unit will equal:

$$10 - \left[ 10 \times \left( \frac{100.00 - 85.00}{100.00} \right) \right] =$$
  $8.50$ 

On the maturity date, you will receive the Redemption Amount per unit of \$8.50





# Linked to the Common Stock of JPMorgan Chase & Co., due February, 2017

#### Summary of the Hypothetical Examples

	Notes Are Called on an Observation Date		Notes Are Not Called on Any Observation Date	
	Example 1	Example 2	Example 3	Example 4
Starting Value	100.00	100.00	100.00	100.00
Call Level	100.00	100.00	100.00	100.00
Threshold Value	100.00	100.00	100.00	100.00
Observation Level on the First Observation Date	110.00	90.00	90.00	88.00
Observation Level on the Second Observation Date	N/A	105.00	83.00	78.00
Ending Value	N/A	N/A	105.00	85.00
Return of the Underlying Stock <sup>(1)</sup>	11.5%	7.24%	7.99%	-12.01%
Interest Payments on the Notes <sup>(2)</sup> (Up to respective Call Date)	5.22%	7.69%	10.17%	10.17%
Call Amount / Redemption Amount per Unit	\$10.00	\$10.00	\$10.00	\$8.50
Total Return of the Notes <sup>(3)</sup>	5.22%	7.69%	10.17%	-4.83%

(1) The total return of the Underlying Stock

assumes:

(a) the percentage change in the price of the Underlying Stock from the Starting Value to the Ending

(a) Value; (b) a constant dividend yield of 2.99% per year;

and

(c) no transaction fees or

expenses

(2) Interest is calculated on the basis of a 360-day year of twelve 30-day months.

(3) The total return on the notes includes interest paid on the notes for the amount of time that the notes are outstanding.



### Linked to the Common Stock of JPMorgan Chase & Co., due February, 2017

# **Risk Factors**

There are important differences between the notes and a conventional debt security. An investment in the notes involves significant risks, including those listed below. You should carefully review the more detailed explanation of risks relating to the notes in the "Risk Factors" sections beginning on page PS-6 of product supplement CBN-1, page S-5 of the Series L MTN prospectus supplement, and page 9 of the prospectus identified above. We also urge you to consult your investment, legal, tax, accounting, and other advisors before you invest in the notes.

- If the notes are not automatically called, depending on the performance of the Underlying Stock as measured shortly before the maturity date, your investment may result in a loss; there is no guaranteed return of principal.
- Your return on the notes may be less than the yield you could earn by owning a conventional fixed or floating rate debt security of comparable maturity.
- Payments on the notes are subject to our credit risk, and actual or perceived changes in our creditworthiness are expected to affect the value of the notes. If we become insolvent or are unable to pay our obligations, you may lose your entire investment.
- You will not participate in any increase in the price of the Underlying Stock.
- Your investment return is limited to the return represented by the periodic interest payments over the term of the notes, and may be less than a comparable investment directly in the Underlying Stock.
- The initial estimated value of the notes is an estimate only, determined as of a particular point in time by reference to our and our affiliates' pricing models. These pricing models consider certain assumptions and variables, including our credit spreads, our internal funding rate on the pricing date, mid-market terms on hedging transactions, expectations on interest rates and volatility, price-sensitivity analysis, and the expected term of the notes. These pricing models rely in part on certain forecasts about future events, which may prove to be incorrect.
- The public offering price you pay for the notes will exceed the initial estimated value. If you attempt to sell the notes prior to maturity, their market value may be lower than the price you paid for them and lower than the initial estimated value. This is due to, among other things, changes in the price of the Underlying Stock, our internal funding rate, and the inclusion in the public offering price of the underwriting discount and the hedging related charge, all as further described in "Structuring the Notes" on page TS-11. These factors, together with various credit, market and economic factors over the term of the notes, are expected to reduce the price at which you may be able to sell the notes in any secondary market and will affect the value of the notes in complex and unpredictable ways.
- The initial estimated value does not represent a minimum or maximum price at which we, MLPF&S or any of our affiliates would be willing to purchase your notes in any secondary market (if any exists) at any time. The value of your notes at any time after issuance will vary based on many factors that cannot be predicted with accuracy, including the performance of the Underlying Stock, our creditworthiness and changes in market conditions.
- A trading market is not expected to develop for the notes. Neither we nor MLPF&S is obligated to make a market for, or to repurchase, the notes. There is no assurance that any party will be willing to purchase your notes at any price in any secondary market.
- Our business activities as a full service financial institution, including our commercial and investment banking activities, our hedging and trading activities (including trading in shares of the Underlying Stock) and any hedging and trading activities we engage in for our clients' accounts, may affect the market value and return of the notes and may create conflicts of interest with you.
- The Underlying Company will have no obligations relating to the notes, and neither we nor MLPF&S will perform any due diligence procedures with respect to the Underlying Company in connection with this offering.
- You will have no rights of a holder of the Underlying Stock, and you will not be entitled to receive shares of the Underlying Stock or dividends or other distributions by the Underlying Company.
- While we or our affiliates may from time to time own securities of the Underlying Company, we do not control the Underlying Company, and are not responsible for any disclosure made by the Underlying Company.
- The Observation Levels and Ending Value will not be adjusted for all corporate events that could affect the Underlying Stock. See "Description of the Notes —Anti-Dilution Adjustments" beginning on page PS-21 of product supplement CBN-1.
- There may be potential conflicts of interest involving the calculation agent. We have the right to appoint and remove the calculation agent.
- The U.S. federal income tax consequences of the notes are uncertain, and may be adverse to a holder of the notes. See "Summary Tax Consequences" below and "U.S. Federal Income Tax Summary" beginning on page PS-29 of product supplement CBN-1.



### Linked to the Common Stock of JPMorgan Chase & Co., due February, 2017

# The Underlying Stock

We have derived the following information from publicly available documents. We have not independently verified the accuracy or completeness of the following information. JPMorgan Chase & Co. provides global financial services and retail banking. The company provides services such as investment banking, treasury and securities services, asset management, private banking, card member services, commercial banking, and home finance. The company serves business enterprises, institutions, and individuals.

Because the Underlying Stock is registered under the Securities Exchange Act of 1934, theUnderlying Company is required to file periodically certain financial and other information specified by the SEC. Information provided to or filed with the SEC by the Underlying Company can be located at the Public Reference Section of the SEC, 100 F Street, N.E., Room 1580, Washington, D.C. 20549 or through the SEC's web site at http://www.sec.gov by reference to SEC CIK number 19617.

This term sheet relates only to the notes and does not relate to theUnderlying Stock or to any other securities of the Underlying Company. Neither we nor any of our affiliates have participated or will participate in the preparation of the Underlying Company's publicly available documents. Neither we nor any of our affiliates have made any due diligence inquiry with respect to the Underlying Company in connection with the offering of the notes. Neither we nor any of our affiliates make any representation that the publicly available documents or any other publicly available information regarding the Underlying Company are accurate or complete. Furthermore, there can be no assurance that all events occurring prior to the date of this term sheet, including events that would affect the accuracy or completeness of these publicly available documents that would affect the trading price of the Underlying Stock, have been or will be publicly disclosed. Subsequent disclosure of any events or the disclosure of or failure to disclose material future events concerning the Underlying Company could affect the value of the Underlying Stock and therefore could affect your return on the notes. The selection of the Underlying Stock is not a recommendation to buy or sell the Underlying Stock.

The Underlying Stock trades on the New York Stock Exchange under the symbol "JPM."

#### **Historical Data**

The following table shows the quarterly high and low Closing Market Prices of the shares of theUnderlying Stock on its primary exchange from the first quarter of 2008 through January 11, 2016. We obtained this historical data from Bloomberg L.P. We have not independently verified the accuracy or completeness of the information obtained from Bloomberg L.P. These historical trading prices may have been adjusted to reflect certain corporate actions such as stock splits and reverse stock splits.

First Quarter   48.25   38.48     Second Quarter   49.25   34.31     Thid Quarter   49.85   22.72     2009	2008	<u>High (\$)</u>	<u>Low (\$)</u>
Third Quarter   48.24   31.02     Fourth Quarter   49.85   22.72     2009	First Quarter	48.25	36.48
Pourth Quarter   49.85   22.72     2009	Second Quarter	49.25	34.31
2009   1     First Quarter   31.35   15.90     Second Quarter   38.94   27.25     Third Quarter   46.47   32.27     Fourth Quarter   47.16   40.27     Second Quarter   47.16   40.27     Durth Quarter   47.16   40.27     Second Quarter   47.81   36.61     Third Quarter   47.81   36.61     Third Quarter   42.67   39.96     2011   T   T     First Quarter   48.00   43.40     Second Quarter   47.64   39.49     Third Quarter   46.27   34.91     Second Quarter   46.27   34.91     Second Quarter   46.27   34.91     Second Quarter   46.13   31.00     Third Quarter   45.56   39.29     2013   T   T     First Quarter   55.62   46.64     Third Quarter   55.62   46.64     Third Quarter   55.62   46.64	Third Quarter	48.24	31.02
First Quarter   31.36   15.90     Second Quarter   38.94   27.25     Third Quarter   46.47   32.27     Eouth Quarter   47.16   40.27     2010	Fourth Quarter	49.85	<u>22.72</u>
Second Quarter   38.94   27.25     Third Quarter   46.47   32.27     Fourth Quarter   47.16   40.27     Second Quarter   47.06   40.27     First Quarter   45.02   37.70     Second Quarter   47.81   36.61     Third Quarter   41.64   35.63     Fourth Quarter   42.67   36.96     2011	2009		
Third Quarter   46.47   32.27     Fourth Quarter   47.16   40.27     2010	First Quarter	31.35	15.90
Fourth Quarter   47.16   40.27     2010	Second Quarter	38.94	27.25
2010      First Quarter   45.02   37.70     Second Quarter   47.81   36.61     Third Quarter   41.64   35.63     Fourth Quarter   42.67   36.96     2011   -   -     First Quarter   48.00   43.40     Second Quarter   47.64   39.49     Third Quarter   42.29   29.27     Fourth Quarter   37.02   28.38     2012   -   -     First Quarter   46.27   34.91     Second Quarter   46.13   31.00     Third Quarter   44.53   39.29     2012   -   -     First Quarter   46.27   34.91     Second Quarter   46.27   34.91     Second Quarter   45.53   39.29     2013   -   -     First Quarter   51.00   44.57     Second Quarter   56.67   50.32     Fourth Quarter   56.67   50.32     Courth	Third Quarter	46.47	32.27
First Quarter   45.02   37.70     Second Quarter   47.81   36.61     Third Quarter   41.64   35.63     Fourth Quarter   42.67   36.96     2011	Fourth Quarter	47.16	<u>40.27</u>
Second Quarter   47.81   36.61     Third Quarter   41.64   35.63     Fourth Quarter   42.67   36.96     2011	2010		
Third Quarter   41.64   35.63     Fourth Quarter   42.67   36.96     2011	First Quarter	45.02	37.70
Fourth Quarter   42.67   36.96     2011	Second Quarter	47.81	36.61
2011   48.00   43.40     First Quarter   48.00   43.40     Second Quarter   47.64   39.49     Third Quarter   42.29   29.27     Fourth Quarter   37.02   28.38     2012	Third Quarter	41.64	35.63
2011   48.00   43.40     First Quarter   48.00   43.40     Second Quarter   47.64   39.49     Third Quarter   42.29   29.27     Fourth Quarter   37.02   28.38     2012	Fourth Quarter	42.67	<u>36.96</u>
Second Quarter   47.64   39.49     Third Quarter   42.29   29.27     Fourth Quarter   37.02   28.38     2012			
Third Quarter   42.29   29.27     Fourth Quarter   37.02   28.38     2012	First Quarter	48.00	43.40
Fourth Quarter   37.02   28.38     2012	Second Quarter	47.64	39.49
2012   46.27   34.91     First Quarter   46.13   31.00     Second Quarter   41.57   33.90     Fourth Quarter   44.53   39.29     2013   1   1     First Quarter   51.00   44.57     Second Quarter   55.62   46.64     Third Quarter   56.67   50.32     Fourth Quarter   58.48   50.75     Pourth Quarter   68.107   54.31     Second Quarter   61.07   54.31     Second Quarter   61.63   55.56     Fourth Quarter   63.15   55.08     2014   1   1     First Quarter   63.15   55.56     Fourth Quarter   63.15   55.56     Fourth Quarter   63.15   55.08     2015   1   1     First Quarter   62.49   54.38     Second Quarter   69.75   59.95	Third Quarter	42.29	29.27
First Quarter   46.27   34.91     Second Quarter   46.13   31.00     Third Quarter   41.57   33.90     Fourth Quarter   44.53   39.29     2013	Fourth Quarter	37.02	28.38
Second Quarter   46.13   31.00     Third Quarter   41.57   33.90     Fourth Quarter   44.53   39.29     2013	2012		
Third Quarter   41.57   33.90     Fourth Quarter   44.53   39.29     2013	First Quarter	46.27	34.91
Third Quarter   41.57   33.90     Fourth Quarter   44.53   39.29     2013	Second Quarter	46.13	31.00
2013 51.00 44.57   First Quarter 55.62 46.64   Second Quarter 56.67 50.32   Fourth Quarter 58.48 50.75   2014 61.07 54.31   First Quarter 60.67 53.31   Second Quarter 61.63 55.56   Fourth Quarter 61.63 55.56   First Quarter 63.15 55.08   2015 55.08 59.95	Third Quarter	41.57	
First Quarter   51.00   44.57     Second Quarter   55.62   46.64     Third Quarter   56.67   50.32     Fourth Quarter   58.48   50.75     2014       First Quarter   61.07   54.31     Second Quarter   60.67   53.31     Third Quarter   61.63   55.56     Fourth Quarter   61.63   55.56     Fourth Quarter   63.15   55.08     2015        First Quarter   62.49   54.38   59.95	Fourth Quarter	44.53	<u>39.29</u>
Second Quarter   55.62   46.64     Third Quarter   56.67   50.32     Fourth Quarter   58.48   50.75     2014	2013		
Third Quarter   56.67   50.32     Fourth Quarter   58.48   50.75     2014	First Quarter	51.00	44.57
Fourth Quarter   58.48   50.75     2014	Second Quarter	55.62	46.64
2014   61.07   54.31     First Quarter   60.67   53.31     Second Quarter   61.63   55.56     Third Quarter   63.15   55.08     2015       First Quarter   62.49   54.38     Second Quarter   69.75   59.95	Third Quarter	56.67	50.32
First Quarter   61.07   54.31     Second Quarter   60.67   53.31     Third Quarter   61.63   55.56     Fourth Quarter   63.15   55.08     2015       First Quarter   62.49   54.38     Second Quarter   69.75   59.95	Fourth Quarter	58.48	<u>50.75</u>
Second Quarter   60.67   53.31     Third Quarter   61.63   55.56     Fourth Quarter   63.15   55.08     2015       First Quarter   62.49   54.38     Second Quarter   69.75   59.95	2014		
Third Quarter   61.63   55.56     Fourth Quarter   63.15   55.08     2015       First Quarter   62.49   54.38     Second Quarter   69.75   59.95	First Quarter	61.07	54.31
Fourth Quarter   63.15   55.08     2015	Second Quarter	60.67	53.31
2015   62.49   54.38     First Quarter   69.75   59.95	Third Quarter	61.63	55.56
First Quarter   62.49   54.38     Second Quarter   69.75   59.95	Fourth Quarter	63.15	<u>55.08</u>
Second Quarter 69.75 59.95	2015		
	First Quarter	62.49	54.38
Third Quarter 70.08 59.84	Second Quarter	69.75	59.95
	Third Quarter	70.08	59.84

Fourth Quarter	68.46	<u>59.99</u>
2016		
First Quarter (through January 20, 2016)	63.73	55.51



This historical data on the Underlying Stock is not necessarily indicative of the future performance of theUnderlying Stock or what the value of the notes may be. Any historical upward or downward trend in the price per share of the Underlying Stock during any period set forth above is not an indication that the price per share of the Underlying Stock is more or less likely to increase or decrease at any time over the term of the notes.

Before investing in the notes, you should consult publicly available sources for the prices and trading pattern of the Underlying Stock.





# Supplement to the Plan of Distribution; Conflicts of Interest

Under our distribution agreement with MLPF&S, MLPF&S will purchase the notes from us as principal at the public offering price indicated on the cover of this term sheet, less the indicated underwriting discount.

MLPF&S, a broker-dealer subsidiary of BAC, is a member of the Financial Industry Regulatory Authority, Inc. ("FINRA") and will participate as selling agent in the distribution of the notes. Accordingly, offerings of the notes will conform to the requirements of Rule 5121 applicable to FINRA members MLPF&S may not make sales in this offering to any of its discretionary accounts without the prior written approval of the account holder.

We may deliver the notes against payment therefor in New York, New York on a date that is greater than three business days following the pricing date. Under Rule 15c6-1 of the Securities Exchange Act of 1934, trades in the secondary market generally are required to settle in three business days, unless the parties to any such trade expressly agree otherwise. Accordingly, if the initial settlement of the notes occurs more than three business days from the pricing date, purchasers who wish to trade the notes more than three business days prior to the original issue date will be required to specify alternative settlement arrangements to prevent a failed settlement.

The notes will not be listed on any securities exchange. In the original offering of the notes, the notes will be sold in minimum investment amounts of 100 units. If you place an order to purchase the notes, you are consenting to MLPF&S acting as a principal in effecting the transaction for your account.

MLPF&S will not receive an underwriting discount for notes sold to certain fee-based trusts and fee-based discretionary accounts managed by U.S. Trust operating through Bank of America, N.A.

MLPF&S may repurchase and resell the notes, with repurchases and resales being made at prices related to then-prevailing market prices or at negotiated prices and these will include MLPF&S's trading commissions and mark-ups. MLPF&S may act as principal or agent in these market-making transactions; however, it is not obligated to engage in any such transactions. At MLPF&S's discretion, for a short, undetermined initial period after the issuance of the notes, MLPF&Smay after to buy the notes in the secondary market at a price that may exceed the initial estimated value of the notes. Any price offered by MLPF&S for the notes will be based on then-prevailing market conditions and other considerations, including the performance of the Underlying Stock and the remaining term of the notes. However, neither we nor any of ouraffiliates is obligated to purchase your notes at any price, or at any time, and we cannot assure you that we or any of our affiliates will purchase your notes at a price that equals or exceeds the initial estimated value of the notes.

The value of the notes shown on your account statementwill be based on MLPF&S's estimate of the value of the notes if MLPF&S or another of our affiliates were to make a market in the notes, which it is not obligated to do. That estimate will be based upon the price that MLPF&S may payfor the notes in light of then-prevailing market conditions and other considerations, as mentioned above, and will include transaction costs. At certain times, this price may be higher than or lower than the initial estimated value of the notes.

An investor's household, as referenced on the cover of this term sheet, will generally include accounts held by any of the following, as determined by MLPF&S in its discretion and acting in good faith based upon information then available to MLPF&S:

- the investor's spouse (including a domestic partner), siblings, parents, grandparents, spouse's parents, children and grandchildren, but excluding accounts held by aunts, uncles, cousins, nieces, nephews or any other family relationship not directly above or below the individual investor;
- a family investment vehicle, including foundations, limited partnerships and personal holding companies, but only if the beneficial owners of the vehicle consist solely of the investor or members of the investor's household as described above;
- a trust where the grantors and/or beneficiaries of the trust consist solely of the investor or members of the investor's household as described above; provided that, purchases of the notes by a trust generally cannot be aggregated together with any purchases made by a trustee's personal account.

Purchases in retirement accounts will not be considered part of the same household as an individual investor's personal or other non-retirement account, except for individual retirement accounts ("IRAs"), simplified employee pension plans ("SEPs"), savings incentive match plan for employees ("SIMPLEs"), and single-participant or owners only accounts (i.e., retirement accounts held by self-employed individuals, business owners or partners with no employees other than their spouses).

Please contact your Merrill Lynch financial advisor if you have any questions about the application of these provisions to your specific circumstances or think you are eligible.

```
Autocallable Coupon Bearing Notes
```



# Linked to the Common Stock of JPMorgan Chase & Co., due February, 2017

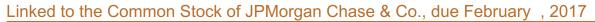
# Structuring the Notes

The notes are our debt securities, the return on which is linked to the performance of the Underlying Stock. As is the case for all of our debt securities, including our marketlinked notes, the economic terms of the notes reflect our actual or perceived creditworthiness at the time of pricing. In addition, because market-linked notes result in increased operational, funding and liability management costs to us, we typically borrow the funds under these notes at a rate that is more favorable to us than the rate that we might pay for a conventional fixed or floating rate debt security. This rate, which we refer to in this term sheet as our internal funding rate, is typically lower than the rate we would pay when we issue conventional fixed or floating rate debt securities. This generally relatively lower internal funding rate, which is reflected in the economic terms of the notes, along with the fees and charges associated with market-linked notes, typically results in the initial estimated value of the notes on the pricing date being less than their public offering price.

Payments on the notes, including the interest payments on the notes and the amount you receive at maturity or upon an automatic call, will be calculated based on the \$10 per unit principal amount The Redemption Amount will depend on the performance of the Underlying Stock. In order to meet these payment obligations, at the time we issue the notes, we may choose to enter into certain hedging arrangements (which may include call options, put options or other derivatives) with MLPF&S or one of its affiliates. The terms of these hedging arrangements are determined by seeking bids from market participants, including MLPF&S and its affiliates, and take into account a number of factors, including our creditworthiness, interest rate movements, the volatility of the Underlying Stock, the tenor of the notes and the tenor of the hedging arrangements. The economic terms of the notes and their initial estimated value depend in part on the terms of these hedging arrangements.

MLPF&S has advised us that the hedging arrangements will include a hedging related charge of approximately \$0.05 per unit, reflecting an estimated profit to be credited to MLPF&S from these transactions. Since hedging entails risk and may be influenced by unpredictable market forces, additional profits and losses from these hedging arrangements may be realized by MLPF&S or any third party hedge providers.

For further information, see "Risk Factors—General Risks Relating to the Notes" beginning on page PS-6 and "Use of Proceeds" on page PS-15 of product supplement CBN-1.



# Summary Tax Consequences

You should consider the U.S. federal income tax consequences of an investment in the notes, including the following:

- There is no statutory, judicial, or administrative authority directly addressing the characterization of the notes.
  - You agree with us (in the absence of an administrative determination, or judicial ruling to the contrary) to characterize and treat the notes for all tax purposes as an income-bearing single financial contract linked to the Underlying Stock.
  - Under this characterization and tax treatment of the notes, we intend to take the position that the stated periodic interest payments constitute taxable ordinary income to a U.S. holder (as defined beginning on page 99 of the prospectus) at the time received or accrued in accordance with the U.S. holder's regular method of accounting. Upon receipt of a cash payment at maturity or upon a sale or exchange of the notes prior to maturity (other than amounts representing accrued stated periodic interest payments), a U.S. holder generally will recognize capital gain or loss. This capital gain or loss if you hold the notes for more than one year.
  - No assurance can be given that the IRS or any court will agree with this characterization and tax treatment.

You should consult your own tax advisor concerning the U.S. federal income tax consequences to you of acquiring, owning, and disposing of the notes, as well as any tax consequences arising under the laws of any state, local, foreign, or other tax jurisdiction and the possible effects of changes in U.S. federal or other tax laws. You should review carefully the discussion under the section entitled "U.S. Federal Income Tax Summary" beginning on page PS-29 of product supplement CBN-1.

# Where You Can Find More Information

We have filed a registration statement (including a product supplement, a prospectus supplement, and a prospectus) with the SEC for the offering to which this term sheet relates. Before you invest, you should read the Note Prospectus, including this term sheet, and the other documents that we have filed with the SEC, for more complete information about us and this offering. You may get these documents without cost by visiting EDGAR on the SEC website at www.sec.gov. Alternatively, we, any agent, or any dealer participating in this offering will arrange to send you these documents if you so request by calling MLPF&S toll-free at 1-800-294-1322.

# Market-Linked Investments Classification



MLPF&S classifies certain market-linked investments (the "Market-Linked Investments") into categories, each with different investment characteristics. The following description is meant solely for informational purposes and is not intended to represent any particular Enhanced Income Market-Linked Investment or guarantee any performance.

Enhanced Income Market-Linked Investments are short- to medium-term market-linked notes that offer you a way to enhance your income stream, either through variable or fixed-interest coupons, an added payout at maturity based on the performance of the linked asset, or both. In exchange for receiving current income, you will generally forfeit upside potential on the linked asset. Even so, the prospect of higher interest payments and/or an additional payout may equate to a higher return potential than you may be able to find through other fixed-income securities. Enhanced Income Market-Linked Investments generally do not include market downside protection. The degree to which your principal is repaid at maturity is generally determined by the performance of the linked asset. Although enhanced income streams may help offset potential declines in the asset, you can still lose part or all of your original investment.

**Autocallable Coupon Bearing Notes**