\$93,600,000 Accelerated Return Notes
Linked to the Dow Jones-AIG Commodity Index SM Due
November 7, 2008 (the "Notes")
Final Term Sheet No. 2838

Pricing Date Settlement Date Maturity Date CUSIP No. August 30, 2007 September 7, 2007 November 7, 2008 59022W364

# Merrill Lynch & Co., Inc.

# Accelerated Return Notes\*

- ☐ 3-to-1 upside exposure, subject to a cap of 29.1%
- A maturity of approximately 14 months
- ☐ 1-to-1 downside exposure, with no downside limit
- No listing on any securities exchange

The Notes will have the terms specified in this preliminary term sheet as supplemented by the documents indicated herein under "Additional Note Terms" (together the "Note Prospectus"). Investing in the Notes involves a number of risks. See "Risk Factors" on page TS-5 of this term sheet and beginning on page PS-4 of product supplement ARN-1.

Neither the Securities and Exchange Commission nor any state securities commission has approved or disapproved of these securities or determined if this Note Prospectus is truthful or complete. Any representation to the contrary is a criminal offense.

	Per Unit	Total
Public offering price (1)	\$ 10.00	\$93,600,000
Underwriting discount (1)	\$ .20	\$ 1,872,000
Proceeds, before expenses, to Merrill Lynch & Co., Inc.	\$ 9.80	\$91,728,000

(1) The public offering price and underwriting discount for any purchase of between 100,000 to 299,999 units will be \$9.95 per unit and \$.15 per unit, respectively, for any purchase of between 300,000 to 499,999 units will be \$9.90 per unit and \$.10 per unit, respectively, and for any purchase of 500,000 units or more will be \$9.85 per unit and \$.05 per unit, respectively. The foregoing pricing description will apply to any single transaction by an individual investor.

"Accelerated Return Notes SM" is a service mark of Merrill Lynch & Co., Inc.

"Dow Jones," "AIG" and "Dow Jones-AIG Commodity Index SM" and "DJ-AIGC|SM" are service marks of Dow Jones & Company, Inc. and American International Group, Inc. and have been licensed for use for certain purposes by Merrill Lynch, Pierce, Fenner & Smith Incorporated. Merrill Lynch & Co., Inc. is an authorized sublicensee. The Notes are not sponsored, endorsed, sold or promoted by Dow Jones, AIG International Inc. or American International Group, Inc., and none of Dow Jones, AIG International Inc. or American International Group, Inc. makes any representation regarding the advisability of investing in the Notes.

Merrill Lynch & Co.

August 30, 2007

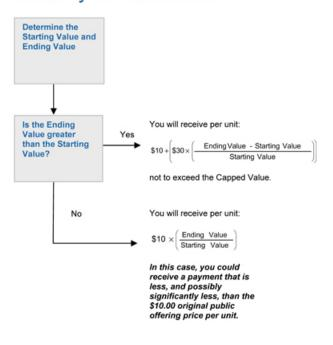
# **Summary**

The Accelerated Return Notes SM Linked to the Dow Jones-AIG Commodity Index SM due November 7, 2008 (the "Notes") are senior, unsecured debt securities of Merrill Lynch & Co., Inc. that provide a leveraged return for investors, subject to a cap, if the level of the Dow Jones-AIG Commodity Index M (the "Index") increases moderately from the Starting Value of the Index, determined on the Pricing Date, to the Ending Value of the Index, determined on the calculation day shortly prior to the maturity date of the Notes. Investors must be willing to forego interest payments on the Notes and willing to accept a return that is capped or a repayment that is less, and potentially significantly less, than the original public offering price of the Notes.

# Terms of the Notes

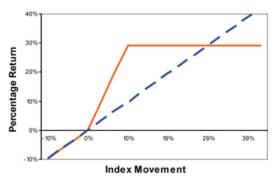
#### Merrill Lynch & Co., Inc. **Original Public** \$10 per unit Offering Price: Term: Approximately 14 months Market Measure: Dow Jones-AIG Commodity Index Starting Value: 165.10 Ending Value: The closing value of the Index on the Calculation Day, subject to a market disruption event, as more fully described in product supplement ARN-1. Calculation Day: The fifth scheduled Market Measure Business Day (as defined in product supplement ARN-1) immediately prior to the maturity date. Capped Value: Will represent a return of 29.1% over the \$10 original public offering price (or \$12.91 per unit of the Notes). Calculation Merrill Lynch, Pierce, Fenner & Smith Incorporated

# Determining Payment at Maturity for the Notes



# Hypothetical Payout Profile

#### Accelerated Return Note



This graph reflects the hypothetical returns on the Notes, including the Capped Value of 29.1%. The orange line reflects the hypothetical returns on the Notes, while the dotted blue line reflects the hypothetical return of an investment in the Index.

This graph has been prepared for purposes of illustration only. Your actual return will depend on the actual Ending Value and the term of your investment

# Hypothetical Payments at Maturity

#### Examples

Set forth below are three examples of payment at maturity calculations, including a Starting Value of 165.097, the level of the Index on the Pricing Date, and the Capped Value of \$12.91.

Example 1—The hypothetical Ending Value is 80% of the Starting Value:

Starting Value: 165.10

Hypothetical Ending Value: 132.08

$$$10 \times \left(\frac{132.08}{165.10}\right) = $8.00$$

Payment at maturity (per unit) = \$8.00

Example 2—The hypothetical Ending Value is 103% of the Starting Value:

Starting Value: 165.10

Hypothetical Ending Value: 170.05

$$$10 + ($30 \times (\frac{170.05 - 165.10}{165.10})) = $10.90$$

Payment at maturity (per unit) = \$10.90

**Example 3**—The hypothetical Ending Value is 120% of the Starting Value:

Starting Value: 165.10

Hypothetical Ending Value: 198.12

$$$10 + ($30 \times (\frac{198.12 - 165.10}{165.10})) = $16.00$$

Payment at maturity (per unit) = \$12.91 (Payment at maturity cannot be greater than the Capped Value)

## Accelerated Return Notes\*

Linked to the Dow Jones-AIG Commodity Index<sup>SM</sup> Due November 7, 2008

The following table illustrates, for a Starting Value of 165.10 (the closing value of the Index on the Pricing Date) and a range of hypothetical Ending Values of the Index:

- 1 the percentage change from the Starting Value to the hypothetical Ending Value;
- the total amount payable on the maturity date per unit;
- the total rate of return to holders of the Notes;
- the pretax annualized rate of return to holders of the Notes; and
- the pretax annualized rate of return of a hypothetical investment in the commodities included in the Index.

The table below includes the Capped Value of \$12.91.

Hypothetical Ending Value	Percentage change from the Starting Value to the hypothetical Ending Value	Total amount payable on the maturity date per unit	Total rate of return on the Notes	Pretax annualized rate of return on the Notes (1)	Pretax annualized rate of return of the Index Components (1)(2)
82.55	-50.00%	\$5.00	-50.00%	-51.40%	-51.40%
99.06	-40.00%	\$6.00	-40.00%	-39.32%	-39.32%
115.57	-30.00%	\$7.00	-30.00%	-28.35%	-28.35%
132.08	-20.00%	\$8.00	-20.00%	-18.24%	-18.24%
148.59	-10.00%	\$9.00	-10.00%	-8.83%	-8.83%
151.89	-8.00%	\$9.20	-8.00%	-7.02%	-7.02%
155.19	-6.00%	\$9.40	-6.00%	-5.23%	-5.23%
158.49	-4.00%	\$9.60	-4.00%	-3.47%	-3.47%
161.80	-2.00%	\$9.80	-2.00%	-1.72%	-1.72%
165.10 (3)	0.00%	\$10.00	0.00%	0.00%	0.00%
168.40	2.00%	\$10.60	6.00%	5.06%	1.70%
171.70	4.00%	\$11.20	12.00%	9.95%	3.39%
175.00	6.00%	\$11.80	18.00%	14.70%	5.06%
178.30	8.00%	\$12.40	24.00%	19.31%	6.71%
181.61	10.00%	\$12.91 (4)	29.10%	23.14%	8.34%
198.12	20.00%	\$12.91	29.10%	23.14%	16.25%
214.63	30.00%	\$12.91	29.10%	23.14%	23.80%

- (1) The annualized rates of return specified in this column are calculated on a semiannual bond equivalent basis and assume an investment term from September 7, 2007 to November 7, 2008, a term equal to that of the Notes.
- (2) This rate of return assumes:
  - (a) a percentage change in the aggregate price of the Index Components (as defined below) included in the Index that equals the percentage change in the Index from the Starting Value to the relevant hypothetical Ending Value; and
  - (b) no transaction fees or expenses.
- (3) This is the Starting Value.
- (4) The total amount payable on the maturity date per unit of the Notes cannot exceed \$12.91.

The above figures are for purposes of illustration only. The actual amount received by you and the resulting total and pretax annualized rates of return will depend on the actual Ending Value and term of your investment.

#### Accelerated Return Notes\*

Linked to the Dow Jones-AIG Commodity Index<sup>SM</sup> Due November 7, 2008

## Risk Factors

An investment in the Notes involves significant risks. The following is a list of certain of the risks involved in investing in the Notes. You should carefully review the more detailed explanation of risks relating to the Notes in the "Risk Factors" sections included in the product supplement and MTN prospectus supplement identified below under "Additional Note Terms". We also urge you to consult your investment, legal, tax, accounting and other advisers before you invest in the Notes.

- Your investment may result in a loss.
- Your yield may be lower than the yield on other debt securities of comparable maturity.
- Your return is limited and may not reflect the return on a direct investment in the Index Components
- You must rely on your own evaluations regarding the merits of an investment linked to the Index
- The value of a commodity futures contract included in the Index that is traded in currencies other than U.S. dollars will not be adjusted for changes in exchange rates that might affect such contract and consequently the level of the Index.
- A trading market for the Notes is not expected to develop and, if trading does develop, the market price you may receive for your Notes on a date prior to the stated maturity date will be affected by this and other important factors including our costs of developing, hedging and distributing the Notes. The publisher of the Index may adjust the Index in a way that affects its level, and such publisher has no obligation to consider your interests.
- Many factors affect the trading value of the Notes; these factors interrelate in complex ways and the effect of any one factor may offset or magnify the effect of another factor.
- Purchases and sales by us and our affiliates may affect your return
- Potential conflicts of interest could arise.
- Tax consequences are uncertain.
- Ownership of the Notes will not entitle you to any rights with respect to any futures contracts or commodities included in the Index.
- Trading in the Index Components can be volatile based on a number of factors that we cannot control.
- Suspension or disruptions of market trading in the commodity and related futures markets, or in the Index, may adversely affect the value of the Notes.
- The Notes will not be regulated by the CFTC.

# Additional Risk Factors

#### The Index is a rolling index

The Index is composed of futures contracts on physical commodities. Unlike equities, which typically entitle the holder to a continuing stake in a corporation, commodity futures contracts have a set expiration date and normally specify a certain date for delivery of the underlying physical commodity. In the case of the Index, as the exchange-traded futures contracts that comprise the Index approach the month before expiration, they are replaced by contracts that have a later expiration. This process is referred to as "rolling". If the market for these contracts is (putting aside other considerations) in "backwardation", where the prices are lower in the distant delivery months than in the nearer delivery months, the sale of the nearer delivery month contract would take place at a price that is higher than the price of the distant delivery month contract, thereby creating a positive "roll yield". There is no indication that these markets will consistently be in backwardation or that there will be roll yield in future performance. Instead, these markets may trade in "contango." Contango markets are those in which the prices of contracts are higher in the distant delivery months than in the nearer delivery months. Certain of the commodities included in the Index have historically traded in contango markets. These "roll yields" could affect the level of the Index and the value of the Notes.

#### The Notes include the risk of concentrated positions in one or more commodity sectors

The exchange-traded physical commodities underlying the futures contracts included in the Index from time to time are heavily concentrated in a limited number of sectors, particularly energy and agriculture. An investment in the Notes may therefore carry risks similar to a concentrated securities investment in a limited number of industries or sectors. For example, approximately 34% of the component commodities of the Index are energy oriented. Accordingly, a decline in value of commodity futures traded in this sector would adversely affect the performance of the Index. Technological advances or the discovery of new oil reserves could lead to increases in worldwide production of oil and corresponding decreases in the price of crude oil. In addition, further development and commercial exploitation of alternative energy sources, including solar, wind or geothermal energy, could lessen the demand for crude oil products and result in lower prices. Absent amendment of the Index to lessen or eliminate the concentration of existing energy contracts in the Index or to broaden the Index to account for such developments, the level of the Index and hence the value of the Notes could decline. Two other sectors each represent approximately 20% of the component commodities of the Index. See "The Index" below.

## The Notes are linked to the Dow Jones-AIG Commodity Index and not the Dow Jones-AIG Commodity Index Total Return SM

The Notes are linked to the Dow Jones-AIG Commodity Index, and not the Dow Jones-AIG Commodity Index Total Return. The Dow Jones-AIG Commodity Index reflects returns that are potentially available through an unleveraged investment in the Index Components. The Dow Jones-AIG Commodity Index Total Return is a total return index which, in addition to reflecting the same returns of the Dow Jones-AIG Commodity Index, also reflects interest that could be earned on cash collateral invested in hypothetical three-month U.S. Treasury bills. Because the Notes are linked to the Dow Jones-AIG Commodity Index and not the Dow Jones-AIG Commodity Index Total Return, the return from an investment in the Notes will not reflect this total return feature.

## **Investor Considerations**

You may wish to consider an investment in the Notes if:

- You anticipate that the Index will appreciate moderately from the Starting Value to the Ending Value.
- You accept that your investment may result in a loss, which could be significant, if the level of the Index decreases from the Starting Value to the Ending Value.
- You accept that the return on the Notes will not exceed the Capped Value.
- You are willing to forego interest payments on the Notes, such as fixed or floating rate interest paid on traditional interest bearing debt securities.
- You want exposure to the Index with no expectation of any rights with respect to any futures contracts or commodities included in or tracked by the Index.
- You are willing to accept that a trading market for the Notes is not expected to develop.

#### The Notes may not be appropriate investments for you if:

- You anticipate that the Index will depreciate from the Starting Value to the Ending Value or that the Index will not appreciate sufficiently over the term of the Notes to provide you with your desired return.
- You are seeking principal protection or preservation of capital.
- You seek a return on your investment that will not be capped at a percentage of 29.1%.
- You seek interest payments or other current income on your investment.
- You want an investment that provides you with rights with respect to the futures contracts or commodities included in or tracked by the Index.
- You want assurances that there will be a liquid market if and when you want to sell the Notes prior to maturity.

## Other Provisions

We may deliver the Notes against payment therefor in New York, New York on a date that is greater than three business days following the Pricing Date. Under Rule 15c6-1 of the Securities Exchange Act of 1934, trades in the secondary market generally are required to settle in three business days, unless the parties to any such trade expressly agree otherwise. Accordingly, if the initial settlement on the Notes occurs more than three business days from the Pricing Date, purchasers who wish to trade Notes more than three business days prior to the original issue date will be required to specify alternative settlement arrangements to prevent a failed settlement.

# The Index

#### The Dow Jones-AIG Commodity Index

The Index is a proprietary index that was created by Dow Jones & Company, Inc. and AIG International Inc. to provide a liquid and diversified benchmark for commodities investments. The Index was established on July 14, 1998 and is currently comprised of futures contracts (each, an "Index Component") on nineteen physical commodities. A commodity futures contract is an agreement that provides for the purchase and sale of a specified type and quantity of a commodity during a stated delivery month for a fixed price. The nineteen commodities that currently comprise the Index (the "Index Commodities") are: aluminum; coffee; copper; corn; cotton; crude oil; gold; heating oil; lean hogs; live cattle; natural gas; nickel; silver; soybeans; soybean oil; sugar; unleaded gasoline; wheat; and zinc. Futures contracts on the Index are currently listed for trading on the Chicago Board of Trade (the "CBOT"). The Index Commodities currently trade on United States exchanges, with the exception of aluminum, nickel and zinc, which trade on the London Metal Exchange (the "LME"). Information with respect to the Index provided herein are intended to supplement and should be read together with the discussion under the heading "The Dow Jones-AIG Commodity Index" beginning on page IS-54 of the index supplement I-1.

#### **Current Designated Contracts for Each Index Commodity**

The Designated Contracts (as defined in the index supplement I-1) for the Index Commodities included in the Index are traded on the CBOT, the LME, the Coffee, Sugar & Cocoa Exchange (the "CSCE"), the Commodities Exchange (the "COMEX"), the New York Cotton Exchange (the "NYCE") and the New York Mercantile Exchange (the "NYMEX") and are as follows:

Index Commodity	Designated Contract and Price Quote	Current Weighting of Designated Contract(1)	Exchange	Units
Aluminum	High Grade Primary Aluminum \$/metric ton	5.77%	LME	25 metric tons
Coffee	Coffee "C" cents/pound	2.57%	CSCE	37,500 lbs
Copper	High Grade Copper(2) cents/pound	7.20%	COMEX	25,000 lbs
Corn	Corn cents/bushel	4.62%	CBOT	5,000 bushels
Cotton	Cotton cents/pound	3.00%	NYCE	50,000 lbs
Crude Oil	Light, Sweet Crude Oil \$/barrel	14.16%	NYMEX	1,000 barrels
Gold	Gold \$/troy oz.	6.64%	COMEX	100 troy oz.
Heating Oil	Heating Oil cents/gallon	4.31%	NYMEX	42,000 gallons
Lean Hogs	Lean Hogs cents/pound	2.98%	CME	40,000 lbs
Live Cattle	Live Cattle cents/pound	5.62%	CME	40,000 lbs
Natural Gas	Henry Hub Natural Gas \$/mmbtu	11.13%	NYMEX	10,000 mmbtu
Nickel	Primary Nickel \$/metric ton	2.13%	LME	6 metric tons
Silver	Silver cents/troy oz.	1.95%	COMEX	5,000 troy oz.
Soybeans	Soybeans cents/bushel	8.90%	CBOT	5,000 bushels
Soybean Oil	Soybean Oil cents/pound	3.25%	СВОТ	60,000 lbs
Sugar	World Sugar No. 11 cents/pound	2.35%	CSCE	112,000 lbs
Unleaded Gasoline	Reformulated Gasoline Blendstock for Oxygen Blending cents/gallon	4.40%	NYMEX	42,000 gallons
Wheat	Wheat cents/bushel	7.01%	CBOT	5,000 bushels
Zinc	Special High Grade Zinc \$/metric ton	2.00%	LME	25 metric tons

- (1) Reflects the approximate weightings as of the Pricing Date of the nineteen commodities currently included in the Index.
- (2) The Index uses the high grade copper contract traded on the COMEX Division of the NYMEX for Copper contract prices and LME volume data in determining the weighting for the Index.

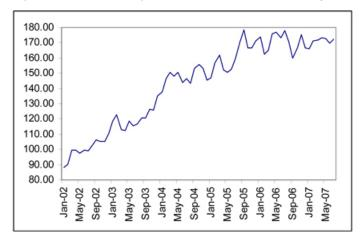
#### **Commodity Groups**

The weightings by Index Commodity Groups are as follows:

#### Dow Jones-AIG Commodity Index Weighting by Commodity Group as of The Pricing Date

Base Metals	17.11%
Energy	34.00%
Grains	20.54%
Precious Metals	8.58%
Livestock	8.60%
Softs	7.91%
Vegetable Oil	3.25%

The following graph sets forth the historical performance of the Index in the period from January 2002 through July 2007. This historical data on the Index is not necessarily indicative of the future performance of the Index or what the value of the Notes may be. Any historical upward or downward trend in the level of the Index during any period set forth below is not an indication that the Index is more or less likely to increase or decrease at any time over the term of the Notes. On the Pricing Date, the closing level of the Index was 165.10.



The information on the Index provided in this document should be read together with the discussion under the heading "The Dow Jones-AIG Commodity Index" beginning on page IS-53 of the index supplement I-1.

#### Accelerated Return Notes

Linked to the Dow Jones-AIG Commodity Index<sup>SM</sup> Due November 7, 2008

## Certain U.S. Federal Income Taxation Considerations

Set forth below is a summary of certain U.S. federal income tax considerations relating to an investment in the Notes. The following summary is not complete and is qualified in its entirety by the discussion under the section entitled "United States Federal Income Taxation" in the accompanying product supplement ARN-1 and MTN prospectus supplement, which you should carefully review prior to investing in the Notes.

General. There are no statutory provisions, regulations, published rulings or judicial decisions addressing or involving the characterization and treatment, for United States federal income tax purposes, of the Notes or securities with terms substantially the same as the Notes. Accordingly, the proper United States federal income tax characterization and treatment of the Notes is uncertain. Pursuant to the terms of the Notes, ML&Co. and every holder of a Note agree (in the absence of an administrative determination, judicial ruling or other authoritative guidance to the contrary) to characterize and treat a Note for all tax purposes as a pre-paid cash-settled forward contract linked to the level of the Index. Due to the absence of authorities that directly address instruments that are similar to the Notes, significant aspects of the United States federal income tax consequences of an investment in the Notes are not certain, and no assurance can be given that the Internal Revenue Service (the "IRS") or the courts will agree with the characterization and tax treatment described above. Accordingly, prospective purchasers are urged to consult their own tax advisors regarding the United States federal income tax consequences of an investment in the Notes (including alternative characterizations and tax treatments of the Notes) and with respect to any tax consequences arising under the laws of any state, local or foreign taxing jurisdiction.

Payment on the Maturity Date. Assuming that the Notes are properly characterized and treated as pre-paid cash-settled forward contracts linked to the level of the Index, upon the receipt of cash on the maturity date of the Notes, a U.S. Holder (as defined in the accompanying product supplement ARN-1) will recognize gain or loss. The amount of such gain or loss will be the extent to which the amount of the cash received differs from the U.S. Holder's tax basis in the Note. A U.S. Holder's tax basis in a Note generally will equal the amount paid by the U.S. Holder to purchase the Note. It is uncertain whether any such gain or loss would be treated as ordinary income or loss or capital gain or loss. Absent a future clarification in current law (by an administrative determination, judicial ruling or otherwise), where required, ML&Co. intends to report any such gain or loss to the IRS in a manner consistent with the treatment of such gain or loss as capital gain or loss. If such gain or loss is treated as capital gain or loss, depending upon the U.S. Holder's holding period for the Notes as of the maturity date.

Sale or Exchange of the Notes. Assuming that the Notes are properly characterized and treated as pre-paid cash-settled forward contracts linked to the level of the Index, upon a sale or exchange of a Note prior to the maturity date of the Notes, a U.S. Holder will generally recognize capital gain or loss in an amount equal to the difference between the amount realized on such sale or exchange and such U.S. Holder's tax basis in the Note so sold or exchanged. Any such capital gain or loss will be short-term or long-term capital gain or loss, depending upon the U.S. holder's holding period for the Notes as of the date of such sale or exchange.

Prospective purchasers of the Notes should consult their own tax advisors concerning the tax consequences, in light of their particular circumstances, under the laws of the United States and any other taxing jurisdiction, of the purchase, ownership and disposition of the Notes. See the discussion under the section entitled "United States Federal Income Taxation" in the accompanying product supplement ARN-1.

# **Experts**

The consolidated financial statements, the related financial statement schedule, and management's report on the effectiveness of internal control over financial reporting incorporated in this term sheet by reference from ML&Co.'s Annual Report on Form 10-K for the year ended December 29, 2006 have been audited by Deloitte & Touche LLP, an independent registered public accounting firm, as stated in their reports, which are incorporated herein by reference (which reports (1) express an unqualified opinion on the consolidated financial statements and the related financial statement schedule and include an explanatory paragraph regarding the change in accounting method in 2006 for share-based payments to conform to Statement of Financial Accounting Statement value (2) express an unqualified opinion on management's assessment regarding the effectiveness of internal control over financial reporting, and (3) express an unqualified opinion on the effectiveness of internal control over financial reporting), and have been so incorporated in reliance upon the reports of such firm given upon their authority as experts in accounting and auditing.

With respect to the unaudited condensed consolidated interim financial information for the three-month periods ended March 30, 2007 and March 31, 2006, and the three-month and six-month periods ended June 29, 2007 and June 30, 2006 which are incorporated herein by reference, Deloitte & Touche LLP, an independent registered public accounting firm, have applied limited procedures in accordance with the standards of the Public Company Accounting Oversight Board (United States) for a review of such information. However, as stated in their reports included in ML&Co.'s Quarterly Reports on Form 10-Q for the quarters ended March 30, 2007 and June 29, 2007 (which reports include an explanatory paragraph regarding the adoption of Statement of Financial Accounting Standards No. 157, "Fair Value Measurement", Statement of Financial Accounting Standards No. 159, "The Fair Value Option for Financial Assets and Financial Liabilities—Including an amendment of FASB Statement No. 115," and FASB Interpretation No. 48, "Accounting for Uncertainty in Income Taxes, an Interpretation of FASB Statement No. 109.") and incorporated by reference herein, they did not audit and they do not express an opinion on that interim financial information. Accordingly, the degree of reliance on their reports on such information should be restricted in light of the limited nature of the review procedures applied. Deloitte & Touche LLP are not subject to the liability provisions of Section 11 of the Securities Act of 1933 for their reports on the unaudited condensed consolidated interim financial information because those reports are not "reports" or a "part" of the registration statement prepared or certified by an accountant within the meaning of Sections 7 and 11 of the Act.

### Accelerated Return Notes™

Linked to the Dow Jones-AIG Commodity Index<sup>SM</sup> Due November 7, 2008

## **Additional Note Terms**

You should read this preliminary term sheet, together with the documents listed below (collectively, the "Note Prospectus"), which together contain the terms of the Notes and supersede all prior or contemporaneous oral statements as well as any other written materials. You should carefully consider, among other things, the matters set forth under "Risk Factors" in the sections indicated on the cover of this term sheet. The Notes involve risks not associated with conventional debt securities. We urge you to consult your investment, legal, tax, accounting and other advisers before you invest in the Notes.

You may access the following documents on the SEC Website at www.sec.gov as follows (or if such address has changed, by reviewing our filings for the relevant date on the SEC Website):

- Product supplement ARN-1 dated June 6, 2007:
  - http://www.sec.gov/Archives/edgar/data/65100/000119312507130792/d424b2.htm
- Index supplement I-1 dated June 6, 2007:
  - http://www.sec.gov/Archives/edgar/data/65100/000119312507130785/d424b2.htm
- MTN prospectus supplement, dated March 31, 2006:
  - http://www.sec.gov/Archives/edgar/data/65100/000119312506070946/d424b5.htm
- ☐ General prospectus supplement dated March 31, 2006:
  - http://www.sec.gov/Archives/edgar/data/65100/000119312506070973/d424b5.htm
- Prospectus dated March 31, 2006:
  - $\underline{\text{http://www.sec.gov/Archives/edgar/data/65100/000119312506070817/ds3asr.htm}}$

Our Central Index Key, or CIK, on the SEC Website is 65100. References in this term sheet to "ML&Co.", "we", "us" and "our" are to Merrill Lynch & Co., Inc., and references to "MLPF&S" are to Merrill Lynch, Pierce, Fenner & Smith Incorporated.

ML&Co. has filed a registration statement (including a prospectus) with the Securities and Exchange Commission (the "SEC") for the offering to which this term preliminary sheet relates. Before you invest, you should read the prospectus in that registration statement, and the other documents relating to this offering that ML&Co. has filed with the SEC for more complete information about ML&Co. and this offering. You may get these documents without cost by visiting EDGAR on the SEC Website at <a href="www.sec.gov.">www.sec.gov.</a>. Alternatively, ML&Co., any agent or any dealer participating in this offering, will arrange to send you the Note Prospectus if you so request by calling toll-free 1-866-500-5408.