#### Subject to Completion Preliminary Term Sheet dated May 23, 2008

Units Accelerated Return Notes Linked to the Technology Select Sector Index due August , 2009 \$10 principal amount per unit Term Sheet No. Merrill Lynch & Co., Inc.	Expected Pricing Date* Settlement Date* Maturity Date* CUSIP No.	June , 2008 July , 2008 August , 2009
CS   Accelerated Return	Notes <sup>SM</sup>	
<ul> <li>3-to-1 upside exposure, subject to a cap of 10</li> <li>A maturity of approximately 14 months</li> <li>1-to-1 downside exposure, with no downside</li> <li>No periodic interest payments</li> <li>Application made to list on AMEX under the s</li> </ul>	limit	STRUCTURED INVESTMENTS
ES M	errill Lynch	

The Notes will have the terms specified in this term sheet as supplemented by the documents indicated herein under "Additional Note Terms" (together the "Note Prospectus"). Investing in the Notes involves a number of risks. See "Risk Factors" on page TS-5 of this term sheet and beginning on page PS-4 of product supplement ARN-4.

In connection with this offering, each of Merrill Lynch, Pierce, Fenner & Smith Incorporated and its broker-dealer affiliate First Republic Securities Company, LLC is acting in its capacity as a principal.

Neither the Securities and Exchange Commission nor any state securities commission has approved or disapproved of these securities or determined if this Note Prospectus is truthful or complete. Any representation to the contrary is a criminal offense.

	Per Unit	Total
Public offering price (1)	\$10.00	\$
Underwriting discount (1)	\$.20	\$
Proceeds, before expenses, to Merrill Lynch & Co., Inc.	\$9.80	\$

(1) The public offering price and underwriting discount for any purchase of 500,000 units or more in a single transaction by an individual investor will be \$9.95 per unit and \$.15 per unit, respectively.

\*Depending on the date the Notes are priced for initial sale to the public (the "Pricing Date"), which may be in June or July 2008, the settlement date may occur in June or July 2008 and the maturity date may occur in August or September 2009. Any reference in this term sheet to the month in which the settlement date or maturity date will occur is subject to change as specified above. "ARNs<sup>®</sup>" is a registered service mark of Merrill Lynch & Co., Inc.

"Standard & Poor's<sup>®</sup>", "S&P 500<sup>®</sup>" and "S&P<sup>®</sup>" are trademarks of The McGraw-Hill Companies, Inc. and have been licensed for use by Merrill Lynch, Pierce, Fenner & Smith Incorporated. Merrill Lynch & Co., Inc. is an authorized sublicensee.







#### Summary

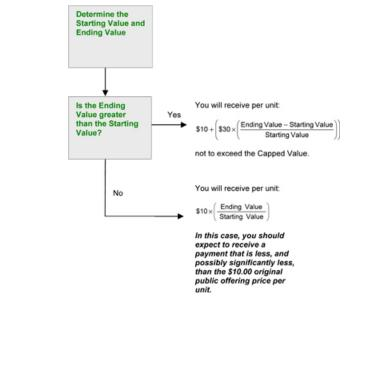
The Accelerated Return Notes <sup>SM</sup> Linked to the Technology Select Sector Index due August , 2009 (the "Notes") are senior, unsecured debt securities of Merrill Lynch & Co., Inc. that provide a leveraged return for investors, subject to a cap, if the level of the Technology Select Sector Index (the "Index") increases moderately from the Starting Value of the Index, determined on the Pricing Date, to the Ending Value of the Index, determined on Calculation Days shortly prior to the maturity date of the Notes. Investors must be willing to forego interest payments on the Notes and willing to accept a return that is capped or a repayment that is less, and potentially significantly less, than the original public offering price of the Notes.

2009

### Terms of the Notes

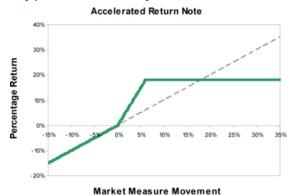
Issuer:	Merrill Lynch & Co., Inc.
Original Public Offering Price:	\$10 per unit
Term:	Approximately 14 months
Market Measure:	Technology Select Sector Index
Starting Value:	The closing level of the Index on the Pricing Date. The Starting Value for the Notes will be determined on the Pricing Date and will be set forth in the final term sheet made available in connection with sales of the Notes.
Ending Value:	The average of the closing levels of the Index for the first five Calculation Days (as defined in product supplement ARN-4) during the Calculation Period shortly before the maturity date of the Notes as more fully described in product supplement ARN-4.
Capped Value:	Will represent a return of 16% to 20% over the \$10 original public offering price (or \$11.60 to \$12.00 per unit of the Notes). The actual Capped Value of the Notes will be determined on the Pricing Date and will be set forth in the final term sheet made available in connection with sales of the Notes.
Calculation Period:	The period from and including the seventh scheduled Market Measure Business Day (as defined in product supplement ARN-4) before the maturity date to and including the second scheduled Market Measure Business Day before the maturity date. Fewer Business Days and even a single Business Day could be used in case of Market Disruption Event(s) as more fully described in product supplement ARN-4.
Calculation Agent:	Merrill Lynch, Pierce, Fenner & Smith Incorporated

# Determining Payment at Maturity for the Notes





#### Hypothetical Payout Profile



This graph reflects the hypothetical returns on the Notes, assuming a Capped Value of 18%, the midpoint of the range of 16% and 20%. The green line reflects the hypothetical returns on the Notes, while the dotted gray line reflects the hypothetical returns of an investment in the Index excluding dividends.

This graph has been prepared for purposes of illustration only. Your actual return will depend on the actual Ending Value, Capped Value and the term of your investment.

### Hypothetical Payments at Maturity

#### Examples

Set forth below are three examples of payment at maturity calculations (rounded to two decimal places), assuming a hypothetical Starting Value of 254.66, the closing level of the Index on May 16, 2008, and a Capped Value of \$11.80, the midpoint of the range of \$11.60 and \$12.00.

2009

Example 1—The hypothetical Ending Value is 80% of the hypothetical Starting Value:

Hypothetical Starting Value: 254.66 Hypothetical Ending Value: 203.73

$$10 \times \left(\frac{203.73}{254.66}\right) = 8.00$$

Payment at maturity (per unit) = \$8.00

Example 2—The hypothetical Ending Value is 102% of the hypothetical Starting Value:

Hypothetical Starting Value: 254.66 Hypothetical Ending Value: 259.75

$$10 + \left( 30 \times \left( \frac{259.75 - 254.66}{254.66} \right) \right) = 10.60$$

Payment at maturity (per unit) = \$10.60

Example 3—The hypothetical Ending Value is 120% of the hypothetical Starting Value:

Hypothetical Starting Value: 254.66 Hypothetical Ending Value: 305.59

$$10 + \left( 30 \times \left( -\frac{305.59 - 254.66}{254.66} \right) \right) = 16.00$$

Payment at maturity (per unit) = \$11.80

(Payment at maturity cannot be greater than the Capped Value)

TS-3

Accelerated Return Notes®



#### Accelerated Return Notes<sup>SM</sup>

#### Linked to the Technology Select Sector Index Due August , 2009



Index:

- the percentage change from the hypothetical Starting Value to the hypothetical Ending Value;
- the total amount payable on the maturity date per unit;
- the total rate of return to holders of the Notes;
- the pretax annualized rate of return to holders of the Notes; and
- the pretax annualized rate of return of a hypothetical investment in the stocks included in the Index, which includes an assumed aggregate dividend yield of 1.220% per annum, as more fully described below.

The table below assumes a Capped Value of \$11.80, the midpoint of the range of \$11.60 and \$12.00.

Hypothetical Ending Value	Percentage change from the hypothetical Starting Value to the hypothetical Ending Value	Total amount payable on the maturity date per unit	Total rate of return on the Notes	Pretax annualized rate of return on the Notes (1)	Pretax annualized rate of return of the stocks included in the Index (1)(2)
127.33	-50.00%	\$5.00	-50.00%	-51.40%	-49.95%
152.80	-40.00%	\$6.00	-40.00%	-39.32%	-37.95%
178.26	-30.00%	\$7.00	-30.00%	-28.35%	-27.03%
203.73	-20.00%	\$8.00	-20.00%	-18.24%	-16.96%
229.19	-10.00%	\$9.00	-10.00%	-8.83%	-7.58%
234.29	-8.00%	\$9.20	-8.00%	-7.02%	-5.78%
239.38	-6.00%	\$9.40	-6.00%	-5.23%	-4.00%
244.47	-4.00%	\$9.60	-4.00%	-3.47%	-2.24%
249.57	-2.00%	\$9.80	-2.00%	-1.72%	-0.50%
254.66 (3)	0.00%	\$10.00	0.00%	0.00%	1.22%
259.75	2.00%	\$10.60	6.00%	5.06%	2.92%
264.85	4.00%	\$11.20	12.00%	9.95%	4.60%
269.94	6.00%	\$11.80 (4)	18.00%	14.70%	6.27%
275.03	8.00%	\$11.80	18.00%	14.70%	7.91%
280.13	10.00%	\$11.80	18.00%	14.70%	9.54%
305.59	20.00%	\$11.80	18.00%	14.70%	17.44%
331.06	30.00%	\$11.80	18.00%	14.70%	24.98%

- (1) The annualized rates of return specified in this column are calculated on a semiannual bond equivalent basis and assume an investment term from May 21, 2008 to July 21, 2009, a term expected to be similar to that of the Notes.
- (2) This rate of return assumes:
  - (a) a percentage change in the aggregate price of the stocks included in the Index that equals the percentage change in the level of the Index from the hypothetical Starting Value to the relevant hypothetical Ending Value;
  - (b) a constant dividend yield of 1.220% per annum, paid quarterly from the date of initial delivery of the Notes, applied to the level of the Index at the end of each quarter assuming this value increases or decreases linearly from the hypothetical Starting Value to the applicable hypothetical Ending Value; and
  - (c) no transaction fees or expenses.
- (3) This is the hypothetical Starting Value, the closing level of the Index on May 16, 2008. The actual Starting Value will be determined on the Pricing Date and will be set forth in the final term sheet made available in connection with sales of the Notes.
- (4) The total amount payable on the maturity date per unit of the Notes cannot exceed the assumed Capped Value of \$11.80 (the midpoint of the range of \$11.60 and \$12.00).

The above figures are for purposes of illustration only. The actual amount you receive and the resulting total and pretax annualized rates of return will depend on the actual Starting Value, Ending Value, Capped Value and the term of your investment.

TS-4



Linked to the Technology Select Sector Index Due August , 2009



#### **Risk Factors**

An investment in the Notes involves significant risks. The following is a list of certain of the risks involved in investing in the Notes. You should carefully review the more detailed explanation of risks relating to the Notes in the "Risk Factors" sections included in the product supplement and MTN prospectus supplement identified below under "Additional Note Terms". We also urge you to consult your investment, legal, tax, accounting and other advisers before you invest in the Notes.

- Your investment may result in a loss.
- Your yield may be lower than the yield on other debt securities of comparable maturity.
- Your return is limited and may not reflect the return on a direct investment in the stocks included in the Index.
- You must rely on your own evaluations regarding the merits of an investment linked to the Index.
- You will not have the right to receive cash dividends or exercise ownership rights with respect to the stocks included in the Index.
- In seeking to provide investors with what we believe to be commercially reasonable terms for the Notes while providing MLPF&S with compensation for its services, we have considered the costs of developing, hedging and distributing the Notes. If a trading market develops for the Notes (and such a market may not develop), these costs are expected to affect the market price you may receive or be quoted for your Notes on a date prior to the maturity date.
- Many factors affect the trading value of the Notes; these factors interrelate in complex ways and the effect of any one factor may offset or magnify the effect of another factor.
- Purchases and sales of the stocks underlying the Index by us and our affiliates may affect your return.
- Potential conflicts of interest could arise.
- Tax consequences are uncertain.

#### Additional Risk Factors

#### MLPF&S, acting as the Index Compilation Agent, will determine the composition the Index after consultation with Standard & Poor's

The Index is one of the Select Sector Indices. The stocks included in each Select Sector Index, including the Index, are selected by MLPF&S (the "Index Compilation Agent"). The Index Compilation Agent, after consultation with Standard & Poor's, a division of The McGraw-Hill Companies, Inc. ("S&P" or "Standard & Poor's"), assigns a company's stock to a particular Select Sector Index on the basis of the company's sales and earnings composition and the sensitivity of the company's stock price and business results to the common factors that affect other companies in each Select Sector Index. S&P has sole control over the removal of stocks from the S&P 500 Index and the selection of replacement stocks to be added to the S&P 500 Index. However, S&P plays only a consulting role in the Select Sector Index assignment of the S&P 500 Index component stocks, which is the sole responsibility of the Index Compilation Agent. The Index Compilation Agent will compile the Select Sector Indices without regard to the Notes. The Index Compilation Agent has no obligation to take the interests of the Note holders into consideration in compiling the Select Sector Indices, including when compiling the Index.

#### S&P may cause an adjustment to the Index in a way that affects its level, and Standard & Poor's has no obligation to consider your interests

S&P is responsible for calculating and maintaining the S&P 500 Index, from which the stocks included in the Index are selected. S&P can add, delete or substitute the stocks underlying S&P 500 Index or make other methodological changes that could change the level of the S&P 500 Index and therefore the level of the Index. You should realize that the changing of companies included in the Index may affect the Index as a newly added company may perform significantly better or worse than the company or companies it replaces. Additionally, S&P may alter, discontinue or suspend calculation or dissemination of the S&P 500, any of which could adversely affect the value of the Notes. S&P has no obligation to consider your interests in calculating or revising the S&P 500.

#### The American Stock Exchange ("AMEX") may discontinue the calculation or dissemination of the Index or adjust the methodology for calculating the Index in a way that affects its level and AMEX has no obligation to consider your interests

AMEX is responsible for calculating and disseminating the Index. AMEX may make methodological changes that could change the level of the level of the Index. Additionally, AMEX may discontinue or suspend calculation or dissemination of the Index which could adversely affect the value of the Notes. AMEX has no obligation to consider your interests in taking any of the foregoing actions.

Accelerated Return Notes<sup>SM</sup>

TS-5



Linked to the Technology Select Sector Index Due August , 2009



### **Investor Considerations**

#### You may wish to consider an investment in the Notes if:

- You anticipate that the Index will appreciate moderately from the Starting Value to the Ending Value.
- You accept that your investment may result in a loss, which could be significant, if the level of the Index decreases from the Starting Value to the Ending Value.
- You accept that the return on the Notes will not exceed the Capped Value.
- You are willing to forego interest payments on the Notes, such as fixed or floating rate interest paid on traditional interest bearing debt securities.
- You want exposure to the Index with no expectation of dividends or other benefits of owning the underlying securities.
- You are willing to accept that there is no assurance that the Notes will be listed on AMEX and that any listing will not ensure that a trading market will develop for the Notes or that there will be liquidity in the trading market.

The Notes may not be appropriate investments for you if:

- You anticipate that the Index will depreciate from the Starting Value to the Ending Value or that the Index will not appreciate sufficiently over the term of the Notes to provide you with your desired return.
- You are seeking principal protection or preservation of capital.
- You seek a return on your investment that will not be capped at a percentage that will be between 16% and 20%.
- You seek interest payments or other current income on your investment.
- You want to receive dividends or other distributions paid on the stocks included in the Index.
- You want assurances that there will be a liquid market if and when you want to sell the Notes prior to maturity.

### **Other Provisions**

We may deliver the Notes against payment therefor in New York, New York on a date that is greater than three business days following the Pricing Date. Under Rule 15c6-1 of the Securities Exchange Act of 1934, trades in the secondary market generally are required to settle in three business days, unless the parties to any such trade expressly agree otherwise. Accordingly, if the initial settlement on the Notes occurs more than three business days from the Pricing Date, purchasers who wish to trade Notes more than three business days prior to the original issue date will be required to specify alternative settlement arrangements to prevent a failed settlement.

If you place an order to purchase these offered securities, you are consenting to each of MLPF&S and its broker-dealer affiliate First Republic Securities Company LLC, acting as a principal in effecting the transaction for your account. MLPF&S is acting as an underwriter and/or selling agent for this offering and will receive underwriting compensation from the issuer of the securities.

### Supplement to the Plan of Distribution

MLPF&S and First Republic Securities Company, LLC, each a broker-dealer subsidiary of ML&Co., are members of the Financial Industry Regulatory Authority, Inc. (formerly the National Association of Securities Dealers, Inc. (the "NASD")) and will participate in the distribution of the Notes. Accordingly, offerings of the Notes will conform to the requirements of NASD Rule 2720.

MLPF&S and First Republic Securities Company, LLC may use this Note Prospectus for offers and sales in secondary market transactions and market-making transactions in the Notes but are not obligated to engage in such secondary market transactions and/or market-making transactions. MLPF&S and First Republic Securities Company, LLC may act as principal or agent in these transactions, and any such sales will be made at prices related to prevailing market prices at the time of the sale.

TS-6



STRUCTURED INVESTMENTS PRINCIPAL PROTECTION ENHANCED INCOME MARKET PARTICIPATION ENHANCED PARTICIPATION

# The Index

#### The Select Sectors Index

The Index is one of the Select Sector Indices. The Select Sector Indices are sub-indices of the S&P 500 Index. Each stock in the S&P 500 Index is allocated to only one Select Sector Index, and the combined companies of the nine Select Sector Indexes represent all of the companies in the S&P 500 Index. The industry indexes are sub-categories within each Select Sector Index and represent a specific industry segment of the overall Select Sector Index. The nine Select Sector Index, and the combined indicated in parentheses, are: Consumer Discretionary (8.6%); Consumer Staples (11.1%); Energy (13.3%); Financials (16.8%); Health Care (11.7%); Industrials (12.2%); Technology (19.1%); Materials (3.6%); and Utilities (3.6%).

The Select Sector Indices are calculated and disseminated by AMEX and are owned by Standard & Poor's. MLPF&S, acting as the Index Compilation Agent, determines the composition of the Select Sector Indices after consultation with S&P.

Each Select Sector Index was developed and is maintained in accordance with the following criteria:

· Each of the component stocks in a Select Sector Index (the "Component Stocks") is a constituent company of the S&P 500 Index.

2009

- The nine Select Sector Indexes together will include all of the companies represented in the S&P 500 Index and each of the stocks in the S&P 500 Index will be allocated to one and only one of the Select Sector Indices.
- The Index Compilation Agent, assigns each constituent stock of the S&P 500 Index to a Select Sector Index. The Index Compilation Agent, after consultation with S&P, assigns a company's stock to a particular Select Sector Index on the basis of such company's sales and earnings composition and the sensitivity of the company's stock price and business results to the common factors that affect other companies in each Select Sector Index.
- Each Select Sector Index is calculated by the AMEX Index Services Group ("ISG") using a modified "market capitalization" methodology. This design ensures that each of the component
  stocks within a Select Sector Index is represented in a proportion consistent with its percentage with respect to the total market capitalization of such Select Sector Index. Under certain
  conditions, however, the number of shares of a component stock within the Select Sector Index may be adjusted to conform to Internal Revenue Code requirements.

Each Select Sector Index is calculated using the same methodology utilized by S&P in calculating the S&P 500 Index, using a base–weighted aggregate methodology. The daily calculation of each Select Sector Index is computed by dividing the total market value of the companies in the Select Sector Index by a number called the index divisor.

The Index Compilation Agent at any time may determine that a Component Stock which has been assigned to one Select Sector Index has undergone such a transformation in the composition of its business that it should be removed from that Select Sector Index and assigned to a different Select Sector Index. In the event that the Index Compilation Agent notifies ISG that a Component Stock's Select Sector Index assignment should be changed, the AMEX will disseminate notice of the change following its standard procedure for announcing index changes and will implement the change in the affected Select Sector Indexs on a date no less than one week after the initial dissemination of information on the sector change to the maximum extent practicable. It is not anticipated that Component Stocks will change sectors frequently.

Component Stocks removed from and added to the S&P 500 Index will be deleted from and added to the appropriate Select Sector Index on the same schedule used by S&P for additions and deletions from the S&P 500 Index insofar as practicable.

#### **Technology Select Sector Index**

The Technology Select Sector Index (IXT) is a modified market capitalization-based index intended to track the movements of companies that are components of the S&P 500 Index and are involved in the development or production of technology products. Technology products include products developed by defense manufacturers, telecommunications equipment, microcomputer components, integrated computer circuits and process monitoring systems. The Index, which serves as the benchmark for the Technology Select Sector SPDR Fund (XLK), was established with a value of 250.00 on June 30, 1998. Each stock in the S&P 500 Index is allocated to only one Select Sector Index, and the combined companies of the nine Select Sector Indexes represent all of the companies in the S&P 500.

Of the companies included in the S&P 500 Index, 80 are included in the Index. These companies and their respective weights as of May 20, 2008 are as follows:

Company Holdings	Symbol	Weights
AT&T Inc.	Т	9.83%
Microsoft Corporation	MSFT	9.52%
Apple, Inc.	AAPL	6.76%
Cisco Systems, Inc.	CSCO	6.38%
International Business Machines Corp.	IBM	5.77%
Intel Corporation	INTC	5.77%
Google Inc.	GOOG	5.55%
Hewlett-Packard Company	HPQ	4.31%
Verizon Communications Inc.	VZ	4.27%
Oracle Corporation	ORCL	3.65%
QUALCOMM Inc.	QCOM	3.11%
Corning Incorporated	GLW	1.81%
Texas Instruments Incorporated	TXN	1.79%

TS-7

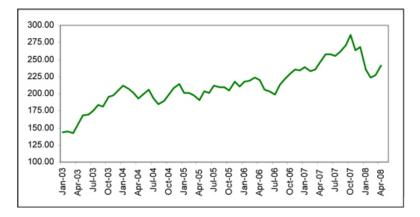
, 2009


Dell Inc.	DELL	1.76%
Yahoo! Inc.	YHOO	1.55%
Emc Corporation	EMC	1.53%
eBay Inc.	EBAY	1.44%
Sprint Nextel Corporation	S	1.11%
Applied Materials, Inc.	ÂMAT	1.10%
Automatic Data Processing, Inc.	ADP	0.97%
	ADBE	0.94%
Adobe Systems Incorporated		
Motorola, Inc.	MOT	0.93%
Tyco Electronics Ltd.	TEL	0.80%
American Tower Corporation	AMT	0.78%
Western Union Company	WU	0.76%
Symantec Corporation	SYMC	0.76%
MEMC Electronic Materials, Inc.	WFR	0.67%
Electronic Arts Inc.	ERTS	0.67%
Juniper Networks, Inc.	JNPR	0.63%
Agilent Technologies Inc.	A	0.56%
Xerox Corporation	XRX	0.56%
Nvidia Corporation	NVDA	0.55%
Electronic Data Systems Corporation	EDS	0.54%
Broadcom Corporation	BRCM	0.54%
Paychex, Inc.	PAYX	0.51%
Analog Devices, Inc.	ADI	0.45%
Sun Microsystems, Inc.	JAVA	0.45%
CA, Inc.	CA	0.42%
NetApp Inc.	NTAP	0.40%
Autodesk, Inc.	ADSK	0.40%
Intuit Inc.	INTU	0.39%
Cognizant Technolgy Solutions Corporation	CTSH	0.39%
VeriSign, Inc.	VRSN	0.38%
Fiserv Inc.	FISV	0.38%
Linear Technology Corporation	LLTC	0.37%
Xilinx, Inc.	XLNX	0.35%
Computer Sciences Corporation	CSC	0.34%
KLA-Tencor Corporation	KLAC	0.34%
BMC Software, Inc.	BMC	0.33%
Microchip Technology Incorporated	MCHP	0.32%
Altera Corporation	ALTR	0.32%
Embarg Corporation	EQ	0.31%
Qwest Communications International Inc.	Q	0.31%
Akamai Technologies, Inc.	ÄKAM	0.31%
	FIS	
Fidelity National Information Services, Inc.		0.30%
SanDisk Corporation	SNDK	0.30%
Citrix Systems, Inc.	CTXS	0.30%
Micron Technology, Inc.	MU	0.29%
Wine Divis Oferen Las	VA/IN IN I	0.070/
Winn-Dixie Stores, Inc.	WINN	0.27%
Affiliated Computer Services, Inc.	ACS	0.25%
LSI Corporation	LSI	0.22%
National Semiconductor Corporation	NSM	0.22%
Teradata Corporation	TDC	0.22%
Advanced Micro Devices, Inc.	AMD	0.20%
Total System Services, Inc.	TSS	0.20%
Molex Incorporated	MOLX	0.20%
CenturyTel, Inc.	CTL	0.18%
Citizens Communications Company	CZN	0.18%
	02N	0.1070

TS-8

Accelerated Return Notes <sup>SM</sup> Linked to the Technology Select Sector Index Due August	, 2009 PRINCIPAL PROTECTION DWAAKED INCOME MAAKED PARTICIPATION DWAAKED PARTICIPATION	
Lexmark International, Inc.	LXK	0.17%
Ciena Corporation	CIEN	0.14%
Teradyne, Inc.	TER	0.13%
JDS Uniphase Corporation	JDSU	0.13%
Compuware Corporation	CPWR	0.13%
Jabil Circuit, Inc.	JBL	0.12%
QLogic Corporation	QLGC	0.12%
Novell, Inc.	NOVL	0.12%
Tellabs, Inc.	TLAB	0.12%
Novellus Systems, Inc.	NVLS	0.12%
Convergys Corporation	CVG	0.11%
Unisys Corporation	UIS	0.09%

The following graph sets forth the monthly historical performance of the Index in the period from January 2003 through April 2008. This historical data on the Index is not necessarily indicative of the future performance of the Index or what the value of the Notes may be. Any historical upward or downward trend in the level of the Index during any period set forth below is not an indication that the Index is more or less likely to increase or decrease at any time over the term of the Notes. On May 16, 2008, the closing level of the Index was 254.66.





Accelerated Return Notes®

STRUCTURED INVESTMENTS

TS-9





# Certain U.S. Federal Income Taxation Considerations

Set forth below is a summary of certain U.S. federal income tax considerations relating to an investment in the Notes. The following summary is not complete and is qualified in its entirety by the discussion under the section entitled "United States Federal Income Taxation" in the accompanying product supplement ARN-4 and MTN prospectus supplement, which you should carefully review prior to investing in the Notes.

General. There are no statutory provisions, regulations, published rulings or judicial decisions addressing or involving the characterization and treatment, for United States federal income tax purposes, of the Notes or securities with terms substantially the same as the Notes. Accordingly, the proper United States federal income tax characterization and treatment of the Notes is uncertain. Pursuant to the terms of the Notes, ML&Co. and every holder of a Note agree (in the absence of an administrative determination, judicial ruling or other authoritative guidance to the contrary) to characterize and treat a Note for all tax purposes as a pre-paid cash-settled forward contract linked to the level of the Index. Due to the absence of authorities that directly address instruments that are similar to the Notes, significant aspects of the United States federal income tax consequences of an investment in the Notes are not certain, and no assurance can be given that the Internal Revenue Service (the "IRS") or the courts will agree with the characterization and tax treatment described above. Accordingly, prospective purchasers are urged to consult their own tax advisors regarding the United States federal income tax consequences of an investment in the Notes (including alternative characterizations and tax treatments of the Notes) and with respect to any tax consequences arising under the laws of any state, local or foreign taxing jurisdiction.

Payment on the Maturity Date. Assuming that the Notes are properly characterized and treated as pre-paid cash-settled forward contracts linked to the level of the Index, upon the receipt of cash on the maturity date of the Notes, a U.S. Holder (as defined in the accompanying product supplement ARN-4) will recognize gain or loss. The amount of such gain or loss will be the extent to which the amount of the cash received differs from the U.S. Holder's tax basis in the Note. A U.S. Holder's tax basis in a Note generally will equal the amount paid by the U.S. Holder to purchase the Note. It is uncertain whether any such gain or loss would be treated as ordinary income or loss or capital gain or loss. Absent a future clarification in current law (by an administrative determination, judicial ruling or otherwise), where required, ML&Co. intends to report any such gain or loss to the IRS in a manner consistent with the treatment of such gain or loss. If such gain or loss is treated as capital gain or loss, then any such gain or loss will be short-term or long-term capital gain or loss, depending upon the U.S. Holder's holding period for the Note as of the maturity date.

Sale or Exchange of the Notes. Assuming that the Notes are properly characterized and treated as pre-paid cash-settled forward contracts linked to the level of the Index, upon a sale or exchange of a Note prior to the maturity date of the Notes, a U.S. Holder will generally recognize capital gain or loss in an amount equal to the difference between the amount realized on such sale or exchange and such U.S. Holder's tax basis in the Note so sold or exchanged. Any such capital gain or loss will be short-term or long-term capital gain or loss, depending upon the U.S. Holder's holding period for the Note as of the date of such sale or exchange.

Possible Future Tax Law Changes. On December 7, 2007, the IRS released a notice that could possibly affect the taxation of holders of the Notes. According to the notice, the IRS and the U.S. Department of the Treasury (the "Treasury Department") are actively considering, among other things, whether the holder of an instrument having terms similar to the Notes should be required to accrue either ordinary income or capital gain on a current basis, and they are seeking comments on the subject. It is not possible to determine what guidance they will ultimately issue, if any. It is possible, however, that under such guidance, holders of instruments having terms similar to the Notes will ultimately be required to accrue either ordinary forms considering other relevant issues, including whether additional gain or loss from such instruments should be treated as ordinary or capital, whether foreign holders of such instruments should be treated as indebtedness, whether the tax treatment of such instruments should vary depending upon whether or not such instruments are traded on a securities exchange, whether such instruments should be treated as indebtedness, whether the tax treatment of such instruments should vary depending upon the nature of the underlying asset, and whether the special "constructive ownership rules" contained in Section 1260 of the Internal Revenue Code of 1986, as amended might be applied to such instruments. Holders are urged to consult their tax advisors concerning the significance, and the potential impact, if any, of the above considerations to their investment in the Notes. ML&Co. intends to continue to treat the Notes for U.S. federal income tax purposes in accordance with the treatment described herein unless and until such time as the Treasury Department and IRS determine that some other treatment is more appropriate.

Prospective purchasers of the Notes should consult their own tax advisors concerning the tax consequences, in light of their particular circumstances, under the laws of the United States and any other taxing jurisdiction, of the purchase, ownership and disposition of the Notes. See the discussion under the section entitled "United States Federal Income Taxation" in the accompanying product supplement ARN-4.

**TS-10** 





### Experts

The consolidated financial statements incorporated by reference in this term sheet from Merrill Lynch & Co., Inc.'s Annual Report on Form 10-K for the year ended December 28, 2007 and the effectiveness of Merrill Lynch & Co., Inc. and subsidiaries' internal control over financial reporting have been audited by Deloitte & Touche LLP, an independent registered public accounting firm, as stated in their reports, incorporated herein by reference (which reports (1) expressed an unqualified opinion on the consolidated financial statements and included an explanatory paragraph regarding the changes in accounting methods in 2007 relating to the adoption of Statement of Financial Accounting Standards No. 157, "*Fair Value Measurement,*" Statement of Financial Labilities—Including an amendment of FASB Statement No. 115," and FASB Interpretation No. 48, "Accounting for Uncertainty in Income Taxes, an Interpretation of FASB Statement No. 109," and in 2006 for share-based payments to conform to Statement of C) expressed an unqualified opinion on the estatement discussed in Note 20 to the consolidated financial statements and (2) expressed an unqualified opinion on the effectiveness of internal control over financial reporting). Such consolidated financial statements have been so incorporated in reports of such firm given upon their authority as experts in accounting and auditing.

2009

With respect to the unaudited condensed consolidated interim financial information as of March 28, 2008 and for the three-month periods ended March 28, 2008 and March 30, 2007, which is incorporated herein by reference, Deloitte & Touche LLP, an independent registered public accounting firm, have applied limited procedures in accordance with the standards of the Public Company Accounting Oversight Board (United States) for a review of such information. However, as stated in their report included in Merrill Lynch & Co., Inc.'s Quarterly Report on Form 10-Q for the quarter ended March 28, 2008 and incorporated by reference herein (which report included an explanatory paragraph relating to the restatement discussed in Note 16 to the condensed consolidated interim financial statements), they did not audit and they do not express an opinion on that interim financial information. Accordingly, the degree of reliance on their reports on such information should be restricted in light of the limited nature of the review procedures applied. Deloitte & Touche LLP are not subject to the liability provisions of Section 11 of the Securities Act of 1933 for their reports on the unaudited interim financial information because those reports are not "reports" or a "part" of the Registration Statement prepared or certified by an accountant within the meaning of Sections 7 and 11 of the Act.

TS-11



Linked to the Technology Select Sector Index Due August , 2009



### Additional Note Terms

You should read this term sheet, together with the documents listed below (collectively, the "Note Prospectus"), which together contain the terms of the Notes and supersede all prior or contemporaneous oral statements as well as any other written materials. You should carefully consider, among other things, the matters set forth under "Risk Factors" in the sections indicated on the cover of this term sheet. The Notes involve risks not associated with conventional debt securities. We urge you to consult your investment, legal, tax, accounting and other advisers before you invest in the Notes.

You may access the following documents on the SEC Website at www.sec.gov as follows (or if such address has changed, by reviewing our filings for the relevant date on the SEC Website):

- Product supplement ARN-4 dated November 27, 2007: <u>http://www.sec.gov/Archives/edgar/data/65100/000119312507253700/d424b2.htm</u>
- Index supplement I-1 dated June 6, 2007: http://www.sec.gov/Archives/edgar/data/65100/000119312507130785/d424b2.htm
- MTN prospectus supplement dated March 31, 2006: http://www.sec.gov/Archives/edgar/data/65100/000119312506070946/d424b5.htm
- General prospectus supplement dated March 31, 2006: <u>http://www.sec.gov/Archives/edgar/data/65100/000119312506070973/d424b5.htm</u>
- Prospectus dated March 31, 2006: <u>http://www.sec.gov/Archives/edgar/data/65100/000119312506070817/ds3asr.htm</u>

Our Central Index Key, or CIK, on the SEC Website is 65100. References in this term sheet to "ML&Co.", "we", "us" and "our" are to Merrill Lynch & Co., Inc., and references to "MLPF&S" are to Merrill Lynch, Pierce, Fenner & Smith Incorporated.

ML&Co. has filed a registration statement (including a prospectus) with the Securities and Exchange Commission (the "SEC") for the offering to which this term sheet relates. Before you invest, you should read the prospectus in that registration statement, and the other documents relating to this offering that ML&Co. has filed with the SEC for more complete information about ML&Co. and this offering. You may get these documents without cost by visiting EDGAR on the SEC Website at <a href="http://www.sec.gov">www.sec.gov</a>. Alternatively, ML&Co., any agent or any dealer participating in this offering, will arrange to send you the Note Prospectus if you so request by calling toll-free 1-866-500-5408.

### Structured Investments Classification

ML&Co. classifies certain of its structured investments (the "Structured Investments"), including the Notes, into four categories, each with different investment characteristics. The description below is intended to briefly describe the four categories of Structured Investments offered: Principal Protection, Enhanced Income, Market Participation, and Enhanced Participation. A Structured Investment may, however, combine characteristics that are relevant to one or more of the other categories. As such, a category should not be relied upon as a description of any particular Structured Investment.

Principal Protection: Principal Protected Structured Investments offer full or partial principal protection at maturity, while offering market exposure and the opportunity for a better return than may be available from comparable fixed income securities. Principal protection may not be achieved if the investment is sold prior to maturity.

Enhanced Income: Structured Investments offering enhanced income may offer an enhanced income stream through interim fixed or variable coupon payments. However, in exchange for receiving current income, investors may forfeit upside potential on the underlying asset. These investments generally do not include the principal protection feature.

Market Participation: Market Participation Structured Investments can offer investors exposure to specific market sectors, asset classes and/or strategies that may not be readily available through traditional investment alternatives. Returns obtained from these investments are tied to the performance of the underlying asset. As such, subject to certain fees, the returns will generally reflect any increases or decreases in the value of such assets. These investments are not structured to include the principal protection feature.

Enhanced Participation: Enhanced Participation Structured Investments may offer investors the potential to receive better than market returns on the performance of the underlying asset. Some structures may offer leverage in exchange for a capped or limited upside potential and also in exchange for downside risk. These investments are not structured to include the principal protection feature.

The classification of Structured Investments is meant solely for informational purposes and is not intended to fully describe any particular Structured Investment nor guarantee any particular performance.